ANNUAL FINANCIAL REPORT ST. TAMMANY DRAINAGE DISTRICT NO.2 SLIDELL, LOUISIANA AS OF AND FOR THE YEAR ENDED DECEMBER 31, 2021 (SEE ACCOUNTANTS' COMPILATION REPORT)



TABLE OF CONTENTS

	EXHIBIT	PAGE
FINANCIAL SECTION		
ACCOUNTANTS' COMPILATION REPORT	•	1
REQUIRED SUPPLEMENTARY INFORMATION:		
Management's Discussion and Analysis (Unaudited)	•	2 - 5
BASIC FINANCIAL STATEMENTS:		
GOVERNMENTAL-WIDE FINANCIAL STATEMENTS (GWFS)		
Statement of Net Position	A	6
Statement of Activities	В	7
FUND FINANCIAL STATEMENTS (FFS)		
Governmental Funds:		
Balance Sheet	C	8
Reconciliation of the Governmental Fund Balance Sheet to the Statement of Net Position	D	9
Statement of Revenues, Expenditures, and Changes in Fund Balance	Е	10
Reconciliation of the Statement of Revenues, Expenditures, and Change in Fund Balances of the Governmental Fund to the Statement of Activities	F	11
NOTES TO FINANCIAL STATEMENTS		12 – 18
REQUIRED SUPPLEMENTARY INFORMATION OTHER THAN		
MANAGEMENT'S DISCUSSION AND ANALYSIS:	SCHEDULE	PAGE
Schedule of Revenues, Expenditures, and Change in Fund Balance – Budget to Actual – General Fund	1	19
OTHER SUPPLEMENTARY INFORMATION:		
Schedule of Compensation, Benefits, and Other Payments to Agency Head	2	20
OTHER INFORMATION		PAGE
Schedule of Findings		21



To the Board of Commissioners St. Tammany Parish Drainage District No. 2 Slidell, Louisiana

Management is responsible for the accompanying financial statements of the governmental activities of St. Tammany Parish Drainage District No. 2 (the District), as of and for the year ended December 31, 2021, and related notes to the financial statements, which collectively comprise the District's basic financial statements as listed in the table of contents, in accordance with accounting principles generally accepted in the United States of America. We have performed a compilation engagement in accordance with Statements on Standards for Accounting and Review Services promulgated by the Accounting and Review Services Committee of the AICPA. We did not audit or review the financial statements nor were we required to perform any procedures to verify the accuracy or completeness of the information provided by management. Accordingly, we do not express an opinion, a conclusion, nor provide any assurance on these financial statements.

Accounting principles generally accepted in the United States of America require that management's discussion and analysis on pages 2 through 5 and the budgetary comparison schedule on page 19 be presented to supplement the basic financial statements. Such information is presented for purposes of additional analysis and, although not a required part of the basic financial statements, is required by the Governmental Accounting Standards Board who considers it to be an essential part of financial reporting and for placing the basic financial statements in an appropriate operational, economic, or historical context. Such information is the responsibility of management. The required supplementary information was subject to our compilation engagement. We have not audited or reviewed the required supplementary information and do not express an opinion, a conclusion, nor provide any assurance on such information.

The schedule of compensation, benefits, and other payments to agency head on page 20 is presented for purposes of additional analysis as required by Act 706 of the 2014 Louisiana Legislative Session and is not a required part of the basic financial statements. Such information is the responsibility of management. This supplementary information was subject to our compilation engagement. We have not audited or reviewed the supplementary information and do not express an opinion, a conclusion, nor provide any assurance on such information.

March 2, 2022 Mandeville, Louisiana

> Guikson Keentel, LEP Certified Public Accountants



MANAGEMENT'S DISCUSSION AND ANALYSIS (UNAUDITED) <u>DECEMBER 31, 2021</u>

As financial management of St. Tammany Parish Drainage District No. 2 (the District), we offer readers of these financial statements this narrative overview and analysis of the financial activities of the District for the fiscal year ending December 31, 2021. This discussion and analysis is designed to assist the reader on focusing on the significant financial issues and activities and to identify any significant changes in financial position. We encourage readers to consider the information presented here in conjunction with the audited financial statements, which follow this section.

FINANCIAL HIGHLIGHTS

The assets of the District exceeded its liabilities by \$233,210 at December 31, 2021. The net position increased by \$126,455 from the previous year.

The District's total revenues increased to \$148,627 from \$66,884, primarily due to revenues from St. Tammany Parish in accordance with the Cooperative Endeavor Agreement ceased in 2019. Expenditures for the relevant period decreased to \$22,172 from \$25,925, due to the completion of pump repairs and the end of rental payments on a temporary pump.

OVERVIEW OF THE FINANCIAL STATEMENTS

The Management's Discussion and Analysis introduces the District's basic financial statements. The basic financial statements include: (1) government-wide financial statements, (2) fund financial statements, and (3) notes to the basic financial statements. The District also includes in this report required additional supplemental information.

GOVERNMENT-WIDE FINANCIAL STATEMENTS

The District's annual report includes two government-wide financial statements. These statements provide both long-term and short-term information about the District's overall financial status. Financial reporting at this level uses a perspective similar to that found in the private sector with its basis in accrual accounting and elimination or reclassification of activities between funds.

The first of these government-wide statements is the Statement of Net Position. This is the government-wide statement of position presenting information that includes all of the District's assets and liabilities, with the difference reported as net position. Over time, increases and decreases in net position may serve as a useful indicator of whether the financial position of the District as a whole is improving or deteriorating.

The second government-wide statement is the Statement of Activities, which reports how the District's net position changed during the current fiscal year. All current year revenues and expenses are included regardless of when cash is received or paid.

The government-wide financial statements are presented on pages 6 & 7 of this report.

MANAGEMENT'S DISCUSSION AND ANALYSIS (UNAUDITED)

<u>DECEMBER 31, 2021</u>

FUND FINANCIAL STATEMENTS

A fund is an accountability unit used to maintain control over resources segregated for specific activities or objectives. The District uses funds to ensure and demonstrate compliance with finance-related laws and regulations. Within the basic financial statements, fund financial statements focus on the District's most significant funds rather than the District as a whole.

Governmental funds are reported in the fund financial statements and encompass the same function reported as governmental activities in the government-wide financial statements. However, the focus is very different with fund statements providing a distinctive view of the District's governmental funds, including object classifications. These statements report short-term fiscal accountability focusing on the use of spendable resources and balances of spendable resources available at the end of the year. They are useful in evaluating annual financing requirements of governmental programs and the commitment of spendable resources for the near-term.

Since the government-wide focus includes the long-term view, comparisons between these two perspectives may provide insight into the long-term impact of short-term financing decisions. Both the governmental fund balance sheet and the governmental fund operating statement provide a reconciliation to assist in understanding the differences between these two perspectives.

The basic governmental fund financial statements are presented on pages 8 - 11 of this report.

NOTES TO THE BASIC FINANCIAL STATEMENTS

The accompanying notes to the financial statements provide information essential to a full understanding of the government-wide and fund financial statements. The notes to the financial statements begin on page 12 of this report.

OTHER INFORMATION

In addition to the basic financial statements and accompanying notes, this report also presents certain required supplementary information concerning the District's budgetary comparison schedules for the general fund. Required supplemental information can be found on page 19 of this report.

FINANCIAL ANALYSIS

Net position may serve, over time, as a useful indicator of a government's financial position. In the case of the District, assets exceeded liabilities by \$233,210. The following table provides a summary of the District's net position:

MANAGEMENT'S DISCUSSION AND ANALYSIS (UNAUDITED) <u>DECEMBER 31, 2021</u>

SUMMARY OF NET POSITION AS OF DECEMBER 31, 2021 AND 2020

	2021			2020	
Current and other assets	\$	233,393	\$	115,116	
Total assets		233,393		115,116	
Current liabilities		183		8,361	
Total liabilities		183		8,361	
Net position: Net investment in capital assets Unrestricted		16,552 216,658		20,847 85,908	
Total net position	\$	233,210	\$	106,755	

The District's cash balance increased as of December 31, 2021 mainly due to the decrease in expenditures in the current year. Net position increased by \$126,455 as of December 31, 2021 due to the increase in other revenue and decrease in expenditures in the current year.

CHANGE IN NET POSITION FOR THE YEARS ENDED DECEMBER 31, 2021 AND 2020

	2021	2020
Revenues: Acreage fees Other	\$ 85,597 63,030	\$ 66,884
Total revenues	148,627	66,884
Expenses: General governmental	22,172	25,925
Total expenses	22,172	25,925
Increase (decrease) in net position	<u>\$ 126,455</u>	\$ 40,959
Ending net position	\$ 233,210	\$ 106,755

Acreage fees increased by \$18,713 in 2021 as compared to 2020. Expenses for the District decreased by \$3,753 in 2021 as compared to 2020.

MANAGEMENT'S DISCUSSION AND ANALYSIS (UNAUDITED)

<u>DECEMBER 31, 2021</u>

BUDGETARY HIGHLIGHTS

During the year ended December 31, 2021, revenues were greater than the amounts included in the budget, resulting in a favorable variance of \$19,790. During the year ended December 31, 2021, expenditures were less than the amounts included in the budget, resulting in a favorable variance of \$1,096.

ECONOMIC FACTORS AND A LOOK AT NEXT YEAR

The District expects to continue to be funded through acreage fees. The District is to serve the citizens through collaboration and transparency and is committed to fiscal responsibility and maintaining the trust from the citizens with their tax dollars.

REQUESTS FOR INFORMATION

This financial report is designed to provide a general overview of the District's finances for all those with an interest in its finances. Questions concerning any of the information provided in this report or request for additional financial information should be addressed to Mr. Allen Champagne, St. Tammany Parish Drainage District No. 2, P.O. Box 2165, Slidell, LA 70459.



SLIDELL, LOUISIANA STATEMENT OF NET POSITION AS OF DECEMBER 31, 2021

	Governmental Activities
ASSETS: Cash and cash equivalents Receivables, net	\$ 68,125 45,686
Capital assets, net of accumulated depreciation Total assets	233,393
LIABILITIES: Accounts payable Total liabilities	\$ 183 183
NET POSITION: Net investment in capital assets Unrestricted	16,552 216,658
Total net position	\$ 233,210

SLIDELL, LOUISIANA STATEMENT OF ACTIVITIES FOR THE YEAR ENDED DECEMBER 31, 2021

Functions/Programs		xpenses	Program Revenues Charges for Services	Net (Expense) Revenues and Change in Net Position		
Governmental activities: General government	<u>\$</u>	22,172	\$ -	\$	(22,172)	
			General revenues:			
			Acreage fees Other		85,597 63,030	
			Total general revenues		148,627	
			Change in net position		126,455	
			Net position - beginning		106,755	
			Net position - ending	\$	233,210	

SLIDELL, LOUISIANA BALANCE SHEET - GOVERNMENTAL FUND AS OF DECEMBER 31, 2021

	General Fund		
ASSETS: Cash and cash equivalents Receivables, net	\$	68,125 45,686	
Total assets	\$	113,811	
LIABILITIES: Accounts payable	<u>\$</u>	183	
Total liabilities		183	
FUND BALANCE: Unassigned		113,628	
Total fund balance		113,628	
Total liabilities, deferred inflows of resources and fund balance	\$	113,811	

SLIDELL, LOUISIANA RECONCILIATION OF THE GOVERNMENTAL FUND BALANCE SHEET TO THE STATEMENT OF NET POSITION AS OF DECEMBER 31, 2021

Fund balance - governmental fund	\$ 113,628
Amounts reported for governmental activities in the Statement of Net Position are different because:	
Capital assets used in governmental activities are not financial resources and, therefore, are not reported in the governmental fund.	 119,582
Net position of governmental activities	\$ 233,210

SLIDELL, LOUISIANA

STATEMENT OF REVENUES, EXPENDITURES, AND CHANGES IN FUND BALANCE - GOVERNMENTAL FUND

FOR THE YEAR ENDED DECEMBER 31, 2021

	General Fund		
REVENUES:			
Acreage fees	\$ 85,597		
Other	63,030		
Total revenues	148,627		
EXPENDITURES:			
General Government:			
Maintenance and repairs	1,450		
Utilities	14,103		
General and administrative	267		
Accounting and legal fees	2,000		
Tax roll fee	57		
Capital outlay	103,030		
Total expenditures	120,907		
Excess of revenues over expenditures	27,720		
FUND BALANCE, BEGINNING	85,908		
FUND BALANCE, ENDING	\$ 113,628		

SLIDELL, LOUISIANA

RECONCILIATION OF THE STATEMENT OF REVENUES, EXPENDITURES AND CHANGES IN FUND BALANCE OF THE GOVERNMENTAL FUND TO THE STATEMENT OF ACTIVITIES FOR THE YEAR ENDED DECEMBER 31, 2021

Net change in fund balance - government fund	\$ 27,720
Amounts reported for governmental activities in the Statement of Activities are different because:	
Government funds report capital outlays as expenditures. However, in the Statement of Activities the cost of those assets is allocated over their estimated lives and reported as depreciation expense. This is the amount by which capital asset additions exceeds depreciation expense in the	
current period.	 98,735
Change in net position of governmental activities	\$ 126,455

NOTES TO FINANCIAL STATEMENTS DECEMBER 31, 2021

(See Accountants' Compilation Report)

(1) <u>NATURE OF ACTIVITIES AND SUMMARY OF SIGNIFICANT ACCOUNTING POLICIES</u>

Nature of Activities

In accordance with R.S. 1674.15, St. Tammany Parish Drainage District No. 2 (the District) was created and given authority to accept and approve any and all drainage facilities constructed at the expense of landowners within the assessment area and donation thereof. According to R.S. 1608, the St. Tammany Parish Government is to appoint five commissioners, who shall constitute the governing authority of the District. The commissioners oversee the operations and maintenance of levees and drainage in the District as well as upkeep and maintenance of the drainage facilities. In order to accomplish the operations of the District, the commissioners may impose an annual acreage tax. The commissioners are not compensated and the District does not have any employees. The District serves the area east of Interstate 10 in St. Tammany Parish.

GASB Statement No. 14, *The Financial Reporting Entity*, established criteria for determining the governmental reporting entity and component units that should be included within the reporting entity. Under provisions of this statement, the District is considered a component unit of the St. Tammany Parish Council. As a component unit, the accompanying financial statements are included within the reporting of the primary government, either blended into those financial statements or separately reported as discrete component units.

Basis of Presentation

The accompanying general-purpose financial statements of the District have been prepared in conformity with generally accepted accounting principles (GAAP) as applied to governmental units. The Governmental Accounting Standards Board (GASB) is the accepted standard-setting body for establishing governmental and financial reporting principles. The more significant government accounting principles are described below.

The accompanying basic financial statements have been prepared in conformity with GASB Statement No. 34, *Basic Financial Statements-and Management's Discussion and Analysis-for State and Local Governments*, issued in June 1999, as amended by GASB Statement No. 63, *Financial Reporting of Deferred Outflows of Resources, Deferred Inflows of Resources, and Net Position*.

Basic Financial Statements – Government-Wide Statements

The District's basic financial statements include both government-wide (reporting the District as a whole) and fund financial statements (reporting the District's major funds). Both the government-wide and fund financial statements categorize primary activities as either governmental or business type. There were no activities of the District categorized as a business-type activity.

NOTES TO FINANCIAL STATEMENTS (CONTINUED)
DECEMBER 31, 2021

(See Accountants' Compilation Report)

(1) NATURE OF ACTIVITIES AND SUMMARY OF SIGNIFICANT ACCOUNTING POLICIES (CONTINUED)

Basic Financial Statements – Government-Wide Statements (continued)

The government-wide Statement of Activities reports both the gross and the net cost of the District's function. The Statement of Activities reduces gross expenses by related program revenues and charges for services. Program revenues must be directly associated with the function.

The District does not allocate indirect costs.

The government-wide focus is more on the sustainability of the District as an entity and the change in the District's net position resulting from the current year's activities.

Measurement Focus, Basis of Accounting and Financial Statement Presentation

The government-wide financial statements are reported using the economic resources measurement focus and the accrual basis of accounting. Revenues are recorded when earned and expenses are recorded when a liability is incurred, regardless of the timing of related cash flows. Acreage fees are recognized as revenues in the year for which they are levied.

Governmental fund financial statements are reported using the current financial resources measurement focus and the modified accrual basis of accounting. Revenues are recognized as soon as they are both measurable and available. Revenues are considered to be available when they are collectible with the current period or soon enough to pay liabilities of the current period. For this purpose, the government considers revenue to be available if they are collected within 60 days of the end of the current fiscal period. Expenditures generally are recorded when a liability is incurred, as under accrual accounting.

The District reports the General Fund only. The General Fund is the entity's primary operating fund. It accounts for all financial resources of the entity except those required to be accounted for in another fund.

Cash and Cash Equivalents

Cash includes amounts in demand deposits, interest-bearing demand deposits, and money market accounts. Cash equivalents include amounts in time deposits and those investments with original maturities of 90 days or less.

NOTES TO FINANCIAL STATEMENTS (CONTINUED)
DECEMBER 31, 2021

(See Accountants' Compilation Report)

(1) NATURE OF ACTIVITIES AND SUMMARY OF SIGNIFICANT ACCOUNTING POLICIES (CONTINUED)

Receivables

All acreage fee receivables are shown net of a 5% allowance for uncollectibles. The allowance is based on prior years' experience.

Property taxes, including the acreage fee are levied on a calendar year basis, become due on December 31st and are considered delinquent on January 1st. The District authorized and levied a \$295.50 per acre fee for operations and maintenance for the year ended December 31, 2021.

The following are the principal taxpayers and related property tax revenue for the District:

	Assessed Valuation	% of Total Assessed Value
ENP Harborside, LLC	\$ 1,816,000	55.14%
Norfolk Point, LLC	1,063,000	32.28%

Capital Assets

Capital assets, which include property and equipment, are reported in the government wide statements. Capital assets are recorded at historical cost or estimated cost if historical cost is not available. Donated assets are recorded as capital assets at their estimated fair market value at the date of donation. The District maintains a threshold of \$2,500 or more for capitalizing capital assets.

The costs of normal maintenance and repairs that do not add to the value of the asset or materially extend asset lives are not capitalized.

All capital assets, other than land, are depreciated using the straight-line method over the following useful lives:

Buildings	40 Years
Building improvements	20 Years
Pumping equipment	5-15 Years

NOTES TO FINANCIAL STATEMENTS (CONTINUED)
DECEMBER 31, 2021

(See Accountants' Compilation Report)

(1) NATURE OF ACTIVITIES AND SUMMARY OF SIGNIFICANT ACCOUNTING POLICIES (CONTINUED)

Equity Classifications

In the government-wide financial statements, equity is classified as net position and displayed in three components:

- a. <u>Invested in capital, net of related debt</u> consists of capital assets including restricted capital assets, net of accumulated depreciation and reduced by the outstanding balances of any debt that is attributable to the acquisition, construction, or improvement of those assets.
- b. <u>Restricted net position</u> consists of assets that are restricted by the District's creditors, by the state enabling legislation, by grantors, and by other contributors.
- c. <u>Unrestricted net position</u> consists of the net amount of the assets, deferred outflows of resources, liabilities, and deferred inflows of resources that do not meet the definition of "restricted" or "invested in capital assets, net of related debt.

Governmental fund equity is classified as fund balance. In the governmental fund financial statements, fund balances are classified as follows:

- a. Nonspendable amounts that cannot be spent either because they are in a nonspendable form or because they are legally or contractually required to be maintained intact.
- <u>Restricted</u> amounts that can be spent only for specific purposes because of state, local or federal awards or externally imposed conditions by grantors or creditors.
- c. <u>Committed</u> amounts that can be used for specific purposes determined by formal action by an ordinance or resolution.
- d. <u>Assigned</u> amounts that are designated by the formal action of the government's highest level of decision making authority.
- e. <u>Unassigned</u> amounts not included in other classifications.

NOTES TO FINANCIAL STATEMENTS (CONTINUED)
DECEMBER 31, 2021

(See Accountants' Compilation Report)

(1) NATURE OF ACTIVITIES AND SUMMARY OF SIGNIFICANT ACCOUNTING POLICIES (CONTINUED)

Equity Classifications (Continued)

The Board of Commissioners, as the highest level of decision-making authority, can establish, modify or rescind a fund balance commitment. For assigned fund balance the Board authorizes management to assign amounts for a specific purpose.

When both restricted and unrestricted fund balances are available for use, it is the District's policy to use restricted resources first, then unrestricted as needed. When committed, assigned or unassigned fund balances are available for use, it is the District's policy to use committed resources first, then assigned resources and unassigned resources as they are needed.

Use of Estimates

The preparation of financial statements in conformity with accounting principles generally accepted in the United States of America requires management to make estimates and assumptions that affect the reported amounts of assets and liabilities at the date of the financial statements and reported amounts of revenues and expenses during the period. Actual results could differ from those estimates.

Subsequent Events

Subsequent events have been evaluated through March 2, 2022 which is the date the financial statements were available to be issued.

(2) <u>STEWARDSHIP, COMPLIANCE AND ACCOUNTABILITY</u>

Budget

In accordance with the Louisiana Local Government Budget Act, the procedures used by the District in establishing the budgetary data reflected in the financial statements include public notices of the proposed budget, public inspections and public hearings. The District then legally adopts the budget. Budgeted amounts for the general fund included in the accompanying statements are as amended by the District for the year 2021.

The budget is prepared on the cash basis of accounting. Because the legally prescribed budgetary basis differs materially from generally accepted accounting principles, actual amounts in the accompanying budgetary comparison statements are presented on the budgetary basis.

NOTES TO FINANCIAL STATEMENTS (CONTINUED)
DECEMBER 31, 2021

(See Accountants' Compilation Report)

(3) <u>CASH AND CASH EQUIVALENTS</u>

Cash and deposits are categorized into three categories of credit risk.

Category 1 includes deposits covered by federal depository insurance or by collateral held by the District or its agent, in the District's name.

Category 2 includes deposits covered by collateral held by the pledging financial institution's trust department, or its agent in the District's name.

Category 3 includes deposits covered by collateral held by the pledging financial institution, or its trust department or agent but not in the District's name, and deposits which are uninsured or uncollateralized.

At December 31, 2021, the carrying amount and the bank balances of deposits of the District are summarized as follows:

		Banl	c Bala	ınces (Cate	gory			
	_	1	2				3		Book Balance
Cash	\$	68,125	\$		_	\$		 \$	68,125

Under state law, these deposits (or the resulting bank balances) must be secured by federal deposit insurance or the pledges of securities owned by the fiscal agent bank. The market value of the pledged securities plus the federal deposit insurance must at all times equal the amount on deposit with the fiscal agent. These securities should be held in the name of the pledging fiscal agent bank in a holding or custodial bank that is mutually acceptable to both parties.

Custodial credit risk is the risk that in the event of a bank failure, the District's deposits may not be returned to it. As of December 31, 2021, the District was not exposed to custodial credit risk.

(4) <u>RECEIVABLES</u>

The receivables of \$45,686 at December 31, 2021 are as follows:

Class of Receivable	A	Amount	
Taxes – acreage fee, net	\$	45,686	
	\$	45,686	

NOTES TO FINANCIAL STATEMENTS (CONTINUED)

<u>DECEMBER 31, 2021</u>

(See Accountants' Compilation Report)

(5) <u>CAPITAL ASSETS</u>

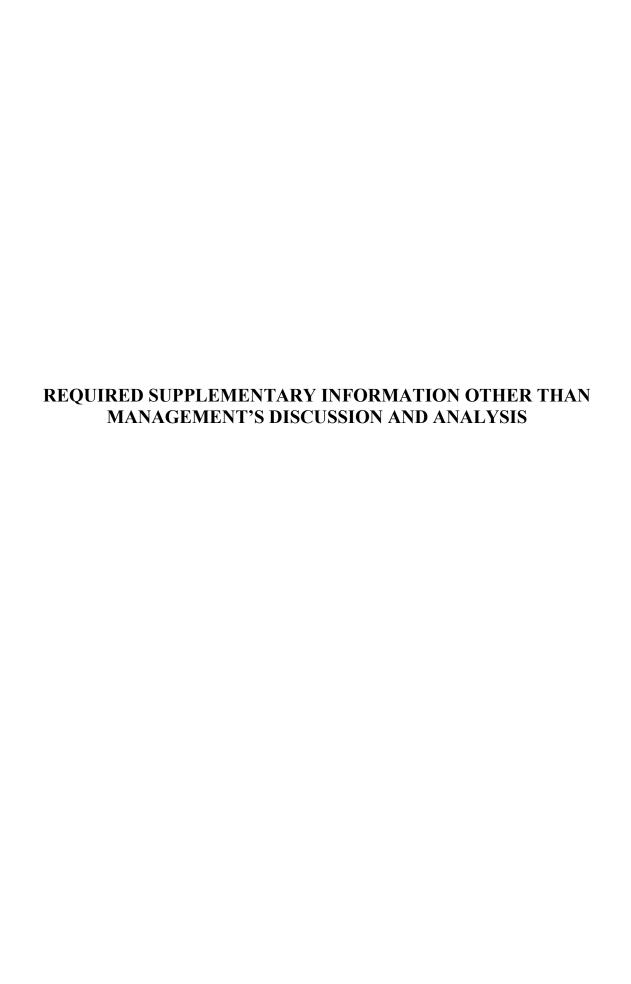
Capital assets and depreciation activity as of and for the year ended December 31, 2021 is as follows:

Governmental Activities:	1/1/2021	Additions	Reductions	12/31/2021
Capital assets being				
depreciated: Buildings and improvements Machinery and equipment	\$ 10,000 200,974	\$ - 103,030	\$ - (123,650)	\$ 10,000 180,354
Total capital assets being depreciated	210,974	103,030	(123,650)	190,354
Less accumulated depreciation for: Buildings and improvements	10,000	-	- (100 (50)	10,000
Machinery and equipment Total accumulated	180,127	4,295	(123,650)	60,772
depreciation	190,127	4,295	(123,650)	70,772
Total capital assets being depreciated, net	20,847	98,735		119,582
Governmental activities capital assets, net	\$ 20,847	\$ 98,735	<u>\$</u> _	<u>\$ 119,582</u>

Depreciation expense of \$4,295 for the year ended December 31, 2021 was charged to operations.

(6) <u>LITIGATION AND CLAIMS</u>

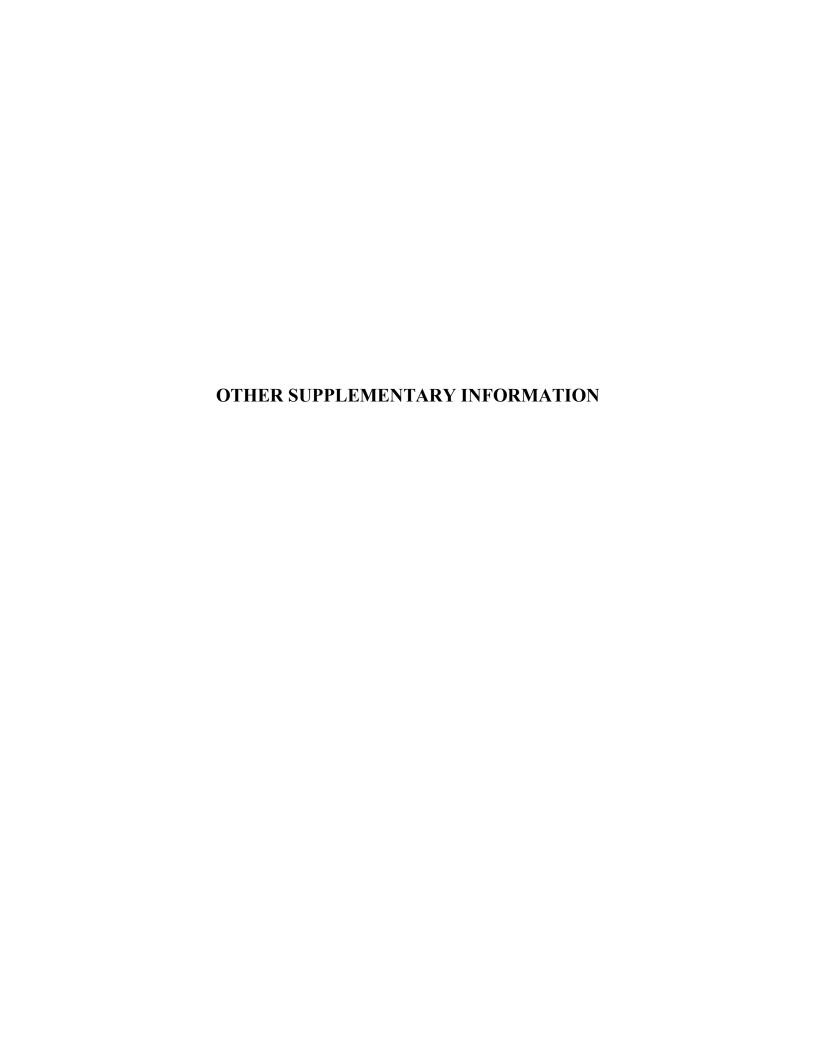
At December 31, 2021, the District was not involved in litigation nor is the District aware of any unasserted claims.



SLIDELL, LOUISIANA
SCHEDULE OF REVENUES, EXPENDITURES, AND CHANGE IN FUND BALANCE BUDGET TO ACTUAL - GENERAL FUND
FOR THE YEAR ENDED DECEMBER 31, 2021

	Actual	*Adjustment to Budgetary Basis Budget	Actual on Budgetary Basis	Final Budget	Variance Favorable (<u>Unfavorable</u>)
REVENUES:					
Acreage fees	\$ 85,597	\$ 4,193	\$ 89,790	\$ 70,000	\$ 19,790
Other	63,030	(63,030)			
Total revenues	148,627	(58,837)	89,790	70,000	19,790
EXPENDITURES:					
General Government:					
Maintenance and repairs	1,450	7,781	9,231	5,000	(4,231)
Utilities	14,103	396	14,499	12,000	(2,499)
General and administrative	267	-	267	150	(117)
Accounting and legal fees	2,000	-	2,000	2,000	-
Tax roll fee	57	-	57	3,000	2,943
Capital outlay	103,030	(63,030)	40,000	45,000	5,000
Total expenditures	120,907	(54,853)	66,054	67,150	1,096
Excess (deficiency) of revenues					
over expenditures	27,720	(3,984)	23,736	\$ 2,850	\$ 20,886
FUND BALANCE, BEGINNING	85,908		85,908		
FUND BALANCE, ENDING	\$ 113,628	\$ (3,984)	\$ 109,644		

^{*}Note: The budget is prepared on the cash basis of accounting. Because the legally prescribed budgetary basis differs materially from generally accepted accounting principles, actual amounts in the accompanying budgetary comparison statements are presented on the budgetary basis.

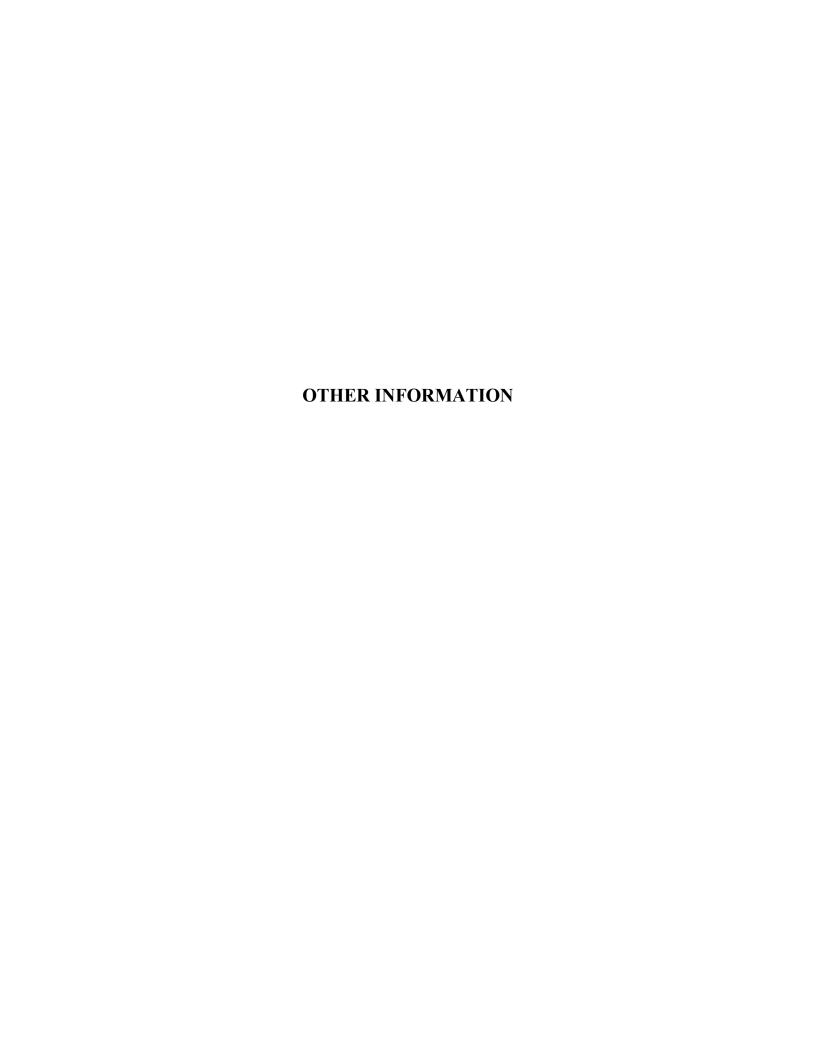


SLIDELL, LOUISIANA SCHEDULE OF COMPENSATION, BENEFITS AND OTHER PAYMENTS TO AGENCY HEAD FOR THE YEAR ENDED DECEMBER 31, 2021

(See Accountants' Compilation Report)

	Jeffrey Vallee, Chairman
Time served	01/01/21 through 12/31/21

There were no payments to the agency head during 2021.



SLIDELL, LOUISIANA SCHEDULE OF FINDINGS FOR THE YEAR ENDED DECEMBER 31, 2021

Current year findings:

Ref. No. Description of Finding Action Taken

There are no current year findings.

Prior year findings:

Ref. No. Description of Finding Action Taken

There are no prior year findings.