

REPORT ON AUDIT OF FINANCIAL STATEMENTS AND SUPPLEMENTAL INFORMATION

For the Year Ended June 30, 1998

SAUNDERS & ASSOCIATES Certified Public Accountants 630 East 17th Street P. O. Box 1406 Ada, Oklahoma 74820 (580) 436-5330 FAX: (580) 332-2272

. -

·····

TABLE OF CONTENTS

June 30, 1998

	Page
Independent Auditor's Report	1
GENERAL PURPOSE FINANCIAL STATEMENTS:	
Combined Balance Sheet - All Fund Types and Account Groups	3
Combined Statement of Revenues, Expenditures and Changes in Fund Balances - All Governmental Fund Types	5
Combining Statement of Revenues, Expenditures and Changes In Fund Balance - Budget (GAAP) and Actual - General Fund Type	6
Combining Statement of Revenues, Expenditures and Changes in Fund Balance - Budget (GAAP) and Actual - Special Revenue Funds	7

Notes to Financial Statements	8
Independent Auditor's Report on Compliance and on Internal Control Over Financial Reporting Based on an Audit of Financial Statements Performed in Accordance With Government Auditing Standards	19
SUPPLEMENTAL INFORMATION:	
Schedule of Expenditures of Federal Awards	21
Combining Balance Sheet - Special Revenue Funds	2
Combining Statement of Revenues, Expenditures and Changes In Fund Balances - Actual - General Fund	24
Combining Statement of Revenues, Expenditures and Changes In Fund Balance - Special Revenue Funds	25
Statement of Expenditures - Budget (GAAP) and Actual	28
Schedule of Priority Services - Title III, Part B - Grant For Supportive Services	
Comparative Statement of General Fixed Assets and Changes In General Fixed Assets	32

Schedule of Findings and Questioned Costs 34

Management Letter 35

i

_ _ _ _ _ _

•

-

Saunders & Associates

Certified Public Accountants

P.O. Box 1406 • 630 East 17th • Ada, Oklahoma 74820 • (580) 436-5330/332-8548 • FAX: (580) 332-2272 E-mail www.sndrsgrp@chickasaw.com

INDEPENDENT AUDITOR'S REPORT

Board of Directors Jackson Council on the Aging, Inc. Jonesboro, Louisiana

We have audited the accompanying general-purpose financial statements of the Jackson Council on the Aging, Inc. as of and for the year ended June 30, 1998, as listed in the preceding table of contents. These generalpurpose financial statements are the responsibility of the organization's management. Our responsibility is to express an opinion on these financial statements based on our audit.

We conducted our audit in accordance with generally accepted auditing standards and the standards applicable to financial audits contained in Government Auditing Standards, issued by the Comptroller General of the United States. Those standards require that we plan and perform the audit to obtain reasonable assurance about whether the financial statements are free of material misstatement. An audit includes examining, on a test basis, evidence supporting the amounts and disclosures in the financial statements. An audit also includes assessing the accounting principles used and significant estimates made by management, as well as evaluating the overall financial statement presentation. We believe our audit provides a reasonable basis for our opinion.

Governmental Accounting Standards Board Technical Bulletin 98-1, Disclosures About Year 2000 Issues, requires disclosure of certain matters regarding the year 2000 issues in order for financial statements to be prepared in conformity with generally accepted accounting principles. Such required disclosures include:

any significant amount of resources committed to make computer systems and other electronic year 2000-compliant;

a general description of the year 2000 issue, including a description of the stages of work in process or completed as of the end of the reporting period to make computer systems and other electronic equipment critical to conducting operations year 2000-compliant; and

the additional stages of work necessary for making the computer systems and other electronic equipment year 2000-compliant.

Jackson Council on the Aging, Inc. has omitted such disclosures. We do not provide assurance that the organization is, or will be, year 2000 ready, that the organization's year 2000 remediation efforts will be successful, in whole, or in part, or that the parties with which the organization does business will be year 2000 ready.

Page 2

In our opinion, except for the omission of the information discussed in the preceding paragraph, the general-purpose financial statements referred to above present fairly, in all material respects, the financial position of the organization as of June 30, 1998, and the results of its operations for the year then ended in conformity with generally accepted accounting principles.

In accordance with Government Auditing Standards, we have also issued our report dated December 9, 1998 on our consideration of the organization's internal control over financial reporting and our tests of its compliance with certain provisions of laws, regulations, contracts and grants.

Our audit was performed for the purpose of forming an opinion on the general-purpose financial statements of the organization taken as a whole. The accompanying supplemental information, as listed in the preceding table of contents, is presented for purposes of additional analysis. This supplemental information is not a required part of the general purpose financial statements. Such information has been subjected to the auditing procedures applied in the audit of the basic financial statements and, in our opinion, is fairly stated, in all material respects, in relation to the basic financial statements taken as a whole.

+ associates SAUNDERS & ASSOCIATES

Certified Public Accountants

December 9, 1998

.

1

GENERAL PURPOSE FINANCIAL STATEMENTS

COMBINED BALANCE SHEET - ALL FUND TYPES AND ACCOUNT GROUPS With Comparative Totals For The Year Ended June 30, 1997

June 30, 1998

				ental /pes		Accor	unt	Groups
Λοςτας		General Funds	· · · · · · · · · · · · ·	Special Revenue Funds		General Fixed Assets		General Long-Term Debt
ASSETS Cash Receivables Prepaid Expenses Land and Buildings Vehicles Furniture and Equipment Amount to be Provided For: Retirement of General	\$	26,278 9,632 1,572 0 0	\$	9,968 3,272 1,221 0 0	\$	0 0 0 64,615 52,192	\$	0 0 0 0 0
Long-Term Debt	-	0		0	-	0	-	0
TOTAL ASSETS	\$	37,482	\$	<u>14,461</u>	\$	116,807	\$	0
LIABILITIES AND FUND EQUITY Liabilities:								
Accounts Payable Accrued Payroll Accrued Payroll Taxes Notes Payable	\$	1,572 0 2,122 9,202	\$	6,429 2,674 224 0	\$	0 0 0 0	\$	0 0 0 0
Total Liabilities		12,896		9,327		0		0
Fund Equity: Investment in General Fixed Assets Fund Balances-Reserved For:		0		0	-	116,807	-	0
Prepaid Expenses Utilities Assistance Unreserved and Undesignated	-	1,572 0 23,014		1,221 5,200 (1,287)	-	0 0 0	-	0 0 0
Total Fund Equity		24,586		5,134	-	116,807		0
TOTAL LIABILITIES AND FUND EQUITY	\$	37,482	\$	14,461	\$	116,807	\$	0

Page 1 of 2

* The accompanying notes are an integral part of the financial statements.

3

-

.

Page 2 of 2

JACKSON COUNCIL ON THE AGING, INC. Jonesboro, Louisiana

*,*__ .

-

.

COMBINED BALANCE SHEET - ALL FUND TYPES AND ACCOUNT GROUPS With Comparative Totals For The Year Ended June 30, 1997

June 30, 1998

		Total			
	_	<u>(Memora</u> 1998	andu	1997	
ASSETS Cash Receivables Prepaid Expenses Land and Buildings Vehicles Furniture and Equipment Amount to be Provided For:	\$	36,246 12,904 2,793 0 64,615 52,192	\$	26,935 13,363 2,575 0 56,720 51,872	
Retirement of General Long-Term Debt	-	0	_	0	
TOTAL ASSETS	\$ _	168,750	\$ _	151,465	
LIABILITIES AND FUND EQUITY Liabilities: Accounts Payable Accrued Payroll Accrued Payroll Taxes Notes Payable	\$.	8,001 2,674 2,346 9,202	\$	9,523 2,252 2,484 13,167	
Total Liabilities	-	22,223	_	27,426	
Fund Equity: Investment in General Fixed Assets Fund Balances-Reserved For: Prepaid Expenses Utilities Assistance Unreserved and Undesignated		116,807 2,793 5,200 21,727	. –	108,592 0 5,865 9,582	
Total Fund Equity		146,527	· -	124,039	
TOTAL LIABILITIES AND FUND EQUITY	\$	168,750	\$	151,465	

* The accompanying notes are an integral part of the financial statements.

.

- ---

---- .

.

COMBINED STATEMENT OF REVENUES, EXPENDITURES AND CHANGES IN FUND BALANCE - ALL GOVERNMENTAL FUND TYPES With Comparative Totals For The Year Ended June 30, 1998

For the Year Ended June 30, 1998

	General		General				Special Revenue	_	(Memor	Total andu	
	-	Funds	Funds	-	1998	_	1997				
REVENUES	•		¢ 011 500	•	000 070	¢	016 000				
Intergovernmental	\$	11,779	\$ 211,593	\$	223,372	\$	216,332				
Public Support		25,378	23,408		48,786		40,320				
Miscellaneous		32,552	0		32,552		20,374				
Interest Income	- -1	836	0	-	836	_	613				
Total Revenues		70,545	235,001	-	305,546		277,639				

EXPENDITURES

-

· · -

Current:				
Salaries	0	99,074	99,074	93,135
Fringe	0	8,783	8,783	9,102
Travel	0	7,150	7,150	2,578
Operating Services	3,641	57,327	60,968	54,369
Operating Supplies	0	8,466	8,466	11,431
Other Costs	0	91,144	91,144	85,207
Capital Outlay	11,685	1,553	13,238	20,019
Utility Assistance	0	2,450	2,450	1,409
Total Expenditures	15,326	275,947	291,273	277,250
Excess (Deficiency) of Revenues Over				
Expenditures	55,219	(40,946)	14,273	389
OTHER FINANCING SOURCES (USES)				
Operating Transfers In	18,000	73,569	91,569	76,753
Operating Transfers Out	(57,430)	(34,139)	(91,569)	(76,753)
Total Other Financing Sources (Uses)	(39,430)	39,430	0	0
Excess (Deficiency) of Revenues and Other Sources Over Expenditures and Other Uses	15,789	(1,516)	14,273	389
ovariou oron experiation and other over	20,700	(-,,-)	,	
Fund Balance, Beginning of Year	8,797	6,650	15,4.1	15,058
FUND BALANCE, END OF YEAR	\$	\$ <u>5,134</u>	\$ <u>29,720</u>	\$ 15,447

* The accompanying notes are an integral part of the financial statements.

JACKSON COUNCIL ON THE AGING, INC. Jonesboro, Louisiana

COMBINING STATEMENT OF REVENUES, EXPENDITURES AND CHANGES IN FUND BALANCE - BUDGET (GAAP) AND ACTUAL

GENERAL FUND TYPE

For the Year Ended June 30, 1998

DEVENHES		Budget	-	Actual		Variance Favorable (Unfavorable)
<u>REVENUES</u> Intergovernmental	\$	11,779	\$	11,779	\$	0
Public Support	¥	0	*	25,378	¥	25,378
Miscellaneous		0		32,552		32,552
Interest Income	_	0	-	836		836
Total Revenues	-	11,779	-	70,545		58,766

Current: Salaries 0 0 0 Fringe 0 0 0 0 Travel 0 0 0 0 Operating Services 0 3,641 (3,641) (3,641) Operating Supplies 0 0 0 0 Other Costs 0 0 0 0 Capital Outlay 0 11,685 (11,685) (11,685) Utility Assistance 0 15,326 (15,326) Excess (Deficiency) of Revenues Over Expenditures 11,779 55,219 43,440 OTHER FINANCING SOURCES (USES) 0 18,000 18,000 Operating Transfers In 0 18,000 18,000 (45,651) Total Other Financing Sources (Uses) (11,779) (39,430) (27,651) Excess (Deficiency) of Revenues and Other \$ 0 15,789 \$ Sources Over Expenditures and Other Uses \$ 15,789 \$ 15,789 Fund Balance, Beginning of Year	EXPENDITURES			
Fringe 0 0 0 Travel 0 0 0 Operating Services 0 3,641 (3,641) Operating Supplies 0 0 0 Other Costs 0 0 0 0 Capital Outlay 0 11,685 (11,685) 0 Utility Assistance 0 0 0 0 Total Expenditures 0 15,326 (15,326) Excess (Deficiency) of Revenues Over Expenditures 11,779 55,219 43,440 OTHER FINANCING SOURCES (USES) 0 18,000 18,000 Operating Transfers In 0 11,779 (57,430) (45,651) Total Other Financing Sources (Uses) (11,779) (39,430) (27,651) Excess (Deficiency) of Revenues and Other Sources (Uses) (11,779) (39,430) (27,651) Excess Over Expenditures and Other Uses 0 15,789 15,789 Fund Balance, Beginning of Year 8,797 4,445,451	Current:			
Travel 0 0 0 0 Operating Services 0 3,641 (3,641) Operating Supplies 0 0 0 Other Costs 0 0 0 0 Capital Outlay 0 11,685 (11,685) 0 0 Capital Outlay 0 11,685 (11,685) 0 0 0 Total Expenditures 0 15,326 (15,326) 0 0 0 Excess (Deficiency) of Revenues Over Expenditures 11,779 55,219 43,440 OTHER FINANCING SOURCES (USES) 0 18,000 18,000 Operating Transfers In 0 18,000 18,000 Operating Transfers Out (11,779) (39,430) (27,651) Excess (Deficiency) of Revenues and Other (11,779) (39,430) (27,651) Excess (Deficiency) of Revenues and Other \$ 0 15,789 \$ Sources Over Expenditures and Other Uses \$ 0 15,789 \$ 15,789 Fund Balance, Beginning of Year	Salaries	0	0	0
Operating Services 0 3,641 (3,641) Operating Supplies 0 0 0 0 Other Costs 0 0 0 0 0 Capital Outlay 0 11,685 (11,685) (11,685) Utility Assistance 0 15,326 (15,326) Total Expenditures 0 15,326 (15,326) Excess (Deficiency) of Revenues Over Expenditures 11,779 55,219 43,440 OTHER FINANCING SOURCES (USES) 0 18,000 18,000 Operating Transfers In 0 18,000 18,000 Operating Transfers Out (11,779) (57,430) (45,651) Total Other Financing Sources (Uses) (11,779) (39,430) (27,651) Excess (Deficiency) of Revenues and Other Sources Over Expenditures and Other Uses \$ 0 15,789 \$ Fund Balance, Beginning of Year 8,797 4 4 4 4	Fringe	0	0	0
Operating Supplies000Other Costs000Capital Outlay011,685(11,685)Utility Assistance000Total Expenditures015,326(15,326)Excess (Deficiency) of Revenues Over Expenditures11,77955,21943,440OTHER FINANCING SOURCES (USES)018,00018,000Operating Transfers In018,000(45,651)Total Other Financing Sources (Uses)(11,779)(39,430)(27,651)Excess (Deficiency) of Revenues and Other Sources Over Expenditures and Other Uses\$015,789Fund Balance, Beginning of Year8,79715,78915,789	Travel	0	0	0
Other Costs000Capital Outlay011,685(11,685)Utility Assistance000Total Expenditures015,326(15,326)Excess (Deficiency) of Revenues Over Expenditures11,77955,21943,440OTHER FINANCING SOURCES (USES) Operating Transfers In Operating Transfers Out018,00018,000Total Other Financing Sources (Uses)(11,779)(57,430)(45,651)Excess (Deficiency) of Revenues and Other Sources Over Expenditures and Other Uses11,779(39,430)(27,651)Excess (Deficiency) of Revenues and Other Sources Over Expenditures and Other Uses15,789\$15,789Fund Balance, Beginning of Year8,79714,00014,000	Operating Services	0	3,641	(3,641)
Capital Outlay Utility Assistance011,685 0(11,685) 0Total Expenditures015,326(15,326)Excess (Deficiency) of Revenues Over Expenditures11,77955,21943,440OTHER FINANCING SOURCES (USES) Operating Transfers In Operating Transfers Out018,00018,000Total Other Financing Sources (Uses)(11,779)(57,430)(45,651)Total Other Financing Sources (Uses)(11,779)(39,430)(27,651)Excess (Deficiency) of Revenues and Other Sources Over Expenditures and Other Uses\$015,789\$Fund Balance, Beginning of Year8,79715,78915,78915,789	Operating Supplies	0	0	0
Utility Assistance000Total Expenditures015,326(15,326)Excess (Deficiency) of Revenues Over Expenditures11,77955,21943,440OTHER FINANCING SOURCES (USES) Operating Transfers In Operating Transfers Out018,00018,000Total Other Financing Sources (Uses)(11,779)(57,430)(45,651)Total Other Financing Sources (Uses)(11,779)(39,430)(27,651)Excess (Deficiency) of Revenues and Other Sources Over Expenditures and Other Uses\$015,789Fund Balance, Beginning of Year8,79744	Other Costs	0	0	0
Total Expenditures015,326(15,326)Excess (Deficiency) of Revenues Over Expenditures11,77955,21943,440OTHER FINANCING SOURCES (USES) Operating Transfers In Operating Transfers Out018,00018,000Operating Transfers Out018,000(45,651)Total Other Financing Sources (Uses)(11,779)(39,430)(27,651)Excess (Deficiency) of Revenues and Other Sources Over Expenditures and Other Uses\$015,789\$Fund Balance, Beginning of Year8,797015,789\$15,789	Capital Outlay	0	11,685	(11,685)
Excess (Deficiency) of Revenues Over Expenditures11,77955,21943,440OTHER FINANCING SOURCES (USES) Operating Transfers In Operating Transfers Out018,00018,000Operating Transfers Out(11,779)(57,430)(45,651)Total Other Financing Sources (Uses)(11,779)(39,430)(27,651)Excess (Deficiency) of Revenues and Other Sources Over Expenditures and Other Uses\$015,789\$Fund Balance, Beginning of Year8,797	Utility Assistance	0	0	0
Excess (Deficiency) of Revenues Over Expenditures11,77955,21943,440OTHER FINANCING SOURCES (USES) Operating Transfers In Operating Transfers Out018,00018,000Operating Transfers Out(11,779)(57,430)(45,651)Total Other Financing Sources (Uses)(11,779)(39,430)(27,651)Excess (Deficiency) of Revenues and Other Sources Over Expenditures and Other Uses\$015,789\$Fund Balance, Beginning of Year8,797				
OTHER FINANCING SOURCES (USES) Operating Transfers In Operating Transfers Out018,00018,000Operating Transfers Out(11,779)(57,430)(45,651)Total Other Financing Sources (Uses)(11,779)(39,430)(27,651)Excess (Deficiency) of Revenues and Other Sources Over Expenditures and Other Uses\$015,789\$Fund Balance, Beginning of Year8,797	Total Expenditures	0		(15,326)
OTHER FINANCING SOURCES (USES) Operating Transfers In Operating Transfers Out018,00018,000Operating Transfers Out(11,779)(57,430)(45,651)Total Other Financing Sources (Uses)(11,779)(39,430)(27,651)Excess (Deficiency) of Revenues and Other Sources Over Expenditures and Other Uses\$015,789\$Fund Balance, Beginning of Year8,797	Excess (Deficiency) of Revenues Over Expenditures	11 779	55 219	43 440
Operating Transfers In018,00018,000Operating Transfers Out(11,779)(57,430)(45,651)Total Other Financing Sources (Uses)(11,779)(39,430)(27,651)Excess (Deficiency) of Revenues and Other Sources Over Expenditures and Other Uses\$015,789\$Fund Balance, Beginning of Year8,797	Excess (Denciency) of neverals over Experiances			
Operating Transfers In018,00018,000Operating Transfers Out(11,779)(57,430)(45,651)Total Other Financing Sources (Uses)(11,779)(39,430)(27,651)Excess (Deficiency) of Revenues and Other Sources Over Expenditures and Other Uses\$015,789\$Fund Balance, Beginning of Year8,7978,79715,78915,789	OTHER FINANCING SOURCES (USES)			
Operating Transfers Out(11,779)(57,430)(45,651)Total Other Financing Sources (Uses)(11,779)(39,430)(27,651)Excess (Deficiency) of Revenues and Other Sources Over Expenditures and Other Uses\$015,789\$Fund Balance, Beginning of Year8,797		0	18.000	18.000
Total Other Financing Sources (Uses) (11,779) (39,430) (27,651) Excess (Deficiency) of Revenues and Other Sources Over Expenditures and Other Uses \$<0				•
Excess (Deficiency) of Revenues and Other Sources Over Expenditures and Other Uses \$ <u>0</u> 15,789 \$ <u>15,789</u> Fund Balance, Beginning of Year <u>8,797</u>				
Sources Over Expenditures and Other Uses \$ 0 15,789 \$ 15,789 Fund Balance, Beginning of Year 8,797	Total Other Financing Sources (Uses)	(11,779)	(39,430)	(27,651)
Sources Over Expenditures and Other Uses \$ 0 15,789 \$ 15,789 Fund Balance, Beginning of Year 8,797				
Fund Balance, Beginning of Year				
	Sources Over Expenditures and Other Uses	\$	15,789 \$_	15,789
	Eurod Rolando - Roginning of Voor		8 707	
FUND BALANCE, END OF YEAR \$ _ 24,586	runu balance, beginning of real		0,757	
	FUND BALANCE, END OF YEAR	:	\$24,586	

* The accompanying notes are an integral part of the financial statements.

<u>Jonesboro, Louisiana</u>

- - - - -


COMBINING STATEMENT OF REVENUES, EXPENDITURES AND CHANGES IN FUND BALANCE - BUDGET (GAAP) AND ACTUAL

SPECIAL REVENUE FUNDS

For the Year Ended June 30, 1998

		Budget	-	Actual		Variance Favorable (Unfavorable)
REVENUES	•	A44 AA4	•	011 500	*	(00.100)
Intergovernmental	\$	241,021	\$	211,593	\$	(29,428)
Public Support		21,595		23,408		1,813
Miscellaneous		0		0		0
Interest Income		0	-	0		
Total Revenue		262,616	-	235,001		(27,615)
EXPENDITURES						
Current:						
Salaries		99,218		99,074		144
Fringe		8,779		8,783		(4)
Travel		6,325		7,150		(825)
Operating Services		57,792		57,327		465
Operating Supplies		7,400		8,466		(1,066)
Other Costs		92,841		91,144		1,697
Capital Outlay		2,040		1,553		487
Utility Assistance		0	-	2,450		(2,450)
Total Expenditures		274,395	-	275,947		(1,552)
Excess (Deficiency) of Revenues Over Expenditures		(11,779)	-	(40,946)		(29,167)
OTHER FINANCING SOURCES (USES)						
Operating Transfers In		11,779		73,569		61,790
Operating Transfers Out		0		(34,139)		(34,139)
Total Other Financing Sources (Uses)		11,779		39,430		27,651
Excess (Deficiency) of Revenues and Other Sources Over Expenditures and Other Uses	\$	0		(1,516)	\$	(1,516)
Fund Balance, Beginning of Year				6,650		
FUND RALANCE END OF YEAR			¢	5 1 3 4		

FUND BALANCE, END OF YEAR



* The accompanying notes are an integral part of the financial statements.

NOTES TO FINANCIAL STATEMENTS

For the Year Ended June 30, 1998

NOTE 1: SUMMARY OF SIGNIFICANT ACCOUNTING POLICIES

<u>Reporting Entity</u> - In 1964, the State of Louisiana passed Act 456 which authorized the charter of voluntary councils on aging for the welfare of the aging people in their representative parishes. Charters are issued by the Louisiana Secretary of State upon approval by the Governor's Office of Elderly Affairs. Jackson Council on the Aging, Inc. is a nonprofit corporation which must comply with the policies and regulations established by the Governor's Office of Elderly Affairs, the state agency which provides the Council with most of its revenues. The Council also receives revenues from other federal, state, and local government agencies which may impose certain restrictions upon how the Council can use the money that they have provided.

The Council is not a component unit of another primary government, nor does it have any component units which are related to it. Therefore, the Council has presented its financial statements as a separate specialpurpose government.

The primary function of Jackson Council on the Aging, Inc. is to improve the quality of life for the parish's elderly and to provide services to the elderly as well as coordinate and monitor the services of other local agencies serving the aging people of the parish. Such services include providing meals, nutritional education, information and referral services, legal assistance, homemaker services, operating senior centers, and transportation. A Board of Directors, consisting of 9 voluntary members who serve one to three-year terms, governs the Council.

Presentation of Statements - In April of 1984, the Financial Accounting Foundation established the Governmental Accounting Standards Board (GASB) to promulgate generally accepted accounting principles and reporting standards with respect to activities and transactions of state and local government entities. In November of 1984, the GASB issued a codification of governmental accounting and financial reporting standards. This codification and subsequent GASB pronouncements are recognized as generally accepted accounting principles for state and local governments.

The accompanying financial statements conform to generally accepted accounting principles for state and local governments. These statements have also incorporated any applicable requirements set forth by "Audits of State and Local Government Units", the industry audit guide issued by the American Institute of Certified Public Accountants; Subsection VI-Annual Financial Reporting, accounting manual for Governor's Office of Elderly Affairs contractors; and, the Louisiana Governmental Audit Guide.

NOTES TO FINANCIAL STATEMENTS

For the Year Ended June 30, 1998

NOTE 1: SUMMARY OF SIGNIFICANT ACCOUNTING POLICIES, CONTINUED

Fund Accounting - The accounts of Jackson Council on the Aging, Inc. are organized on the basis of funds and an account group, each of which is considered a separate accounting entity. The operations of each fund are accounted for with a separate set of self-balancing accounts that comprises its assets, liabilities, fund equity, revenues, and expenditures. The Council on Aging's revenues are accounted for in these individual funds based upon the purpose for which they are to be spent and the means by which spending activities are controlled. The funds presented in the financial statements are described as follows:

<u>General Fund</u> - The General Fund is the general operating fund of the Council. It is used to account for all financial resources except

those required to be accounted for in another fund. These discretionary funds are accounted for and reported according to the source (federal, state, or local) from which they are derived.

The following types of programs comprise the Council's General Fund:

Local - Local funds are received from various local sources; such funds not being restricted to any special use.

<u>PCOA (Act 735)</u> - PCOA (Act 735) funds are appropriated for the Governor's Office of Elderly Affairs by the Louisiana Legislature for remittance to the Council on Aging. The Council may use these "Act 735" funds at its discretion.

<u>Special Revenue Funds</u> - Special Revenue Funds account for the proceeds of specific revenue sources that are legally restricted to expenditures for specific purposes.

.*

The following are the funds which comprise the Council's Special Revenue Funds:

<u>Title III-B Supportive Services Fund</u> - Title III-B funds are provided by the United States Department of Health and Human Services through the Louisiana Governor's Office of Elderly Affairs which "passes through" the funds to the Council. This program provides access services, in-home services, community services, legal assistance, and transportation for the elderly.

9

NOTES TO FINANCIAL STATEMENTS

For the Year Ended June 30, 1998

NOTE 1: SUMMARY OF SIGNIFICANT ACCOUNTING POLICIES, CONTINUED

Fund Accounting, continued -

Senior Center Fund - The Senior Center Fund is used to account for the administration of Senior Center Program funds appropriated by the Louisiana Legislature to the Governor's Office of Elderly Affairs, which "passes through" the funds to the Council. This program provides community service centers at which older persons receive supportive services and participate in activities which foster their independence, enhance their dignity, and encourage their involvement in and with the community.

Title III C-1 Congregate Meals Fund - Title III C-1 funds are provided by the United States Department of Health and Human Services to the Louisiana Governor's Office of Elderly Affairs, which "passes through" the funds to the Council. These funds are used to provide nutritional congregate meals to the elderly in strategically located centers.

<u>Title III C-2 Home Delivered Meals Fund</u> - Title III C-2 funds are provided by the United States Department of Health and Human Services through the Louisiana Governor's Office of Elderly Affairs, which "passes through" the funds to the Council. These funds are used to provide nutritional meals to home-bound older persons.

U.S.D.A. Fund - The U.S.D.A. Fund is used to account for the administration of the Food Distribution Program funds provided by the United States Department of Agriculture through the Louisiana Governor's Office of Elderly Affairs, which "passes through" the funds to the Council. This program reimburses the service provider on a per unit basis for each congregate and home-delivered meal served to an eligible participant so that United States food and commodities may be purchased to supplement these programs.

Title III-D In-Home Services Fund - The III-D Fund is used to account for funds which are used to provide in-home services to frail older individuals, including in-home supportive services for older individuals who are victims of Alzheimer's disease and related disorders with neurological and organic brain dysfunction, and to the families of such victims. Title III-D funds are provided by the United States Department of Health and Human Services through the Louisiana Governor's Office of Elderly Affairs, which in turn "passes through" the funds to the Council.

NOTES TO FINANCIAL STATEMENTS

For the Year Ended June 30, 1998

NOTE 1: SUMMARY OF SIGNIFICANT ACCOUNTING POLICIES, CONTINUED

Fund Accounting, continued -

Utility Assistance Fund - The Utility Assistance Fund is used to account for the administration of programs that are sponsored by local utility companies. The companies collect contributions from service customers and remit the funds to the parish councils on the aging to provide assistance to the elderly for the payment of their utility bills.

Title III-G Fund - The Title III-G Fund is used to account for the funds which are used to prevent abuse, neglect and exploitation of older individuals. Title III-G funds are provided by the United States Department of Health and Human Services through the Louisiana Governor's Office of Elderly Affairs, which in turn "passes through" the funds to the Council.

Title XIX Fund - The Title XIX Fund is used to account for funds which are used to provide payments for medical services provided to (1) cash assistance recipients, (2) members of certain mandatory and optional groups who do not receive cash assistance, and (3) other medically needed people who qualify under program guidelines. Title XIX Funds are provided by the United Stated Department of Health and Human Services as direct reimbursement for cost incurred by the Council.

Title III-F Fund - Preventive Health - Title III-F funds are provided by the United States Department of Health and Human Services through the Louisiana Governor's Office of Elderly Affairs which "passes through" the funds of the Council. This program provides preventive health services.

Supplemental Senior Center Fund: The Louisiana Legislature appropriated additional money for various Councils on Aging through the state to be used to supplement the primary state grant for senior centers. Jackson Council on the Aging, Inc. was one of the parish councils to receive a supplemental grant. These funds are 'passed through' the Governor's Office of Elderly Affairs.

General Fixed Assets and Long-Term Debt - All fixed assets are stated at historical cost or estimated historical cost, if actual historical cost is not available. Donated fixed assets are stated at their estimated fair market value on the date donated. No depreciation has been provided on general fixed assets. Long-term liabilities expected to be financed from governmental funds are accounted for in the General Long-Term Debt Account Group. Principal and interest payments on long-term liabilities are accounted for in the general fund because the Council intends to use general fund revenues to pay them.

NOTES TO FINANCIAL STATEMENTS

For the Year Ended June 30, 1998

NOTE 1: SUMMARY OF SIGNIFICANT ACCOUNTING POLICIES, CONTINUED

Basis of Accounting - The accounting and financial reporting treatment applied to a fund is determined by its measurement focus. The governmental funds, including the General and Special Revenue funds, are accounted for using a current financial resources measurement focus. With this measurement focus, only current assets and current liabilities are generally included on the balance sheet. Operating statements of these funds present increases (revenues and other financing sources) and decreases (expenditures and other uses) in net current assets.

Governmental funds are maintained on the modified accrual basis of accounting wherein revenues are recognized in the accounting period in which they become available and measurable. Expenditures are recognized in the accounting period in which liability is incurred, if measurable.

Encumbrances - Encumbrance accounting, under which purchase orders are recorded in order to reserve that portion of the applicable appropriation, is not used by Jackson Council on the Aging, Inc., in its accounting practices.

<u>Other Financing Sources (Uses)</u> - Transfers between funds that are not expected to be repaid are accounted for as other financing sources (uses). Transfers between funds are recognized at the time of transfer.

Budget Policy - The Council follows these procedures in establishing the budgetary data reflected in these financial statements.

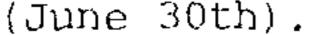
The Governor's Office of Elderly Affairs "GOEA" notifies the Council each year as to the funding levels for each program's grant award.

The Executive Director prepares a proposed budget based on the funding levels provided by GOEA and then submits the budget to the Board of Directors for approval.

The Board of Directors reviews and adopts the budget before June 30th of the current year for the next year.

The adopted budget is forwarded to the Governor's Office of Elderly Affairs for final approval.

All budgetary appropriations lapse at the end of each fiscal year



.*

NOTES TO FINANCIAL STATEMENTS

For the Year Ended June 30, 1998

NOTE 1: SUMMARY OF SIGNIFICANT ACCOUNTING POLICIES, CONTINUED

Budget Policy, continued -

The budget is prepared on a modified accrual basis, consistent with the basis of accounting, for comparability of budgeted and actual revenues and expenditures.

Budgeted amounts included in the accompanying financial statements include the original adopted budget amounts and all subsequent amendments. Actual amounts are compared to budgeted amounts periodically during the fiscal year as a management control device.

The Council may transfer funds between line items as often as required, but must obtain prior approval from the Governor's Office of Elderly Affairs for funds received under grants from this state agency.

Expenditures cannot legally exceed appropriations on an individual level.

Amounts were not budgeted for revenues and expenses for the utility assistance fund because they were not legally required and the amount of revenues to be received under this program could not be determined.

Total Columns of Combined Statements - Total columns on the combined statements are captioned "memorandum only" to indicate that they are presented only to help with financial analysis. Data in these columns do not present financial position, results of operations, or changes in financial position in conformity with generally accepted accounting principles. Neither is such data comparable to a consolidation. Interfund eliminations have not been made in the aggregation of this data.

Fixed Assets - All fixed assets are stated at historical cost or estimated historical cost, if actual historical cost is not available. Donated fixed assets are stated at their estimated fair market value on the date donated. No depreciation has been provided on general fixed assets.

Long-Term Liabilities - Long-term liabilities expected to be financed from governmental funds are accounted for in the General Long-Term Debt Account Group. Principal and interest payments on long-term liabilities are accounted for in the general fund because the Council intends to use general fund revenues to pay them.

13

.*

NOTES TO FINANCIAL STATEMENTS

For the Year Ended June 30, 1998

NOTE 1: SUMMARY OF SIGNIFICANT ACCOUNTING POLICIES, CONTINUED

<u>Compensated Absences</u> - Employees of Jackson Council on the Aging, Inc., earn from 12 to 21 days of annual leave each year with 10 days allowed to be carried over to the next calendar year, depending on their length of service and the employee's working status (full-time or part-time). Provided that funds are available, employees are compensated upon termination of employment for current-year accrued annual leave not to exceed 10 days. Employees earn up to 12 days of sick leave each year, and can carry over up to 60 days. Employees are not paid for accrued sick leave at termination. Although the employees' leave benefits have not been recognized and accrued at June 30, 1998, the amounts are not material to the financial statements.

Related Party Transactions - There were no related party transactions

during the fiscal year.

Prepaid Expenses - The prepaid expenses consist of:

Storage	\$ 50
Maintenance and support	1,573
Insurance	1,170
Total	\$ <u>2,793</u>

NOTE 2: FUNDING POLICIES AND SOURCES OF FUNDS

The Council receives its monies through various methods of funding. U.S.D.A. cash-in-lieu of commodities funds are provided through the Louisiana Governor's Office of Elderly Affairs to help offset raw food costs in Title III C-1 and C-2 programs. This program is funded under the units of service provided method. The Senior Center program and State Allocation (PCOA) funds are received as a monthly allocation of the total budget (grant) in advance of the actual expenditure. The Title III-B, C-1, C-2, and D programs are funded based on actual operating costs incurred.

The Council encourages and receives contributions from clients to help offset the costs of the Title III-B, C-1, and C-2 programs. Utility assistance funds are also provided by the Louisiana Association of Council on Aging to the Council under the Helping Hands, Stripper Well programs, Heating Help, and Louisiana Outreach Energy programs. All of the above mentioned funds, including any other miscellaneous income, are recorded as revenues when the cash is received because the Council cannot predict the timing and the amount of receipt.

NOTES TO FINANCIAL STATEMENTS

For the Year Ended June 30, 1998

NOTE 3: CASH

At June 30, 1998, the carrying amount of the Council's deposits was as follows: Payroll - checking \$ 99

Operating - checking 36,147Cash in banks \$ 36,246

All deposits were covered by federal depository insurance.

NOTE 4: RECEIVABLES

Grant Receivables at June 30, 1998, consisted of reimbursements for expenses incurred under the following program:

U. S. D. A. III-F Medicaid Total \$ 2,528 745 9,631 \$ 12,904

NOTE 5: IN-KIND CONTRIBUTIONS

The Council received various in-kind contributions during the year. These in-kind contributions have not been recorded in the financial statements as revenues, nor has the expenditure related to the use of the in-kind been recorded.

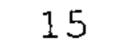
The primary in-kind contributions consisted of free rent for the administrative office, and wages and fringe benefits for volunteer workers.

NOTE 6: BOARD OF DIRECTOR'S COMPENSATION

The Board of Directors is a voluntary board; therefore, no compensation has been paid to any member. However, board members are reimbursed for out-of-town travel expenses incurred in accordance with the Council's regular personnel policy.

NOTE 7: LEASE COMMITMENTS

There are no lease commitments.



NOTES TO FINANCIAL STATEMENTS

For the Year Ended June 30, 1998

NOTE 8: INCOME TAX STATUS

The Council, a non-profit corporation, is exempt from federal income taxation under Section 501(c)(3) of the Internal Revenue Code.

NOTE 9: JUDGEMENTS, CLAIMS, AND SIMILAR CONTINGENCIES

There is no litigation pending against the council at June 30, 1998, nor is the Council aware of any unasserted claims.

NOTE 10: FEDERAL AWARD ROGRAMS

The Council receives revenues from various federal and state grant programs which are subject to final review and approval as to allowability of expenditures by the respective grantor agencies. These programs are audited in accordance with the Single Audit Act Amendments of 1996. Any settlements or expenses arising out of a final review are recognized in the period agreed upon by the agency and the Council. Also, it is management's opinion that any audits by the grantor agencies would not produce disallowed program costs and liabilities to such an extent that they would materially affect the Council's financial position.

NOTE 11: ECONOMIC DEPENDENCY

The Council receives the majority of its revenue from funds provided through grants administered by the Louisiana Governor's Office of Elderly Affairs. The grant amounts are appropriated each year by the federal and state governments. If significant budget cuts are made at the federal and/or state level, the amount of the funds the Council receives could be reduced significantly and have an adverse impact on its operations. Management is not aware of any actions that will adversely affect the amount of funds the Council will receive in the next fiscal year.

NOTE 12: INVENTORY

1

No inventory at June 30, 1998.

NOTES TO FINANCIAL STATEMENTS

For the Year Ended June 30, 1998

NOTE 13: PENSION PLAN

All employees of Jackson Council on the Aging, Inc. are members of the Social Security System. In addition to the employee contribution withheld at 7.65 percent of gross salary, the council contributes an equal amount to the Social Security System.

NOTE 14: POST RETIREMENT HEALTH CARE AND LIFE INSURANCE BENEFITS

Jackson Council on the Aging, Inc. had no retired employees at June 30, 1998.

NOTE 15: ESTIMATES

1.

The preparation of financial statements, in conformity with generally accepted accounting principles, requires management to make estimates and assumptions that affect certain reported amounts and disclosures. Accordingly, actual results could differ from those estimates.

NOTE 16: INTERFUND TRANSFERS

Operating transfers in and out are listed by fund for 1998:

Transferred In	C-1		Senior Center	US			ant/ pple. nior	General Fund	Total In
Title III B-			······································						
Supportive									
Services	\$	0	\$ 2,253	\$	0	\$	0	\$15,056	\$17,309
Title III C-1		0	8,486	18	,900	4	,500	3,990	35,876
Title III C-2		0	0		0		0	19,068	19,068
Title III D		0	0		0		0	1,310	1,316
General Fund:									-
Local		0	0		0		0	18,000	18,000
Transportation		<u>0</u>	0	-	0		0	0	0
Total Out	\$	0	\$ <u>10,739</u>	\$_18	900	\$_4	,500	\$57,430	\$91,569

NOTES TO FINANCIAL STATEMENTS

For the Year Ended June 30, 1998

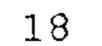
NOTE 17: RISK MANAGEMENT

- - - -

The Council is exposed to various risks of loss related to torts; thefts of, damage to, and destruction of assets; errors and omissions; injuries to employees; and natural disasters. The Council has purchased commercial insurance to cover or reduce the risk of loss that might arise should one of these incidents occur. No settlements were made during the year that exceeded the Council's insurance coverage.

NOTE 18: PREPAID EXPENSES

The Council has elected not to expense amounts paid for future services until those services are consumed to comply with the cost reimbursement terms of its grant agreements. The fund balances in the governmental fund types have been reserved for any prepaid expenses recorded in these funds to reflect the amount of fund balance not currently available for expenditure.



Saunders & Associates

Certified Public Accountants

P.O. Box 1406 • 630 East 17th • Ada, Oklahoma 74820 • (580) 436-5330/332-8548 • FAX: (580) 332-2272 E-mail www.sndrsgrp@chickasaw.com

INDEPENDENT AUDITOR'S REPORT ON COMPLIANCE AND ON INTERNAL CONTROL OVER FINANCIAL REPORTING BASED ON AN AUDIT OF FINANCIAL STATEMENTS PERFORMED IN ACCORDANCE WITH GOVERNMENT AUDITING STANDARDS

Board of Directors Jackson Council on the Aging, Inc. Jonesboro, Louisiana

We have audited the financial statements of Jackson Council on the Aging, Inc. as of and for the year ended June 30, 1998, and have issued our report thereon dated December 9, 1998, which was qualified due to the omission of the year 2000 disclosures that are required by Governmental Accounting Standards Board Technical Bulletin 98-1, *Disclosures About Year 2000 Issues.* We conducted our audit in accordance with generally accepted auditing standards and the standards applicable to financial audits contained in *Government Auditing Standards*, issued by the Comptroller General of the United States.

Compliance

As part of obtaining reasonable assurance about whether the organization's financial statements are free of material misstatement, we performed tests of its compliance with certain provisions of laws, regulations, contracts and grants, noncompliance with which could have a direct and material effect on the determination of financial statement amounts. However, providing an opinion on compliance with those provisions was not an objective of our audit and, accordingly, we do not express such an opinion. The results of our tests disclosed no instances of noncompliance that are required to be reported under *Government Auditing Standards*.

Internal Control Over Financial Reporting

In planning and performing our audit, we considered the organization's internal control over financial reporting in order to determine our auditing procedures for the purpose of expressing our opinion on the financial statements and not to provide assurance on the internal control over financial reporting. Our consideration of the internal control over financial reporting would not necessarily disclose all matters in the internal control over financial reporting that might be material weaknesses. A material weakness is a condition in which the design or operation of one or more of the internal control components does not reduce to a relatively low level the risk that misstatements in amounts that would be material in relation to the financial statements being audited may occur and not be detected within a timely period by employees in the normal course of performing their assigned functions. We noted no matters involving the internal control over financial

reporting and its operation that we consider to be material weaknesses.

However, we noted certain other matters involving the internal control over financial reporting that we have reported to management of the organization in a separate letter dated December 9, 1998.

Page 2

This report is intended for the information of management, federal awarding agencies and pass-through entities. However, this report is a matter of public record and its distribution is not limited.

Daunders & associates

SAUNDERS & ASSOCIATES Certified Public Accountant

December 9, 1998

.

1

SUPPLEMENTAL INFORMATION

•

_

SCHEDULE OF EXPENDITURES OF FEDERAL AWARDS

For the Year Ended June 30, 1998

Federal Grantor/Pass Through Grantor Name/ Program Name	Federal CFDA Number	Program Or Award Amount	Revenue Recognized	Expenditures
<u>United States Department of Health and</u> <u>Human Services:</u>				
Passed Through the Louisiana Governor's Office of Elderly Affairs - Special Programs for the Aging:				
Title III-B Supportive Services	93.633	\$ 20,577	\$ 20,577	\$ 20,577
Title III C-1 Congregate Meals	93.635	33,240	33,240	33,240
Title III C-2 Home Delivered Meals	93.635	27,610	27,610	27,610
Title III-D In-Home Services	93.641	1,578	1,578	1,578
Title III-F Disease Prevention	93.552	1,935	1,935	1,935
Total United States Department of Health				
and Human Services			84,940	84,940
United States Department of Agriculture: Passed Through Louisiana Governor's Office of Elderly Affairs - Food Distribution Program - Cash-In- Lieu-Of Commodities	10.550	18,050	18,050	18,050
	10.000	10,000		
TOTAL EXPENDITUES OF FEDERAL AWARDS			\$ <u>102,990</u>	\$ <u> </u>

* The accompanying notes are an integral part of the financial statements.

Page 1 of 2

. . . .-

· ···· —-

JACKSON COUNCIL ON THE AGING, INC. Jonesboro, Louisiana

.

.....

COMBINING BALANCE SHEET - SPECIAL REVENUE FUNDS

For the Year Ended June 30, 1998

	Si	itle III B upportive Services	•	Title III C-1 Congregate Meals	Title III C-2 Home Delivered Meals	-	Senior Center
<u>ASSETS</u> Cash Receivables Prepaid Expenses	\$	560 0 523	\$	3,887 0 405	\$ 3,396 0 278	\$	184 0 9
TOTAL ASSETS	\$	1,083	\$	4,292	\$ 3,674	\$_	193

LIABILITIES AND FUND EQUITY

.*

Liabilities:							
Accounts Payable	\$	382	\$	3,256	\$	2,746	\$ 21
Accrued Payrol!		646		956		857	159
Accrued Payroll Taxes	*****	55	-	80		71	 13
Total Liabilities		1,083		4,292		3,674	 193
Fund Equity:							
Fund Balances-Reserved For:							_
Utilities Assistance		0		0		0	0
Unreserved and Undesignated	<u></u>	0		0		0	 0
Total Fund Equity		0	<u></u>	0	** *	0	 0
TOTAL LIABILITIES AND							
FUND EQUITY	\$	1,083	\$	4,292	\$	3,674	\$ 193

* The accompanying notes are an integral part of the financial statements.

COMBINING BALANCE SHEET - SPECIAL REVENUE FUNDS

For the Year Ended June 30, 1997

ΛΟΟΓΤΟ	In	lle III D Home ervices	Title IIIF Disease Prevention	Utility Assistance	USDA	-	Total
<u>ASSETS</u> Cash Receivables Prepaid Expenses	\$	79 0 6	\$ (745) 745 0	\$ 5,200 0 0	\$ (2,593) 2,527 0	\$	9,968 3,272 1,221
TOTAL ASSETS	\$	85	\$ 0	\$ 5,200	\$ (66)	\$ _	14,461

LIABILITIES AND FUND EQUITY

1

.*

Page 2 of 2

.

LIADIIILIES.

Accounts Payable Accrued Payroll Accrued Payroll Taxes	\$ 24 56 5	\$	0 0 0	\$	0 0 0	\$0 0 0	\$	6,429 2,674 224
Total Liabilities	 85	--	0	<u> </u>	0	0	-	9,327
Fund Equity: Fund Balances-Reserved For: Utilities Assistance Unreserved and Undesignated	 0 0		0 0	_	5,200 0	0 (66)	_	5,200 (66)
Total Fund Equity	 0		0		5,200	(66)	_	5,134
TOTAL LIABILITIES AND FUND EQUITY	\$ 85	\$	0	\$_	5,200	\$(66)	\$_	14,461

* The accompanying notes are an integral part of the financial statements.

COMBINING STATEMENT OF REVENUES, EXPENDITURES AND CHANGES IN FUND BALANCE - ACTUAL - GENERAL FUND

For the Year Ended June 30, 1998

	Programs of the General Fund							
	PCOA							
	LOCAL	(ACT 735)	Total					
REVENUES			• • • • • • • • • •					
Intergovernmental	\$ O	\$ 11,779	\$ 11,779					
Public Support	25,378	0	25,378					
Miscellaneous	19,831	0	19,831					
Interest Income	836	0	836					
Rental/Lease	12,721	0	12,721					
Total Revenue	58,766	11,779	70,545					

<u>EXPENDITURES</u> Current:			
Salaries	0	0	0
Fringe	0	0	0
Travel	0	0	0
Operating Services	3,641	0	3,641
Operating Supplies	0	0	0
Other Costs	0	0	0
Capital Outlay	11,685	0	11,685
Utility Assistance	0	0	0
Total Expenditures	15,326	0	15,326
Excess (Deficiency) of Revenues Over Expenditures	43,440	11,779	55,219
OTHER FINANCING SOURCES (USES)			
Operating Transfers In	18,000	0	18,000
Operating Transfers Out	(45,651)	(11,779)	(57,430)
Total Other Financing Sources (Uses)	(27,651)	(11,779)	(39,430)
Excess (Deficiency) of Revenues and Other			
Sources Over Expenditures and Other Uses	15,789	0	15,789
Fund Balance, Beginning of Year	8,797	0	8,797

FUND BALANCE, END OF YEAR

.*



The accompanying notes are an integral part of the financial statements. *

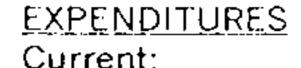
Page 1 of 3

JACKSON COUNCIL ON THE AGING, INC. Jonesboro, Louisiana

COMBINING STATEMENT OF REVENUES, EXPENDITURES AND CHANGES IN FUND BALANCE - SPECIAL REVENUE FUND

For the Year Ended June 30, 1998

	Ś	Title III B Supportive Services		Title III C-1 Congregate Meals		Title III C-2 Home Delivered Meals		Senior Center
<u>REVENUES</u>	_		-		_		-	
Intergovernmental	\$	40,470	\$	58,961	\$	65,458	\$	20,023
Public Support		2,206		10,559		8,611		247
Miscellaneous		0		0		0		0
Interest Income		0		0		0		0
Total Revenue	-	42,676	-	69,520	-	74,069	-	20,270



Current;				
Salaries	23,361	35,905	31,784	5,999
Fringe	2,116	3,205	2,805	466
Travel	1,518	897	4,303	0
Operating Services	14,795	21,330	16,246	2,307
Operating Supplies	2,639	3,068	2,284	415
Other Costs	15,381	40,235	35,107	333
Capital Outlay	175	756	608	11
Utility Assistance	0	0	0	0
Total Expenditures	59,985	105,396	93,137	9,531
Excess (Deficiency) of Revenues Over				
Expenditures	(17,309)	(35,876)	(19,068)	10,739
OTHER FINANCING SOURCES (USES)				
Operating Transfers In	17,309	35,876	19,068	0
Operating Transfers Out	O	0	0	(10,739)
Total Other Financing Sources (Uses)	17,309	35,876	19,068	(10,739)
Excess (Deficiency) of Revenues and Other				
Sources Over Expenditures and Other Uses	0	0	0	0
Fund Balance, Beginning of Year	0	0_	0	0
FUND BALANCE, END OF YEAR	\$ <u> 0 </u>	\$0	\$ <u> 0</u>	\$
	······································		-	

* The accompanying notes are an integral part of the financial statements.

Page 2 of 3

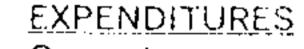
JACKSON COUNCIL ON THE AGING, INC. Jonesboro, Louisiana

COMBINING STATEMENT OF REVENUES, EXPENDITURES AND CHANGES IN FUND BALANCE · SPECIAL REVENUE FUND

For the Year Ended June 30, 1998

.

		Miscell- aneous Grant		Title IIID In-Home Services	Title IIIF Disease Prevention	Utilities Assistance
REVENUES	-		-			
Intergovernmental	\$	4,500	\$	1,856	\$ 2,276	\$ 0
Public Support		0		0	0	1,785
Miscellaneous		0		0	0	0
Interest Income		0		0	0	0
Total Revenue		4,500	-	1,856	2,276	1,785



. *

.

Current:				
Salaries	0	2,025	0	· O
Fringe	0	191	0	0
Travel	0	432	0	0
Operating Services	0	373	2,276	0
Operating Supplies	0	60	0	0
Other Costs	0	88	0	0
Capital Outlay	0	3	0	0
Utility Assistance	0	0	0	2,450
Total Expenditures	0	3,172	2,276	2,450
Excess (Deficiency) of Revenues Over				
Expenditures	4,500	(1,316)	0	(665)
OTHER FINANCING SOURCES (USES)				
Operating Transfers In	0	1,316	0	0
Operating Transfers Out	(4,500	,	0	0
Total Other Financing Sources (Uses)	(4,500	<u></u>	0	0
Excess (Deficiency) of Revenues and Other				
Sources Over Expenditures and Other Uses	0	0	0	(665)
Fund Balance, Beginning of Year	0	0	0	5,865
FUND BALANCE, END OF YEAR	\$ <u> 0</u>	\$0	\$0	\$ 5,200

* The accompanying notes are an integral part of the financial statements.

26


SCHEDULE OF PROGRAM EXPENDITURES - BUDGET VS. ACTUAL - CONTRACTS AND GRANTS PROVIDED THROUGH THE LOUISIANA GOVERNOR'S OFFICE OF ELDERLY AFFAIRS

For the Year Ended June 30, 1998

		Budget	_	Actual		Actual Over (Under) Budget
<u>Title III B Supportive Services</u>	¢	22 041	¢	22 261	¢	(520)
Salaries	\$	23,941 2,133	\$	23,361 2,116	\$	(580) (17)
Fringe		1,472		1,518		46
Travel Operations Completes		15,459		14,795		(664)
Operating Services		2,447		2,639		192
Operating Supplies		•		•		(812)
Other Costs		16,193		15,381		• •
Capital Outlay		236		<u> </u>		(1, 806)
Subtotal Title III B		61,881		59,985		(1,896)
Transfers In From:		(10000)				1 770
General Fund		(16,832)		(15,056)		1,776
Senior Center	•••	(2,534)	~ •	(2,253)	م –	281
TOTAL TITLE III B	\$ _	42,515	\$	42,676	՝≯_	161
<u>Title III C-1 Congregate Meals</u>	r.	25 570	¢.	25.005	¢	335
Salaries	\$	35,570	\$	35,905	\$	
Fringe		3,173		3,205		32
Travel		724		897		173
Operating Services		21,429		21,330		(99) 516
Operating Supplies		2,552		3,068		516
Other Costs		40,263		40,235		(28)
Capital Outlay		996		756	•	(240)
Subtotal Title III C-1		104,707		105,396		689
Transfers In From:				(10.000)		(10 057)
USDA		(5,843)		(18,900)		(13,057)
Miscellarieous		(4,500)		(4,500)		0
Senior Center		(8,297)		(8,486)		(189)
PCOA		(4,606)		0		4,606
General Fund	_	(12,500)		(3,990)		8,510
TOTAL TITLE III C-1	\$_	68,961	\$	69,520	\$_	559
Title III C-2 Home Delivered Meals	*	21 760	æ	21 204	æ	24
Salaries	\$	31,760	\$	31,784	\$	24
Fringe		2,833		2,805		(28)
Travel		3,762		4,303		541
Operating Services		15,973		16,246		273
Operating Supplies		1,974		2,284		310
Other Costs		35,933		35,107		(826)
Capital Outlay		805	_	608		(197)
Subtotal Title III C-2		93,040		93,137		97
Transfers in From:		(1		~		10 200
USDA		(12,302)		0 (8.605)		12,302 (8,605)
		()				ראינוא א ד

General Fund PCOA TOTAL TITLE III C-2

.....



* The accompanying notes are an integral part of the financial statements.

Page 2 of 3

JACKSON COUNCIL ON AGING INC. Jonesboro, Louisiana

SCHEDULE OF PROGRAM EXPENDITURES - BUDGET VS. ACTUAL - CONTRACTS AND GRANTS PROVIDED THROUGH FRE LOUISIANA GOVERNOR'S OFFICE OF ELDERLY AFFAIRS

For the Year Ended June 30, 1998

<u>Senior Center</u>		Budget		Actual		Actual Over (Under) Budget
Salaries	\$	5,911	\$	5,999	\$	88
Fringe	•	459	Ŧ	466	¥	7
Travel		0		0		0
Operating Services		2,322		2,307		(15)
Operating Supplies		380		415		35
Other Costs		370		333		(37)
Capital Outlay		0		11		11
Subtotal Senior Center		9,442	<u></u>	9,531	•	89
Transfers Out To:		<i>o</i> , , , , <u>c</u>		2,001		
Title III B		2,534		2,253		(281)
Title III C-1		8,297		8,486		189
TOTAL SENIOR CENTER	\$	20,273	\$	20,270	\$ -	(3)
	* 🖴		Ť ==		* ⊭	<u> </u>
Title III D In Home Services						
Salaries	\$	2,036	\$	2,025	\$	(11)
Fringe	*	181	Ŧ	191	¥	10
Travel		367		432		65
Operating Services		333		373		40
Operating Supplies		47		60		13
Other Costs		82		88		6
Capital Outlay		3		3		ŏ
Subtotal Title III D		3,049	_	3,172	-	123
Transfers In From:		5,049		5,172		120
PCOA		(1 102)		(1.216)		(123)
Service Center		(1,193)		(1,316)		(123)
TOTAL TITLE III D	¢	1,856	\$	1,856	¢	
	₽	1,000	° ≕	1,000	≁ ==	
<u>Miscellaneous Grant</u>						
Transfers Out To:	<i>*</i>	4 500	•	4 5 6 6	•	0
Title III C-1	\$	4,500	\$	4,500	\$	0
Title III F	·		<u>~</u> –	0	<u> </u>	0
TOTAL MISCELLANEOUS GRANT	⇒_	4,500	\$_	4,500	\$ 🚎	<u> </u>
<u>USDA</u> Transfers Out To: Title III C-1	¢	5,843	\$	18,900	\$	13,057
Title III C-2	Ψ	12,302	Ψ	10,500	Ψ	(12,302)
	¢	18,145	\$	18,900	\$	755
TOTAL USDA	⊅	10,140	φ ≖=	10,900	₽⊨	

* The accompanying notes are an integral part of the financial statements.

29

--

····--



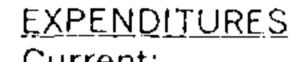
Page 3 of 3

JACKSON COUNCIL ON THE AGING, INC. Jonesboro, Louisiana

COMBINING STATEMENT OF REVENUES, EXPENDITURES AND CHANGES IN FUND BALANCE - SPECIAL REVENUE FUND

For the Year Ended June 30, 1998

	USDA	Total
REVENUES		
Intergovernmental	\$ 18,049	\$ 211,593
Public Support	0	23,408
Miscellaneous	0	0
Interest Income	0	0
Total Revenue	18,049	235,001



Current:		
Salaries	0	99,074
Fringe	0	8,783
Travel	0	7,150
Operating Services	0	57,327
Operating Supplies	0	8,466
Other Costs	0	91,144
Capital Outlay	0	1,553
Utility Assistance	0	2,450
Total Expenditures	0	275,947
Excess (Deficiency) of Revenues Over		
Expenditures	18,049	(40,946)
OTHER FINANCING SOURCES (USES)		
Operating Transfers In	0	73,569
Operating Transfers Out	(18,900)	(34,139)
Total Other Financing Sources (Uses)	(18,900)	39,430
Excess (Deficiency) of Revenues and Other		
Sources Over Expenditures and Other Uses	(851)	(1,516)
Fund Balance, Beginning of Year	785	6,650
FUND BALANCE, END OF YEAR	\$(66)	\$ <u> </u>

* The accompanying notes are an integral part of the financial statements.

27

- - . . .

.*

- -- - - -- -- ---



.

. -

. .

_---- · ·

-- - - . .

Page 2 of 3

JACKSON COUNCIL ON AGING, INC. Jonesboro, Louisiana

SCHEDULE OF PROGRAM EXPENDITURES - BUDGET VS. ACTUAL - CONTRACTS AND GRANTS PROVIDED THROUGH THE LOUISIANA GOVERNOR'S OFFICE OF ELDERLY AFFAIRS

For the Year Ended June 30, 1998

		Budget		Actual	-	Actual Over (Under) Budget
<u>Senior Center</u> Salaries	\$	5,911	\$	5,999	\$	88
Fringe	4	459	Ψ	466	Ψ	7
Travel		0		0		Ó
Operating Services		2,322		2,307		(15)
Operating Supplies		380		415		35
Other Costs		370		333		(37)
Capital Outlay		0		11		11
Subtotal Senior Center		9,442	•	9,531	_	89
Transfers Out To:		<i>b</i> , <u></u>		0,001		
Title III B		2,534		2,253		
Title III C-1		8,297		8,486		189
TOTAL SENIOR CENTER	\$	20,273	\$	20,270	\$ -	(3)
			' =	<u></u>	'=	<u></u>
Title III D In-Home Services						
Salaries	\$	2,036	\$	2,025	\$	(11)
Fringe	*	181	Ŧ	191	Ŧ	10
Travel		367		432		65
Operating Services		333		373		40
Operating Supplies		47		60		13
Other Costs		82		88		6
Capital Outlay		3		3		Ō
Subtotal Title III D	-	3,049	-	3,172	•	123
Transfers In From:		0,010		0,172		1
POCA		(1,193)		(1,316)		(123)
Senior Center		0		(1,010)		0
TOTAL TITLE III D	\$	1,856	\$ -	1,856	\$	<u>0</u>
	* <u></u>		¥ ==	1,000	¥ =	
Miscellaneous Grant						
Transfers Out To:						
Title III C-1		4,500		4,500		0
Title III F		0		0		õ
TOTAL MISCELLANEOUS GRANT	\$	4,500	\$	4,500	\$	<u>0</u>
	Ψ=		¥ .	1,000	* ==	
USDA						
Transfers Out To:						
Title III C-1	\$	5,843	\$	18,900	\$	13,057
Title III C-2	Ψ	12,302	Ψ	0,000	Ψ	(12,302)
TOTAL USDA	¢ —	18,145	\$	18,900	\$	755
	Ψ_		Ψ ==		* =	

* The accompanying notes are an integral part of the financial statements.

29

.

- --- -

.

- --

\$ 18900 \$ 755

Page 3 of 3

JACKSON COUNCIL ON AGING, INC. Jonesboro, Louisiana

. ..

SCHEDULE OF PROGRAM EXPENDITURES - BUDGET VS. ACTUAL - CONTRACTS AND GRANTS PROVIDED THROUGH THE LOUISIANA GOVERNOR'S OFFICE OF ELDERLY AFFAIRS

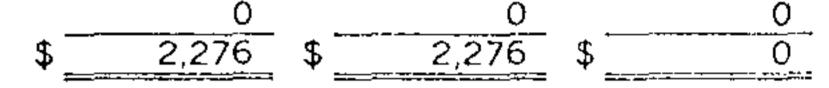
For the Year Ended June 30, 1998

Title 1115 Disease Provention	-	Budget		Actual	-	Actual Over (Under) Budget
Title III F Disease Prevention	•	•	•	•	•	-
Salaries	\$	0	\$	0	\$	0
Fringe		0		0		0
Travel		0		0		0
Operating Services		2,276		2,276		0
Operating Supplies		0		0		0
Other Costs		0		0		0
Capital Outlay		0		0		0
Subtotal Title III F		2,276		2,276		0
Transfers In From:						
· · · · · · ·				_		-

Miscellaneous Grant TOTAL TITLE III F

.1

_ _ _ __.



* The accompanying notes are an integral part of the financial statements.

•

. ..

. .. -- -

•

· · · · ···---

*

SCHEDULE OF PRIORITY SERVICES -TITLE III, PART B - GRANT FOR SUPPORTIVE SERVICES

For the Year Ended June 30, 1998

Access (30%):	Assisted Transportation Case Management Transportation Information and Assistance Outreach	\$ 5,159 3,209 22,254 960 0	-	
	Total Access Expense		\$31,582	78.03%
In-Home (15%):	Homemaker Chore Telephoning Visiting Adult/Daycare/Health Personal Care	3,085 0 1,112 0 0 19,429		
	Total In-Home Expenses		23,626	58.37%
Legal (5%): l	Legal Assistance		0	0.00%
Non-Priority Servio	ces		4,777	
Total Title III B - S	upportive Services Expenditures		59,985	
Less: Participant Other Loca Transfer li	al Funds		(2,200) (15,058) (2,253)	
	Original Grant Award Net of Transfer of Contract Allotments		\$ 40,474	

* The accompanying notes are an integral part of the financial statements.

31

-- -- · ·

COMPARATIVE STATEMENT OF GENERAL FIXED ASSETS AND CHANGES IN GENERAL FIXED ASSETS

For the Year Ended June 30, 1998

	-	Balance June 30, 1997	-	Additions	Deletions	_	Balance June 30, 1998
<u>GENERAL FIXED ASSETS AT COST</u> Vehicles Office Furniture and Equipment	\$	51,872 56,720	\$	321 11,265	\$ 0 3,370	\$	52,193 64,615
TOTAL GENERAL FIXED ASSETS	\$_	108,592	\$	11,586	\$ 3,370	\$_	116,808
<u>INVESTMENT IN GENERAL FIXED ASSETS</u> Property Acquired Prior to July 1, 1985 **	\$	8,078	\$	0	\$ 3,370	\$	4,708

Property Acquired After July 1, 1985

.

- - -

Title III D In Home Services	88	0	0	88
		U	0	
General Fund	42,852	11,586	0	54,438
Title III C-1	5,439	0	0	5,439
Title III C-2	10,307	0	0	10,307
Title B Supportive Services	5,208	0	0	5,208
Senior Center	6,165	0	0	6,165
Title III G	538	0	0	538
Transportation Department	22,422	0	0	22,422
Title III F	2,995	0	0	2,995
Miscellaneous Grant	4,500	0	0	4,500

TOTAL INVESTMENT IN GENERAL FIXED ASSETS

\$	108,592	\$_	11,586	\$_	3,370	\$_	116,808	
----	---------	-----	--------	-----	-------	-----	---------	--

- ** Records reflecting sources from which assets were acquired were not maintained prior to July 1, 1985.
- * The accompanying notes are an integral part of the financial statements.

STATUS OF PRIOR AUDIT FINDINGS

June 30, 1998

COMPLIANCE

97-1 1099's

_ _ _ _ _ _ _ _ _ _ _ _ _ _ _ _ _ _

<u>Condition</u>: During the audit, it was determined that 1099's were not prepared and provided to contract labor for the year ended December 31, 1996.

Current Status: This finding can be cleared.

INTERNAL CONTROL

97-2 ANNUAL LEAVE REQUEST

<u>Condition</u>: The Executive Director approves her own annual leave request.

Current Status: This finding can be cleared.

* The accompanying notes are an integral part of the financial statements.



.*

JACKSON COUNCIL ON THE AGING, INC. Jonesboro, Louisiana

SCHEDULE OF FINDINGS AND QUESTIONED COSTS

For the Year Ended June 30, 1998

There were no findings or questioned costs in this audit period.

* The accompanying notes are an integral part of the financial statements. 34

Memorandum of Suggestions on Accounting Procedures and System of Internal Controls

> Jackson Council on the Aging, Inc. Jonesboro, Louisiana

For the Year Ended June 30, 1998

Contact Person G. B. SAUNDERS

December 9, 1998

SAUNDERS & ASSOCIATES Certified Public Accountants 630 East 17th Street P. O. Box 1406 Ada, Oklahoma 74820 (580) 436-5330 FAX: (580) 332-2272

-- ----

- ...

Saunders & Associates

Certified Public Accountants

P.O. Box 1406 • 630 East 17th • Ada, Oklahoma 74820 • (580) 436-5330/332-8548 • FAX: (580) 332-2272 E-mail www.sndrsgrp@chickasaw.com

Board of Directors Jackson Council on the Aging, Inc. Jonesboro, Louisiana

The accompanying Management Letter includes suggestions for improvement of accounting procedures and internal accounting controls that came to our attention as a result of our examination of the financial statements of the Jackson Council on the Aging, Inc., Jonesboro, Louisiana, for the year ended June 30, 1998. The matters discussed herein were considered by us during our examination and do not modify the opinion expressed in our auditor's report dated December 9, 1998 on such financial statements.

In accordance with generally accepted auditing standards we made a review of the Jackson Council on the Aging, Inc.'s system of internal accounting controls for the purpose of providing a basis for reliance thereon, in determining the nature, timing and extent of substantive testing of the June 30, 1998 financial statements. While certain matters that came to our attention during the review are presented in the accompanying Management Letter for the consideration of the Board, our review did not encompass all control procedures and techniques and was not designed for the purpose of making detailed recommendations.

The accompanying Management Letter also includes comments and suggestions with respect to other financial and administrative matters that came to our attention during the course of our examination. These matters are offered as constructive suggestions for the consideration of management as part of the ongoing process of modifying and improving accounting control and other financial and administrative practices and procedures.

The Management Letter is intended solely for the benefit of management and the board of directors, and is not to be used for any other purpose.

We wish to express our appreciation for the courtesies and cooperation extended to our representatives during the course of their work. We would be pleased to discuss these suggestions and comments in greater detail or otherwise assist in their implementation.

Sincerely,

Saunders + associatio SAUNDERS & ASSOCIATES

Certified Public Accountants

December 9, 1998

35

· · - -

• •

MANAGEMENT LETTER

June 30, 1998

1. SOFTWARE AND HARDWARE YEAR 2000 COMPLIANCE (Y2K)

<u>Criteria</u>: It is your responsibility to safeguard your assets and account for and document your financial and programmatic activities and produce accurate and timely financial statements and programmatic reports.

<u>Condition</u>: It appears that Jackson Council on the Aging, Inc. has discussed the Y2K compliance issues within management, however, during our examination we could not confirm that you had addressed all of your systems for Y2K compliance or developed a contingency plan.

Cause/Effect: Should you have any systems fail due to Y2K's noncompliance, you could potentially lose the ability to produce timely and accurate programmatic and financial information as well as lose control over your assets.

<u>Recommendation</u>: SAUNDERS & ASSOCIATES strongly recommends that Jackson Council on the Aging, Inc. review all software programs and hardware to ensure that they are Y2K compliant. Priorities should be placed on account systems and any other system that utilizes dates or are date sensitive. You should especially ensure any data base you control or have access to is Y2K compliant. You should also assess the effect of Y2K on major grantors, vendors, service providers, bankers and other third-party organizations, and how non-compliance could possibly effect you. You should consider developing a Y2K contingency plan.

2. TRAVEL ADVANCES

<u>Criteria</u>: It is the responsibility of management to safeguard assets and to ensure all expenditures are necessary.

<u>Condition</u>: During a review of travel advances, we noted one instance where an employee was given an advance for travel expenses and did not return unused portion in a timely manner.

<u>Cause/Effect</u>: An employee who is given an advance to cover travel and related expenses could potentially fail to return unused portion of the advance timely.

Recommendation: SAUNDERS & ASSOCIATES recommends that all advances

to employees be accounted for as an employee receivable. When employee returns, an expense statement with receipts should be completed and approved by Board members. All expense statements should be submitted in a timely manner, (i.e. 30 days).

3. OUTSTANDING CHECKS

. .

-- - -

<u>Createria</u>: It is the responsibility of management to periodically review any checks which are shown as outstanding for a prolonged period on the bank reconciliation.

<u>Condition</u>: During a review of the organization's cash accounts of June 30, 1998, we found that there were 7 checks totaling \$621.70 that had been outstanding for a prolonged period (i.e. over 6 months).

<u>Cause/Effect</u>: This could subsequently cause cash account balances to be misstated.

Recommendation: SAUNDERS & ASSOCIATES recommends that all checks outstanding for an unusual amount of time be investigated and written off as appropriate.

37