

TERREBONNE PARISH SCHOOL BOARD HOUMA, LOUISIANA

Comprehensive Annual Report

Year Ended June 30, 1997

Under provisions of state law, this report is a public document. A copy of the report has been submitted to the audited, or reviewed, entity and other appropriate public officials. The report is available for public inspection at the Baton Rouge office of the Legislative Auditor and, where appropriate, at the office che parish clerk of court se Date 2-18-98

TERREBONNE PARISH SCHOOL BOARD HOUMA, LOUISIANA

.

Comprehensive Annual Report

Year Ended June 30, 1997

TERREBONNE PARISH SCHOOL BOARD HOUMA, LOUISIANA

June 30, 1997

TABLE OF CONTENTS


	<u>Exhibit</u>	Page <u>No.</u>
INTRODUCTORY SECTION		
Officials and Members of the School Board Organization Chart	-	v vi
FINANCIAL SECTION		
Independent Auditor's Report	-	1-1
General Purpose Financial Statements:		
Combined Balance Sheet - All Fund Types and Account Group	1	1-3
Combined Statement of Revenues, Expenditures and Changes in Fund Balances - All Governmental Fund Types	2	1-5
Combined Statement of Revenues, Expenditures and Changes in Fund Balances - Budget and Actual - General and Special Revenue Funds	3	1-7
Combined Statement of Revenues, Expenditures and Changes in Fund Balances - Budget and Actual - Debt Service and Capital Projects Funds	4	1-9
Combined Statement of Revenues, Expenses, and Changes in Retained Earnings - All Proprietary Fund Types	5	1-10
Combined Statement of Cash Flows - All Proprietary Fund	6	1-11

TABLE OF CONTENTS (Continued)

	<u>Exhibit</u>	Page <u>No.</u>
Notes to Financial Statements	7	1-12
Supplementary Information:	<u>Statement</u>	
Combining Fund Statements: Special Revenue Fund Type:	-	2-1
Combining Balance Sheet: All Special Revenue Funds Federal Funds	A-1 A-2	2-9 2-11
State Funds Local Funds	A-3 A-4	2-13 2-15
Combining Statement of Revenues, Expenditures and		
Changes in Fund Balance: All Special Revenue Funds Federal Funds State Funds Local Funds	A-5 A-6 A-7 A-8	2-16 2-18 2-20 2-22
Proprietary Fund Type - Internal Service Funds: Combining Balance Sheet	- B-1	2-23 2-24
Combining Statement of Revenues, Expenses and Changes in Retained Earnings Combining Statement of Cash Flows	B-2 B-3	2-25 2-26
Fiduciary Fund Type - Agency Funds: Combining Balance Sheet - Agency Funds	- C-1	2-27 2-28
Combining Statement of Changes in Assets and Liabilities - Agency Funds	C-2	2-29
Combining Statement of Changes in Asset Balances - School Activity Accounts	C-3	2-30
Schedule of Compensation Paid Board Members	1	2-31

TABLE OF CONTENTS (Continued)

	<u>Schedule</u>	Page <u>No.</u>
SUPPLEMENTARY FINANCIAL REPORTS SECTION		
Schedule of Expenditures of Federal Awards		3-1
Schedule of Findings and Questioned Costs		3-7
Report on Compliance and on Internal Control over Financial Reporting Based on an Audit of Financial Statements Performed in Accordance with Government Auditing Standards		3-9
Report on Compliance with Requirements Applicable to Each Major Program and Internal Control over Compliance in Accordance with OMB Circular A-133		3-11



TERREBONNE PARISH SCHOOL BOARD HOUMA, LOUISIANA

June 30, 1997

SCHOOL BOARD MEMBERS

Mr. Roland Henry, Jr., President

Mr. Donald Verret, Vice-President

Rev. Arthur V. Verrett, Jr.
Mr. Donald "Don" Duplantis
Mr. Clark J. Bonvillain
Mr. Michael McIntire
Mr. Hayes Badeaux, Jr.
Mr. Roger Dale DeHart
Mr. Charlie Vandercook
Mr. Rickie Pitre
Mr. Todd A. Pellegrin
Mrs. Frances Modisette
Mr. Nelson Kramer, Jr.

<u>OFFICIALS</u>

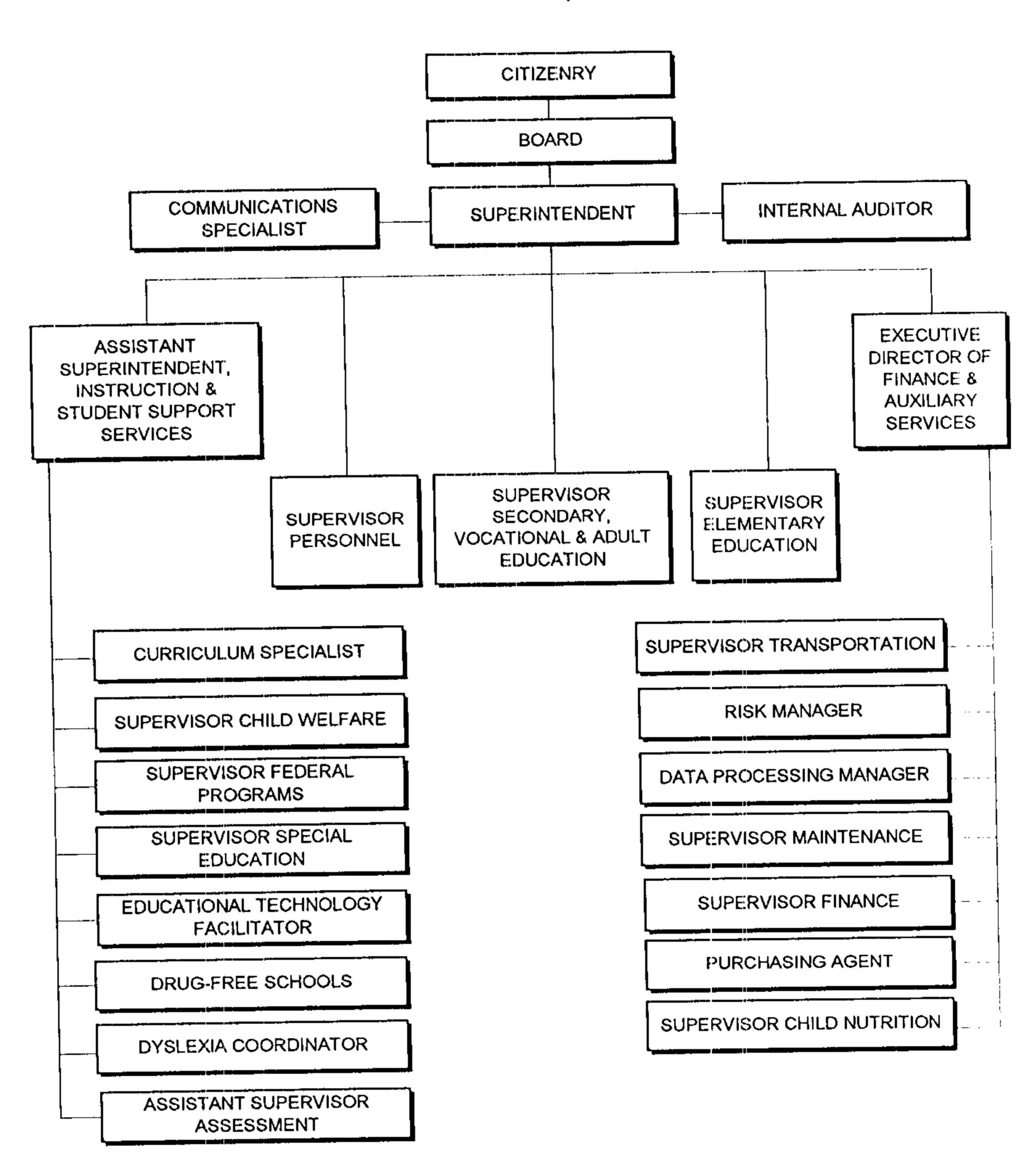
Dr. Frank D. Fudesco Superintendent

Mr. James Charles
Assistant Superintendent,
Instruction & Student Support Services

Mr. Harris Henry Executive Director of Finance & Auxiliary Services

TERREBONNE PARISH PUBLIC SCHOOLS CONDENSED TABLE OF ORGANIZATION

June 30, 1997



FINANCIAL SECTION

833 LITTLE BAYOU BLACK
P. O. BOX 3695
HOUMA, LOUISIANA 70361-3695
TELEPHONE (504) 851-0883
FAX (504) 851-3014
email mdbcpa@cajun.net

Bergeron & Lanaux

--- CERTIFIED PUBLIC ACCOUNTANTS --A Professional Corporation

CLAUDE E. BERGERON, CPA
THOMAS J. LANAUX, CPA
MICHAEL D. BERGERON, CPA

INDEPENDENT AUDITOR'S REPORT

To the Terrebonne Parish School Board Houma, Louisiana

We have audited the accompanying general purpose financial statements of the Terrebonne Parish School Board as of and for the year ended June 30, 1997, as listed in the accompanying table of contents. These general purpose financial statements are the responsibility of the Terrebonne Parish School System's management. Our responsibility is to express an opinion on these general purpose financial statements based on our audit.

Except as disclosed in the next paragraph, we conducted our audit in accordance with generally accepted auditing standards, <u>Government Auditing Standards</u>, issued by the Comptroller General of the United States. Those standards require that we plan and perform the audit to obtain reasonable assurance about whether the general purpose financial statements are free of material misstatement. An audit includes examining, on a test basis, evidence supporting the amounts and disclosures in the general purpose financial statements. An audit also includes assessing the accounting principles used and significant estimates made by management, as well as evaluating the overall financial statement presentation. We believe that our audit provides a reasonable basis for our opinion.

As described in Note 1(g) and Note 8 to the financial statements, the School Board established the General Fixed Asset Account Group to account for fixed assets used in the governmental fund type operations. During the prior fiscal year, the School Board completed a physical inventory listing of land and improvements, buildings, furniture and equipment, and vehicles. The School Board is also in the process of establishing a system of internal controls over fixed assets, but at this time, sufficient controls are not in place to enable us to efficiently audit furniture and equipment presented in the General Fixed Asset Account Group.

As discussed in Note 1(g) and Note 8 to the financial statements, the School Board has reported buildings in the General Fixed Asset Account Group at insured values rather than at historical cost as required under generally accepted accounting principles. The effects of this departure on the financial statements cannot be reasonably determined.

In our opinion, except for the effects of any adjustments that might have resulted if the scope of our examination had not been limited by our inability to obtain sufficient evidence regarding the completeness and valuation of furniture and equipment, and if buildings were valued at historical cost, the general purpose financial statements referred to in the first paragraph present fairly, in all material respects, the financial position of the Terrebonne Parish School Board as of June 30, 1997, and the results of its operations and cash flows of its proprietary fund types for the year then ended in conformity with generally accepted accounting principles.

In accordance with <u>Government Auditing Standards</u>, we have also issued a report dated November 18, 1997, on our consideration of the Terrebonne Parish School Board's internal control over financial reporting and our tests of its compliance with certain provisions of laws, regulations, contracts and grants.

Our audit was performed for the purpose of forming an opinion on the general purpose financial statements of the Terrebonne Parish School Board, taken as a whole. The combining and individual fund and account group financial statements and schedules listed under the Supplementary Information Section in the table of contents are presented for purposes of additional analysis and are not a required part of the general purpose financial statements of the Terrebonne Parish School Board. Also, the accompanying schedule of expenditures of federal awards is presented for purposes of additional analysis as required by U. S. Office of Management and Budget Circular A-133, "Audits of States, Local Governments, and Non-Profit Organizations," and is not a required part of the general-purpose financial statements. Such information has been subjected to the auditing procedures applied in the audit of the general purpose financial statements and, in our opinion, is fairly stated in all material respects in relation to the general purpose financial statements taken as a whole.

Bergeron & Lanary

November 18, 1997

		Accour Group				idomossa advisa
	Ge	eneral Fixed	Gene	ral	(1	Memorandum Only)
	Asset	Account Group	Long-Terr			Total
ASSETS	· — — — — — — — — — — — — — — — — — — —		·Y			
Cash	\$	-	\$	_	\$	24,069,278
Cash with fiscal agents		-		-		47,386
Investments - at cost		-		-		80,562
Receivables:						·
Ad valorem tax		-		_		7,925
Sales and use tax		-		-		2,358,874
Rentals, leases and royalties		-		-		102,348
Other receivables		-		-		66,365
Due from other funds		-		-		4,958,577
Due from other governmental units:						•
State Department of Education		-		-		1,866,715
United States Department of						•
Education		-		-		54,796
Other units		-		•		406,030
Deposits		-		-		245
Inventory, at cost		-		-		275,887
Prepaid expenses		-		-		366,577
Fixed Assets (net of \$111,134						
accumulated depreciation)		160,906,676		-		161,250,034
Amount available in Debt Service Funds		-	430	,010		430,010
Amount to be provided for retirement						
of general long-term debt		-	14,957	,843		14,957,843
Amount to be provided for payment						
of judgments	P =	·	838	,529		838,529
Total assets	\$	160,906,676	\$ 16,226	,382	\$	212,137,981

COMBINED BALANCE SHEET ALL FUND TYPES AND ACCOUNT GROUP, CONTINUED Terrebonne Parish School Board

June 30, 1997

	Yotal liabilities and fund equity		Total fund equity	Undesignated	Technology	Instructional programs	Capital contracts	Subsequent year's expenditures		Designated:	Unreserved:	Technology	Debt service	Deposits	Capital contracts	cimproyee compensation		Spino Final	Advance to Assessment	Reserved	Fund balance:	Undesignated	Designated for insurance	Designated for uninsured losses	Unreserved:	Retained earnings:	Investment in General Fixed Assets	Contributed capital	FUND EQUITY		Total liabilities	Estimated liability for judgments	Capital leases payable	General obligation bonds payable	Accrued compensated absences	Matured bonds/interest payable	Other Habilities	Deferred revenues	Due to other governments	Due to other funds	region deductions payable	Double demptoyee benefits	Approved equality	Account relation	Accounts payable	(LABITATION		
	\$ 18,060,389	4,040,07	4 945 270	2 755 76	•	•	•				•	6, 1,	٠	*		•	216,873				•									10,010,018	13166					4	A . 4	.		368	6 65	2,195	9,509,	\$ 368,		General		
II N	φ ••		기 ⁻ 	•								Ş	2	8			73						·			•	•	•			취 ' 	•	•	•	•	, 6	Ĉ.	708	• :	2	8	173	175	271 \$] 			
A h	9.816.405	3,061,1/6	723,704	100,001	000,381	1 2 7 7 7 7 7 7 7 7 7 7 7 7 7 7 7 7 7 7	101 636	276.932			7,103			10, 10	346 490	76.450														6,155,229		,	,	•			756'14	2 2 2 2	5,500	4 590 663	• !	176.120	•	1,338,279		Revenues	Special	Governmental Fun
72,300	306 667	430,010					•	•			,	430,010	•				•												•	2,386					2,38	•							•	•		Service	Debt	<u>1</u>
	•		, 											,																 	 				ŏ								•					
33,460		798,182			•	675,013					•		,	123,169		,					•									95,278	•												97,00	OF 178	Colocia	Project	Carrie	
389,246		373,946	•	•	•	•										•				(4.700)	72 750	•	•		1		376,729			15.300						57:	•	•				•	¥ 14,727	•	Fund	Enterprise		פ
\$ 4,359,845		1.584.385	•	•							•	•	•	•	•	•					007,007,1	171,064	, , , , , , , , , , , , , , , , , , ,				•		2,7,0,400	,		•	•	•	, ,,,,,	11 26	•	•	•	•	2,613,887		7 \$ 150,192		Service Funds	Internal	Fund Types	Proprietary
\$ 1,053,182		. .	•	•		•						•	•							•	•	•			•				1,000,102						.,000	•		• '	•		.7		•		Ę	Agency	Fund Type	Fiduciary
\$ 160,906,676	190,306,076		•			•	•			•	•	•	1		ı	•						•			160,906,676	•			 -		•	•	•		•	-	•		•	•		•	.		Asset Account Group	General Fixed		•
\$ 16,226,382									1	•		•	•	•	•					•									16,226,382	838,529	1,175	10,355,000	5,031,678	•	•	•	•	•		•		•	•	Man History		General	Group	
\$ 212,137,981	172,699,745	5,448,965	986,551	1,142,309	776,648	276,932			, i w	7 103	371 176	1 8	469,661	76,450	216,873					0 783)	1 286 208	298 177			160,906,676	376 729			39,438,236	838,529	1.175		5,031,678	2,386	1,069,534	49,790	5,275	4,958,577	665,190	4,985,180	9,509,175	\$ 1,966,747		iotal	1 0	(Memorandum	*	

See accompanying notes to combined financial statements.

COMBINED STATEMENT OF REVENUES, EXPENDITURES, AND CHANGES IN FUND BALANCES - ALL GOVERNMENTAL FUND TYPES

Terrebonne Parish School Board For the Year Ended June 30, 1997

	General	Special Revenue	Debt Service	Capital Projects	(Memorandur Only) Total
<u>VENUES</u>					
Local sources:	\$ 0.670.400	•	• 0.757.000	•	# E 400 404
Ad valorem tax	\$ 2,672,192	\$ -	\$ 2,757,229	\$ -	\$ 5,429,421
Sales and use tax	4,530,391	22,119,016	-	-	26,649,407
Deductions from parish taxes (1%) for	202.260				202.204
contribution to Teachers Retirement	293,260	-	-	-	293,260
Rents, leases, royalties	1,234,359	40.700	-	-	1,234,359
Tuition	265,084	19,723	-	-	284,80
Interest earned	689,048	186,072	31,768	38,326	945,21
Other local revenue	19,191	1,211,553	-	-	1,230,74
State sources:					
Equalization	47,686, <i>5</i> 76	1,023,508	-	-	48,710,08
Revenue sharing	238,358	-	-	-	238,35
Professional Imp. Program Support	658,724	-	-	-	658,72
Contribution to Teachers Ret. System	89,668	-	-	-	89,66
Other state grants	553,550	578,497	-	-	1,132.04
Føderal sources	37,994	12,194,995			12,232,98
Total revenues	58,968,395	37,333,364	2,788,997	38,326	99,129,08
PENDITURES					
Current:					
Instruction:					
Regular	\$ 28,458,248	\$ 6,449,583	\$ -	\$ -	\$ 34,907,83
Special	10,458,494	2,281,003	-	-	12,739,49
Adult education	6,600	265,394	-	-	271,9 9
Vocational education	1,870,924	710,048	-	-	2,580,97
Other programs	1,625,402	5,590,312	-	-	7,215,71
Support services:					
Student services	2,120,622	1,761,296	-	-	3,881,91
Instructional staff	2,458,705	1,893,853	-	-	4,352,55
General Administration	1,010,015	290,469	134,540	500	1,435,52
School Administration	4,420,566	595,238	_	-	5,015,80
Business services	844,186	148,609	640	647	994,08
Plant Services	6,506,496	624,970	•	-	7,131,46
Food Service	42,545	6,692,679	••	-	6,735,22
Student transportation	4,627,181	434,528	-	_	5,061,70
Central services	426,165	47,765		_	473,93
Community services	2,345	133,309	_	_	135,65
•	609,887	906,250	_	1 110 651	2,635,78
Facilities acquisition Debt Service:	003,001	900,Z30	•	1,119,651	£,000,10
		_	2,165,000		2,165,00
Principal retirement Interest and bank charges			€05,206	<u>-</u>	605,20
Total expenditures	65,488,381	28,825,306	2,905,386	1,120,798	98,339,87
Excess (deficiency) of revenues				1,720,700	
ENCOSS (UDIFICION) OF TOYOTUDS					

COMBINED STATEMENT OF REVENUES, EXPENDITURES, AND CHANGES IN FUND BALANCES - ALL GOVERNMENTAL FUND TYPES, CONTINUED

Terrebonne Parish School Board For the Year Ended June 30, 1997

OTHER FINANCING SOURCES (USES)	General	Special Revenue	Debt Service	Capital Projects	(Memorandum Only) Total
Operating transfers in Operating transfers out: 1% Sales Tax Fund:	8,484,425	1,918,537	**	903,254	11,306,216
Roof replacement Salaries and benefits Salaries - Bayou Charter School Other transfers Indirect costs (paid) Other sources (uses)	(340,617) (174,863) (23,039) (2,256,234) 216,053 79,925	- (8,636,463) (216,053) 1,806	- - -	- -	(340,617) (174,863) (23,039) (10,892,697)
Total other financing sources (uses)	5,985,650	(6,932,173)	<u> </u>	903,254	<u>81,731</u> (43,269)
EXCESS (DEFICIENCY) OF REVENUES AND OTHER SOURCES OVER EXPENDITURES AND OTHER USES	(534,336)	1,575,885	(116,389)	(179,218)	745,942
FUND BALANCES Beginning of year Equity transfers	5,396,525 83,181	2,168,472 (83,181)	546,399 	977,400	9,088,796
End of year	\$ 4,945,370	\$ 3,661,176	<u>\$ 430,010</u>	\$ 798,182	\$ 9,834,738

COMBINED STATEMENT OF REVENUES, EXPENDITURES, AND CHANGES FUND BALANCE BUDGET AND ACTUAL - GENERAL AND SPECIAL REVENUE FUNDS Terrebonne Parish School Board For the Year Ended June 30, 1997

General Fund

Special Revenue Funds

					Variance				
					Favorable				Variance
		Budget		Actual	(ilnfavorable)	C	•	•	Favorable
REVENUES				1000	(Olliavoiable)	Budget	 	Actual	(Unfavorable)
Local sources:									•
Ad valorem tax	¥	2 704 4 80	•	00000					
Salac and use tax	•	7,704,100	A	2,6/2,192	(34,988)	\$,	,	
ממוכה מו ער מאל ומא		4,441,587		4,530,391	88.804		21,855,583	22 110 016	
Deductions from parish taxes (1%) for							200	22,113,010	203,433
contribution to Teachers Retirement System		293,500		293 260	(0)(0)	-			
Rents, leases, royalties		1 100 000			*7)		•	•	•
Tuffica		778'881'1		1,234,359	34,437			•	
		269,551		265,084	(4,467)		20 700	10 703	
interest earmed		670,000		689.048	19.048	•	77 360	21,61	(116)
Other local revenue		19 729		10 101			200,		8,712
State sources:				D 10	(320)		,211,975	1,211,553	(422)
Equalization		27.500 676							
		4/,000,74		47,686,576	•	1.02	1,023,508	1.023.508	•
אבאבוותב פוושוות		238,358		238,358	•		. 1		•
Professional Improvement Program Support		660,167		658,724	(1 443)		ı ı	•	•
Contribution to Teachers' Retirement System		90,540		89,68	(872)		1		•
Other state grants		100 001			7 (2)	_		•	
Federal sources		108,004		993,990	146,569		581,635	578,497	(3.138)
		39,000		37,994	(1,006)		7.524	12,194,995	(82.520)
i otal revenues	-	58,720,091		58,968,395	248,304		37,148,285	37,333,364	185 079
EXPENDITURES							 		
Corrent.									
Instruction:									
Regular		28,300,530		070 027 80		1	,		
Special		40,000,000		20,400,40	(146,/18)	7,337,534	7,534	6,449,583	587,951
Adult education		000 U		10,438,494	(18,561)	2,332,630	2,630	2,281,003	51,627
		688'0		6,600	289	982	266,439	265,394	1 045
		1,847,160		1,870,924	(23,764)	292	762,513	710.048	377.5
Other programs		1.631.831		1 625 402	420		9 6	010,017	CO4,2C
Support services:				704,020,1	6,473	3,558,576	3/2/6	5,590,312	(30,736)
Student services		2.088.418		2 120 622	0000	ļ	i		
Instructional staff		2 475 250		2,120,022	(52,204)	1,771,951	સ્ટું સ્ટુ	1,761,296	10,655
General administration		7,2,5,4,5		2,458,705	16,545	1,937,048	82	1,893,853	43,195
School administration		338,875		1,010,015	(11,139)	289	60 <u>0</u>	290,469	(1.460)
		4,384,860		4,420,566	(35,706)	599	599,506	595,238	4 268

COMBINED STATEMENT OF REVENUES, EXPENDITURES, AND CHANGES FUND BALANCE BUDGET AND ACTUAL - GENERAL AND SPECIAL REVENUE FUNDS, CONTINUED Terrebonne Parish School Board For the Year Ended June 30, 1997

		General Fund		S	Special Revenue Funds	¥
			Variance			Variance
	•		Favorable			Favorable
	Budget	Actual	(Unfavorable)	Budget	Actual	(Unfavorable)
Business services						
Plant caprices	862,220	844,186	18,034	145,708	148.609	(2 00.1)
	6,361,969	6,506,496	(144,527)	637,910	624 970	(4,501)
rood service	42,545	42,545	•	7 046 405	012,520	045,21 002,010
Student transportation	4,524,311	4.627.181	(102.870)	738 007	0,032,079	353,726
Central services	434 138	20 18C	(102,010)	106,004	434,528	4,379
Community services	306.5	CO1,024	5/6'/	23,562	47,765	5,797
Facilities acquisition	2,330	2,345	ያ	141,174	133,309	7,865
Total expenditures	534,341	609,887	24,454	907,039	906,250	789
	65,044,666	65,488,381	(443,715)	30,226,911	28.825.306	1 401 605
over expenditures	(6,324,575)	(6,519,986)	(692,019)	6,921,374	8,508,058	1,586,684
OTHER FINANCING SOURCES (USES)	•					
Operating transfers in	8,369,000	8,484,425	115 475	1 015 738	1040	
Operating transfers out	(3.278.292)	(2 704 753)	021.01	001,010,0	/50,518,1	(2,799)
Indirect costs received (paid)	730 340	(5,134,133)	464,538	(8,218,283)	(8,636,463)	(418,180)
Other sources (uses)	250,243	215,053	(4,196)	(220,072)	(216,053)	4.019
Total other financial and	30,00	79,925	49,325	2,555	1.806	(677)
(sasa) sonice illianichia sonices (nses)	5,341,557	5,985,650	644,093	(6,520,062)	(6.932.173)	(412 111)
EXCESS (DEFICIENCY OF REVENUES AND OTHER SOURCES OVER EXPENDITURES AND OTHER USES	(983,018)	(534,336)	(1,336,112)	401 312	1 575 895	1 474 675
FUND BALANCES					20,5	1,174,573
Beginning of year Equity transfers:	5,396,525	5,396,525	•	2,168,472	2,168,472	•
Incoming (Outgoing)	424,798	83,181	(341,617)	(394,818)	(83,181)	311,637
End of year	\$ 4,838,305 \$	4,945,370	\$ (994,495)	\$ 2.174.966	3 3 661 176	4 486 240
						017:00+:

COMBINED STATEMENT OF REVENUES, EXPENDITURES, AND CHANGES IN FUND BALANCES BUDGET AND ACTUAL - DEBT SERVICE AND CAPITAL PROJECTS FUNDS Terrebonne Parish School Board For the Year Ended June 30, 1997

		Debt Service			Capital Projecte Eurole	Ų
			Variance			Variance
	R. of cot	A. A. A.	Favorable			Favorable
REVENUES	12600	Actual	(Unfavorable)	Budget	Actual	(Unfavorable)
Local sources:						
Ad valorem tax	\$ 2,787,632	\$ 2.757.229	(30,403)	Ų		
Interest earned	31,670	3.5		00	, ;	, (4)
Total revenues	2,819,302	2,788,997	(30,305)	38,326	38,326	· ·
EXPENDITURES						
Current:						
Support services:						
General Administration	134 540	074767				
Business services	21.24 24.5	040,46	•	200	200	•
Facilities acquisition	C\$0	640	5	647	647	•
Debt coning	•	•	•	1,119,651	1,119,651	,
	2,771,705	2,770,206	1,499			•
i otal expenditures	2,906,890	2,905,386	1 504	1 120 700	4 400 700	•
Excess (deficiency) of revenues				1,120,130	1,120,738	
over expenditures	(82,588)	(116,389)	(31,809)	(1,082,472)	(1,082,472)	•
OTHER FINANCING SOURCES (USES)						
Operating transfers in		•	•	903,254	903,254	•
Total other financing sources (uses)		•	•	903,254	903,254	
EXCESS (DEFICIENCY) OF REVENUES AND OTHER						
SOURCES OVER EXPENDITURES AND OTHER USES	(835'28)	(116,389)	(31,809)	(179,218)	(179,218)	•
FUND BALANCES						
Beginning of year	546,399	546,399		977,400	977,400	•
End of year	\$ 458,811	\$ 430,010	\$ (31,809)	\$ 798,182	\$ 798,182	·
				 - 		

COMBINED STATEMENT OF REVENUES, EXPENSES, AND CHANGES IN RETAINED EARNINGS

ALL PROPRIETARY FUND TYPES

Terrebonne Parish School Board For the Year Ended June 30, 1997

	Е	nterprise	C.	Internal		~ " - 4 - 1
OPERATING REVENUES		Fund	- 50	ervice Funds		Total
Property Rentals	\$	54,588	\$	-	\$	54,588
Other	•	830	•	_	•	830
Total operating revenues		55,418				55,418
OPERATING EXPENSES						
General administration		21,626		-		21,626
Purchased services		8,183		-		8,183
Insurance		5,336		-		5,336
Depreciation	-	13,664		-		13,664
Total operating expenses		48,809		-		48,809
Operating revenues		6,609			<u> </u>	6,609
NON-OPERATING REVENUES						
Interest earned		_		217,161		217,161
Insurance premium billings		•		11,312,267		11,312,267
Total non-operating revenues		-		11,529,428		11,529,428
NON-OPERATING EXPENSES						
Claims expense				(44 240 GEA)		(44.240.054)
Reinsurance and administrative fees		•		(11,318,654)		(11,318,654)
Total non-operating expenses				(1,950,213)		(1,950,213)
rotar non-operating expenses				(13,268,867)		(13,268,867)
Income before operating transfers		6,609		(1,739,439)		(1,732,830)
OPERATING TRANSFERS						
Operating transfers in				125,000		125,000
Net income		6,609		(1,614,439)		(1,607,830)
RETAINED EARNINGS						
Beginning of year		5,608		3,198,824		3,204,432
Residual equity transfer		(15,000)		-		(15,000)
End of year	\$	(2,783)	\$	1,584,385	_\$	1,581,602

COMBINED STATEMENT OF CASH FLOWS - ALL PROPRIETARY FUND TYPES Terrebonne Parish School Board For the Year Ended June 30, 1997

	~ ~~~	4 •		Internal
CACH ELOMO EDOM ODEDATINO ACTIVITIES	<u> </u>	terprise		Service
CASH FLOWS FROM OPERATING ACTIVITIES Cash received from rentals	•	54 500	e	
Cash received from rentals Cash paid for operating expenses	\$	54,588 (28,199)	\$	<u> </u>
Other operating revenues		830		<u>-</u>
Interest income		67		•
Cash provided (used) by operating activities	 	27,286	•	-
Cush provided (usba, by operating assistant				
CASH FLOWS FROM NON-CAPITAL FINANCING ACTIVITIES				
Premiums collected, received or recovered		-		11,339,628
Claim expenses paid		-		(10,628,823)
Reinsurance and administrative fees paid		-		(1,766,528)
Operating transfers from other funds		-		125,000
Residual equity transfer to other funds		(15,000)		
Cash provided (used) by non-capital financing activities		(15,000)		(930,723)
CASH FLOWS FROM INVESTING ACTIVITIES				
Interest income		_		218,370
Cash provided (used) by investing activities		<u> </u>		218,370
CACHELOWO EDOM CADITAL AND DELATED				
CASH FLOWS FROM CAPITAL AND RELATED				
FINANCING ACTIVITIES Durchases of equipment		/A 900\		
Purchases of equipment Cash provided (used) by capital and related financing activities		(4,800)		
Cash provided (used) by Capital and related illiancing activities		(4,800)		
NET INCREASE (DECREASE) IN CASH AND CASH EQUIVALENTS		7,486		(712,353)
CASH AND CASH EQUIVALENTS AT				
Beginning of year		35,466		4,949,117
End of year	\$	42,952	\$	4,236,764
CASH AND CASH EQUIVALENTS AT END OF YEAR CONSISTED OF				
Cash	\$	7,952	\$	4,191,764
Cash with fiscal agent	·	-	·	45,000
Investments		35,000		-
	\$	42,952	\$	4,236,764
RECONCILIATION OF OPERATING INCOME TO NET				
CASH PROVIDED BY OPERATING ACTIVITIES				
Operating income	\$	6,609		
Adjustments to reconcile operating income to net cash				
provided by operating activities:				
Depreciation		13,664		
Change in assets and liabilities:				•
Interest receivable		67		
Prepaid expenses		50		
Accounts payable and other liabilities		6,896		
Total adjustments		20,677		
Cash provided (used) by operating activities		27,286		

See accompanying notes to combined financial statements.

CONTENTS OF NOTES TO FINANCIAL STATEMENTS

Terrebonne Parish School Board

June 30, 1997

		Page <u>No.</u>
NOTE 1)	REPORTING ENTITY	1-13
NOTE 2)	SUMMARY OF SIGNIFICANT ACCOUNTING POLICIES a) Basis of Presentation - Fund Accounting b) Basis of Accounting c) Operating Budgetary Data and Encumbrances d) Cash and Investments e) Cash Equivalents f) Inventory g) Fixed Assets h) Compensated Absences i) Reserves and Designations of Fund Balance j) Total Column on the General Purpose Financial Statements - Overview	1-14
NOTE 3)	CASH AND INVESTMENTS	1-21
NOTE 4)	SALES AND USE TAX	1-23
NOTE 5)	PROPERTY TAXES	1-25
NOTE 6)	DUE FROM OTHER GOVERNMENTAL UNITS	1-27
NOTE 7)	RISK MANAGEMENT AND INSURANCE	1-27
NOTE 8)	FIXED ASSETS	1-30
NOTE 9)	CAPITAL PROJECTS	1-32
NOTE 10)	LONG-TERM DEBT	1-33
NOTE 11)	RETIREMENT SYSTEMS	1-36
NOTE 12)	DUE TO/FROM OTHER FUNDS	1-39
NOTE 13)	TRANSFERS AND OTHER FINANCING SOURCES AND USES	1-39
NOTE 14)	TAX-SHELTERED ANNUITY	1-40
NOTE 15)	FUND BALANCE RESERVES AND DESIGNATIONS	1-41
NOTE 16)	RETIREMENT HOSPITALIZATION INSURANCE BENEFITS	1-43
NOTE 17)	MINIMUM FOUNDATION PROGRAM	1-44
NOTE 18)	COMMITMENTS AND CONTINGENCIES	1-44

Exhibit 7

NOTES TO FINANCIAL STATEMENTS

Terrebonne Parish School Board

June 30, 1997

1) REPORTING ENTITY

The Terrebonne Parish School Board (School Board) is a legislative body created under Louisiana Revised Statute 17:51. The School Board has the power to make rules and regulations for its own government consistent with the laws of the State of Louisiana and the regulations of the State Board of Elementary and Secondary Education. The School Board consists of fifteen members elected by Districts. The School Board is authorized to establish public schools as it deems necessary to provide adequate school facilities for the children of the parish, to determine the number of teachers to be employed and to determine local supplements to their salaries. Accordingly, the School Board is defined as a primary government that meets the criteria as defined by governmental accounting standards. It has a separately elected governing body, it is legally separate, and it is fiscally independent of other state and local governments.

For financial reporting purposes, in conformance with governmental accounting standards, the School Board includes all funds, account groups, agencies and boards that are within the oversight responsibility of the School Board.

The School Board is composed of a central office, 40 schools, and two educational support facilities. Student enrollment for the 1996/1997 year is approximately 20,868 regular and special education students. The School Board employs approximately 2,400 persons of which 2,080 are directly involved in the instructional and instructional support process. The remainder provide ancillary support such as general administration, repair and maintenance, bus transportation, etc. The regular school term normally begins during the latter half of August and runs until late May.

2) SUMMARY OF SIGNIFICANT ACCOUNTING POLICIES

The accounting and reporting policies of the School Board conform to generally accepted accounting principles as applicable to governmental units. The following is a summary of certain significant accounting policies:

a) Basis of Presentation - Fund Accounting:

The accounts of the School Board are organized on the basis of funds and account groups, each of which is considered a separate entity. The operations of each fund are accounted for with a separate set of self-balancing accounts that comprise its assets, liabilities, fund equity, revenues and expenditures, or expenses, as appropriate. Government resources are allocated to and accounted for in individual funds based upon the purposes for which they are to be spent and the means by which spending activities are controlled. The various funds and account groups in the financial statements are grouped into six generic fund types, three broad fund categories and two account groups as follows.

Governmental Funds

Governmental funds are those through which most governmental functions of the School Board are financed. The acquisition, use, and balances of the School Board's expendable financial resources and the related liabilities are accounted for through governmental funds. The measurement focus is upon determination of changes in financial position, rather than upon net income determination.

General Fund - The General Fund is the primary operating fund of the School Board and receives most of the revenues derived by the School Board from local sources (principally property and sales taxes) and state sources (principally equalization funding). General Fund expenditures represent the costs of general school system operations and include functional categories of instructional and support services. The General Fund is used to account for all financial resources and expenditures except those that are required to be accounted for in another fund.

Special Revenue Funds - Special Revenue Funds are used to account for the proceeds of specific revenue sources (other than major capital projects) that are legally restricted to expenditures for specific purposes. These funds account for the revenues and expenditures related to federal and state grants and entitlement programs for various educational objectives.

<u>Debt Service Funds</u> - Debt Service Funds, established to meet requirements of bond ordinances, are used to account for the accumulation of resources for, and the payment of, general long-term debt principal, interest, and related costs.

<u>Capital Projects Funds</u> - Capital Projects Funds are used to account for financial resources to be used for the acquisition or construction of major capital facilities (other than those projects financed by the proprietary fund).

Proprietary Funds

Proprietary Funds are used to account for the School Board's ongoing organizations and activities which are similar to those often found in the private sector. The measurement focus is upon determination of net income.

Internal Service Funds - Internal Service Funds are used to account for the financing of goods or services provided by one department or agency to other departments or agencies on a cost-reimbursement basis.

Enterprise Funds - Enterprise Funds are used to account for operations that are financed and operated in a manner similar to private business enterprises, where the intent is that costs of providing goods or services to the general public on a continuing basis be financed or recovered primarily through user charges.

Fiduciary Funds

Fiduciary Funds are used to account for assets held by the School Board in a trustee or agency capacity.

Agency Funds - Agency Funds are maintained to account for cash held by the School Board as an agent. Agency Funds are custodial in nature (assets equal liabilities) and do not involve measurement of the results of operations.

Account Groups

The School board maintains two account groups to establish accounting control and accountability for the School Board's general fixed assets and general long-term debt as follows:

General Fixed Assets - This account group is established to account for all fixed assets of the School Board other than those accounted for in proprietary funds.

General Long-Term Debt - This account group is established to account for general obligation indebtedness and all other long-term obligations of the School Board expected to be financed from governmental funds.

b) Basis of Accounting:

The accounting and financial reporting treatment applied to a fund is determined by its measurement focus.

All Governmental and Agency Funds are accounted for using the modified accrual basis of accounting. Revenues are recognized when they become both measurable and available as current assets. Expenditures are generally recognized when the liability is incurred if it is expected to be paid within the next twelve months, except for sabbatical leave and retirement hospitalization insurance benefits which are recorded when paid. Liabilities expected to be paid after twelve months are recorded in the general long-term debt account group.

The accrual basis of accounting is applied in the Proprietary Funds. Revenues are recognized when earned and expenses are recognized when they are incurred.

Revenues from local sources consist primarily of property taxes and sales taxes. Property tax revenues are recognized under the susceptible to accrual concept in accordance with governmental accounting standards, "Revenue Recognition of Property Taxes". Sales taxes are considered "measurable" when in the hands of the intermediary collecting agencies and are recognized as revenue at that time. Charges for services are recorded when earned since they are measurable and available. Other revenues from local sources consist principally of interest income which is reported as revenue when earned.

Revenues from federal and state grants and entitlement payments which are restricted as to the purpose of expenditure are recognized as earned when the related program expenditures are incurred. Funds received, but not yet earned, are reported as deferred revenues.

Revenues from state grants and entitlement payments which are unrestricted as to the purpose of expenditure are recognized when received.

c) Operating Budgetary Data and Encumbrances:

State law requires that parish school boards adopt a budget of expected revenues and probable expenditures not later than September 15. The proposed budgets for the fiscal year beginning July 1, 1996, and ending June 30, 1997, were presented to the Board Finance Committee and made available for public inspection on July 1, 1996. Pursuant to publication of a public notice on July 1, 1996, public hearings were conducted and the Board adopted such budgets on August 6, 1997. Subsequent to adoption, an appropriate public notice was published in the official journal. The General Fund Budget was approved by the State Department of Education by letter dated October 15, 1996.

The budget was prepared on the modified accrual basis of accounting and included proposed expenditures and means of financing them. Formal budgetary integration within the accounting records is employed to facilitate management control. Budget amounts included in the accompanying financial statements include the original adopted budgets and all subsequent board approved amendments thereto. Budget amounts which are not expended or obligated through contract lapse at year end.

The budget resolution defines by generic fund type the authority of the board and its principal operating officers to effect amendments to the original operating budgets. As it relates to the General Operating Fund, the Superintendent and Director of Finance, jointly, are authorized to reallocate amounts within internal functional areas. Budgets for state and federal special revenue funds are approved by the appropriate regulatory authority and subsequently adopted by the board; expenditures may not exceed budgeted amounts unless a budget revision is approved by the regulatory authority. Encumbrance accounting practices, under which contracts and other commitments for the expenditure of monies are recorded to reserve that portion of the applicable appropriation, is employed in the special revenue funds to control program expenditures. Encumbrances outstanding at year end are reported as reservations of fund balances because they do not constitute expenditures or liabilities.

State law provides that when actual revenues within a fund are failing to meet estimated annual budgeted revenues, and/or actual expenditures within a fund are exceeding estimated budgeted expenditures by five percent or more, a budget amendment shall be adopted by the board in an open meeting.

d) Cash and Investments:

Excess cash balances of all funds are invested to the extent possible in direct obligations of the United States Government, certificates of deposit and other allowable short-term obligations. Interest bearing checking accounts are used to the extent possible. Investments are stated at cost, which approximates market. Investments are secured through the pledge of bank-owned securities or Federal deposit insurance. Under state law, the School Board may invest in obligations of the State of Louisiana or any board, commission or divisions thereof, bonds of any parish, school board, or municipality, and bonds or obligations of the United States.

e) Cash Equivalents:

For purposes of the Statement of Cash Flows (Exhibit 6), all investments in proprietary funds with an original maturity date of 3 months or less are considered cash equivalents.

f) Inventory:

Inventories of the School Food Service Fund are valued at cost using the average cost method of accounting. Inventories consist of purchased food, lunchroom materials, supplies and donated commodities. Such inventories are recorded as an expense at the time individual inventory items are used utilizing the consumption method.

g) Fixed Assets:

Proprietary Funds

Fixed assets acquired for proprietary funds are capitalized in the respective funds to which it applies. Property, plant, and equipment are stated at cost. Assets acquired by gift or bequest are recorded at their fair market value at the date of transfer.

Depreciation of exhaustible fixed assets used by proprietary funds is charged as an expense against operations, and accumulated depreciation is reported on the proprietary funds' balance sheet. Depreciation has been provided over the estimated useful lives using the straight-line and accelerated methods of depreciation.

General Fixed Assets

The School Board established the General Fixed Asset Account Group during the fiscal year ended June, 30 1996 to account for fixed assets used in governmental fund type operations. Prior to 1996, the School Board did not maintain comprehensive, integrated and detailed subsidiary records, other than for federal programs, and, accordingly, a General Fixed Asset Account Group was not maintained. The School Board completed a physical inventory listing of land, land improvements and buildings. The inventory of furniture and equipment was also completed and includes computer and data processing equipment, instructional equipment, and other furniture and equipment. An inventory of vehicles was completed from the vehicle insurance listing and from transportation property records.

Land, land improvements, furniture and equipment, and vehicles are stated at cost. Where cost of furniture and equipment could not be determined from available records, estimated historical cost was used. Buildings are stated at insured values for property acquired or improved prior to June 30, 1996 since records are not available or are not readily accessible to determine historical cost. Subsequent additions are recorded at cost. The effects on the financial statements of this departure from generally accepted accounting principles cannot be determined. Sufficient supporting documentation does not exist at this time to verify the valuation or completeness of the furniture and equipment inventory so amounts presented in the General Fixed Assets Account Group are unaudited.

All future acquisitions of general fixed assets will be recorded at cost. No interest has been capitalized.

h) Compensated Absences:

The School Board has two types of compensated absences which accumulate or vest as follows:

1. Sick Leave - Upon the beginning of a new year, each employee is entitled to one day of sick leave per month employed in a fiscal year, with a minimum of ten days allowed per year. Sick leave may be accumulated without limit; however, employees are reimbursed only for accumulated sick leave up to twenty-five days upon death or retirement. Sick leave benefits are accrued in the period in which earned at the most recent base rate of pay, exclusive of supplemental pay.

3) CASH AND INVESTMENTS

a) Cash

Under state law, the School Board may deposit funds within a fiscal agent bank organized under the laws of the State of Louisiana, the laws of any other state in the union, or the laws of the United States. School Board deposits must be secured by federal deposit insurance or the pledge of securities owned by the bank. The market value of pledged securities plus the federal deposit insurance must at all times equal the amount on deposit with the bank. The pledged securities are held in the name of the pledging bank in a custodial financial institution. While securities pledged in such a manner are considered uncollateralized under provisions of the Governmental Accounting Standards Boards' Statement Three, Louisiana law imposes a statutory requirement on the custodial bank to advertise and sell the pledged securities within ten days of notice by the School Board that the fiscal agent bank has failed to pay deposited funds upon demand.

Balances at June 30, 1997 were as follows:

Cred	it Risk Category		
		Carrying	Bank
		<u>Balances</u>	<u>Balances</u>
(1)	Insured or collateralized by securities		
	held by the School System or its agent in the School System's name	\$ 190,338	\$ 190,338
(2)	Collateralized with securities held by the pledging institution's trust department in the School System's name		-
(3)	Uncollateralized or collateralized with securities held by the pledging institution, but not in the School		
	System's name	 24,006,888	 25,805,575
Total	S	\$ 24,197,226	\$ 25,995,913

At year end, cash and certificates of deposit consisted of the following:

Cash	\$ 24,069,278
Cash with fiscal agents	47,386
Certificates of deposit classified	
as investments	80,562
	\$ 24,197,226

Included in cash on the balance sheet, are repurchase agreements in the amount of \$24,811,000, collateralized by United States government agency securities.

b) Investments:

The School Board may invest idle funds as authorized by Louisiana Statutes, as follows:

- (a) United States bonds, treasury notes, certificates, or any other federally insured investments.
- (b) Time certificates of deposit of state banks organized under the laws of Louisiana and national banks having their principal office in the state of Louisiana.
- (c) Mutual or trust funds, which are registered with the Securities and Exchange Commission under the Security Act of 1933 and the Investment Act of 1940 and which have underlying investments consisting solely of and limited to securities of the United States government or its agencies.

The School Board's investments are categorized below to give an indication of the level of risk assumed at year-end. Category 1 includes investments that are insured or registered or for which the securities are held by the School Board or its agent in the School Board's name. Category 2 includes uninsured and unregistered investments for which the securities are held by the counterparty's trust department or agent in the School Board's name. Category 3 includes uninsured and unregistered investments for which the securities are held by the counterparty, or by its trust department or agent, but not in the School Board's name.

Balances at June 30, 1997 were as follows:

Securities	Credit Risk Category			Carrying	Market	
Туре	1	2	3	Amount	Value	
Certificates of deposit	\$ 80,562	\$ -	\$ -	\$ 80,562	\$ 80,562	

4) SALES AND USE TAX

Sales taxes accrued at year end represent those amounts that are both measurable and available. The tax payments are collected by the Parish of Terrebonne, Sales and Use Tax Department, and are remitted to the School Board.

- a) The School Board levies a one-third of one percent sales and use tax, with the receipts deposited in the General Operating Fund; the tax is dedicated to the payment of salaries of teachers and other board employees. This revenue was \$4,530,391 for the year ended June 30, 1997.
- b) The School Board also levies a three-quarters of one percent sales and use tax with the receipts being deposited in the 3/4 Cent Sales Tax Special Revenue Fund of 1975. This revenue was \$10,193,380 for the year ended June 30, 1997. These sales tax proceeds are dedicated and used as follows:

Fifty percent of the net tax collections and all interest earned on fund investments are used to assist in the payment of salaries and employee benefits.

Thirty percent of the net tax collections are for acquiring, constructing, and installing air conditioning equipment and facilities in the public schools and payment of the costs and expenses of operating utilities, maintenance and operations, replacement of equipment, and assistance to the maintenance and operation of the entire physical plant of the Terrebonne Parish School System. In addition, the ordinance allows the sales tax to fund bonds used for the purpose of acquiring, constructing, and installing air conditioning equipment and facilities.

Twenty percent of the tax revenues are for the costs and expenses of an instructional program for the Terrebonne Parish Public School System based upon individual school budgets established upon a minimum allocation of \$20 per elementary student and \$25 per secondary student to purchase instructional materials, supplies, and/or equipment for such schools.

Operating transfers are made from these allocations to the General Operating Fund and other funds. In any fiscal year in which the dedicated expenditures described above exceed the current year's allocated revenue, equity transfers may include such additional amounts as are necessary and available to fund fully such expenditures. Such transfers for the year ended June 30, 1997 are delineated in the following analysis of changes in the fund balances of the 3/4 cent Sales Tax Special Revenue Fund.

		Salaries &	Operations &	Instructional
Changes in Fund Balance	Total	Fringe Benefits	Debt Service	Programs
Revenues				
Sales and use tax	\$10,193,380	\$ 5,096,690	\$ 3,058,014	\$2,038,676
Interest earned	89,114	89,114	-	-
Total revenues	10,282,494	5,185,804	3,058,014	2,038,676
Expenditures	1,380,028	62,414	37,448	1,280,166
Revenues over expenditures	8,902,466	5,123,390	3,020,566	758,510
Operating transfers out:				
General Fund	8,636,463	5,123,390	2,937,385	575,688
Excess of revenues over expenditures and operating				
transfers out	266,003	-	83,181	182,822
Fund Balance:				
Beginning of year	1,226,500	-	-	1,226,500
Equity transfer (to fund current year operating expenditures				
in the General Fund)	(83,181)		(83,181)	.
End of year	\$ 1,409,322	\$ -	\$ -	\$1,409,322

Sales tax revenues collected in the 3/4 cent Sales Tax Fund are being collected, separated and expended in accordance with the proposition passed by the voters of Terrebonne Parish.

- c) On April 20, 1996, the citizens of Terrebonne Parish authorized a 1% sales tax effective for July 1, 1996 to be deposited into a new fund named the 1% Sales Tax Fund of 1996. The 1% sales tax is dedicated as follows:
 - 83% of revenues for paying increased compensation and related employment costs of teachers and other full-time personnel except management positions;

- 2) 8 1/2% for providing operating and maintaining computers and high technology;
- 8 1/2% for replacement, repair and maintenance of roofs and mechanical equipment.

An analysis of activity in the 1% Sales Tax Fund of 1996 follows:

				Maintenance of Roofs &
		Salaries &		Mechanical
Changes in Fund Balance	Total	Fringe Benefits	Technology	_Equipment_
Revenues				
Sales and use tax	\$ 11,925,636	\$ 9,898,278	\$ 1,013,679	\$1,013,679
Interest earned	70,421	70,421		
Total revenues	11,996,057	9,968,699	1,013,679	1,013,679
Expenditures	11,092,795	10,166,601	20,025	906,169
Excess (deficit) of revenues over expenditures	903,262	(197,902)	993,654	107,510
Operating transfers in	538,519	197,902		340,617
Excess of revenues and transfe in over expenditures	rs 1,441,781	-	993,654	448,127
Fund Balance: Beginning of year				-
End of year	\$ 1,441,781	\$ -	\$ 993,654	\$ 448,127

Sales tax revenues collected in the 1% Sales Tax Fund of 1996 are being collected, separated and expended in accordance with the proposition passed by the voters of Terrebonne Parish.

5) PROPERTY TAXES

Property taxes are levied on November 1 of each year on the assessed value listed as of the prior January 1 for all real property, merchandise and movable property located in the Parish. The taxes are assessed on a calendar year basis, become due on November 15 of each year and become delinquent on December 31. Assessed values are established by the Terrebonne Parish Assessor's Office and the State Tax Commission at percentages of actual value as specified by Louisiana law. A re-evaluation of all property is required to be

completed no less than every four years. The last re-evaluation was completed for the 1996 Tax Roll. The assessed values of the Parish upon which the 1996 levy were based is as follows:

	ASSESSED VALUES		
	1996		
Gross	\$	383,715,775	
Homestead Exemption		99,088,555	
Taxable Property	\$	284,627,220	

Ad Valorem tax revenue for the year ended June 30, 1997 was \$5,429,421.

The following is a summary of the authorized and levied ad valorem tax millages for the 1996 tax rolls:

	Authorized <u>Millage</u>	Levied <u>Millage</u>	Gross Tax <u>Revenue</u>
Parishwide taxes:			
Constitutional tax	3.99	3.94	\$ 1,121,432
Special maintenance tax	5.60	5.53	1,573,989
Bond and interest tax	(1)	9.76	2,777,963
Totals		19.23	\$ 5,473,384

(1) The Bond tax millage is levied pursuant to a referendum adjusted annually to an amount, when collected, which is sufficient to pay the maturing principal and interest on the bonds. The last anticipated levy of this tax is expected to be on the Parish tax rolls for the year 2000.

The Constitutional tax millage and the Special Maintenance tax millage are to be used to maintain and operate the present school system. The Constitutional tax is authorized to be levied by the Board without referendum. The Special Maintenance tax is levied pursuant to a referendum for a period of ten years expiring in the year 2000.

The School Board levies taxes at \$19.23 per \$1,000 of assessed valuation on property within Terrebonne Parish for general school services, payment of principal and interest on long-term debt and maintenance of school system operations. Of the total millage levy on the 1996 tax rolls, 9.57 mills were levied for the Constitutional and Special Maintenance taxes and 9.76 mills were levied for bond amortization.

Property taxes are recorded as revenue by the School Board in the year the taxes are levied. Property taxes which are paid under protest are recorded as revenue in the year the taxes are received. Property tax revenues are accrued at year end to the extent that

they are measurable and estimated to become available to finance current operations. Delinquent taxes considered to be uncollectible are not recorded as revenues, consequently, no allowance for uncollected taxes is considered necessary. Such revenues are based on total tax levies less exempt taxes due to the general homestead exemption. A portion of exempt taxes due to homestead exemptions relating to constitutional and special school taxes are reimbursed to the School Board through State Revenue Sharing. Such Revenue Sharing was \$238,358 for the year ended June 30, 1997.

As required by the State of Louisiana Statutes, prescribed deductions are made from the School Board's property tax receipts for contributions to cover the cost of the Assessor's Office and for contributions to various pension funds. For the year ended June 30, 1997, approximately \$262,379 had been deducted from property tax receipts for amounts due to various pension funds and cost of the Assessor's Office. As of June 30, 1997, the School Board had advanced \$216,873 to the Assessor's Office to cover the cost of collection of next year's tax.

6) DUE FROM OTHER GOVERNMENTAL UNITS

Amounts due from other governmental units consist of receivables for reimbursement of expenditures under various programs and grants, and advances to the Assessor's Office. All amounts are expected to be collected within the next twelve months and at June 30, 1997 consisted of the following:

	•	General Fund	Special Revenue Fund		
Terrebonne Parish Assessor's Office	\$	216,873	\$ -		
State of Louisiana		5,835	8,350		
Other Parish School Boards		90,135	-		
Terrebonne Parish Consolidated Government The Work Connection - Terrebonne		-	34,313		
Parish Consortium		-	 50,524		
Totals	\$	312,843	\$ 93,187		

7) RISK MANAGEMENT AND INSURANCE

The Terrebonne Parish School Board is exposed to various risks of losses related to torts; theft of, damage to, and destruction of assets; errors and omissions; injuries to employees; providing health, dental, and other medical benefits to employees; and natural disasters. The School Board manages these risks in various ways as follows:

<u>Commercial Insurance</u>. The School Board has purchased commercial liability insurance to cover risks of loss related to torts or negligence by employees and board members. Commercial insurance has also been obtained to cover damage to or theft of computer equipment, boilers and other machinery. Claims have not exceeded insurance coverage in any of the past three years.

Self-Insurance Programs. The School Board has established three (3) partially self-insured programs, which are accounted for in Internal Service Funds, as follows:

The workers' compensation program was established for the purpose of providing medical and indemnity payments as required by law for on-the-job related injuries. The School Board has a contract with Gulf South Risk Services (GSRS) to supervise and evaluate claims. Expenditures and claims liabilities are recognized when it is probable that a loss has occurred and the amount of the loss can be reasonably estimated. Claims incurred but not reported are not considered material and no provision is made for such claims. Under the program, the School Board has obtained excess workers' compensation coverage with a retention (deductible) for the policy of \$200,000 per claim or \$3,288,651 in the aggregate for the three year policy term ending June 30, 1999. GSRS estimates a reserve based on claims filed to the School Board. Workers' compensation claims expense is monitored by the risk manager at the Terrebonne Parish School Board. An analysis of claims activities for the current year and prior year follows:

(In Thousands) Year Ended	~	inning ability	Current Year Claims and Changes in Estimates		Actual Claim Payments		Ending Liability	
June 30, 1996	\$	326	\$	31	\$	212	\$	145
June 30, 1997	\$	145	\$	277	\$	191	\$	231

The Employee Benefit Group Insurance Plan was established by board action during the June 1992 fiscal year. The plan administrator, Gilsbar, is responsible for claims processing and administration. Resources to pay claims are derived from employer and employee contributions. Employer contributions are partially funded by local, state and federal funds. The contributions are recorded as expenditures in each fund employing personnel qualified for group hospital insurance benefits and are recorded as non-operating revenues in the group insurance claims internal service fund. The amounts charged to the various funds and the liability for outstanding claims are estimated based on an actuarial projection of expected claims. These amounts consider claims which may have been incurred but not reported as of June 30, 1997. The School Board has obtained excess insurance coverage which limits its exposure to \$200,000 per claim and approximately \$8,682,005 in the aggregate per calendar year. An analysis of claims activities for the current year and prior year follows:

(In Thousands) Year Ended	Beginning Liability	Current Year Claims and Changes in Estimates	Actual Claim Payments	Ending Liability
June 30, 1996	\$ 1,322	\$ 8,347	\$ 8,258	\$ 1,411
June 30, 1997	\$ 1,411	\$ 11,042	\$ 10,070	\$ 2,383

The Loss Fund was established by the School Board to cover risks of loss related to damage to buildings and contents and it is funded by operating transfers from the general fund. In addition, this fund serves to accumulate resources sufficient to handle property and casualty losses which fall within any deductible conditions or any self-insured retention program developed in the future. Expenditures and claims liabilities are recorded when it is probable that a loss has occurred and the amount of the loss can be reasonably estimated. The School Board has obtained a fire and extended coverage insurance policy with a deductible of \$250,000 per occurrence. Analysis of claims activities for the current and prior year follows:

(In Thousands) Year Ended	-	inning bility	Current Year Claims and Changes in Estimates		Actual Claim Payments		Ending Liability	
June 30, 1996	\$	-	\$	49	\$	49	\$	_
June 30, 1997	\$	-	\$	183	\$	183	\$	-

<u>Unemployment Compensation</u>. The School Board has elected to use the direct reimbursement method for unemployment compensation paid to its employees by the Louisiana Department of Labor. Under this method, the employer elects to become liable for payments in lieu of making quarterly contributions to the Office of Employment Security. Regular and extended benefit payments attributable to services while the employee was in the employment of the School Board are billed quarterly to the School Board. The School Board has contracted a third party claims administrator to represent its interest in these cases.

8) FIXED ASSETS

The School Board established the General Fixed Asset Account Group to account for fixed assets used in governmental fund type operations during the fiscal year ended June 30, 1996. Prior to 1996, the School Board did not maintain comprehensive, integrated and detailed subsidiary records, other than for federal programs, and, accordingly, a General Fixed Asset Group was not maintained. As of June 30, 1996, the School Board completed a physical inventory listing of land and improvements, buildings, furniture and equipment, and vehicles. The accounting policy footnote 2) g) discusses the valuation methods used in recording fixed assets. Sufficient control procedures do not exist at this time to verify the valuation or completeness of furniture and equipment inventory, accordingly, the amounts presented in the financial statements for furniture and equipment in the General Fixed Asset Account Group are unaudited.

A summary of fixed assets by major asset class follows:

Proprietary Fund Types.			<u>Valuation Method</u>
Land	\$	145,613	Cost or fair value at date of gift
Buildings		306,457	Cost or fair value at date of gift
Furniture and Fixtures		2,422	Cost or fair value at date of gift
•		454,492	
Less Accumulated Depreciation		(111,134)	
Total Proprietary Fund Fixed Assets		343,358	
General Fixed Asset Account Group:			
Land and Improvements	\$	2,017,664	Cost or estimated costs
Buildings		148,423,146	Insured values to 6-30-96 and cost thereafter
Furniture and Equipment (unaudited)		6,983,930	Cost or estimated costs
Vehicles		3,481,936	Cost
		160,906,676	
Total fixed assets	\$	161,250,034	

A Summary of changes in fixed assets by major asset class follows:

		alance at ie 30, 1996	Additions	Deletions		alance at ne 30, 1997
Proprietary Fund Types:						·
Land	\$	145,613	\$ -	\$ -	\$	145,613
Buildings		301,657	4,800	-		306,457
Furniture and fixtures		2,422	 	 		2,422
		449,692	4,800	•		454,492
Accumulated depreciation		(97,470)	 <u>-</u>	 (13,664)		(111,134)
Total proprietary fund		352,222	 4,800	 (13,664)		343,358
General Fixed Asset account Grou	ıp:					
Land and improvements	\$	1,996,190	\$ 21,474	\$ -	\$	2,017,664
Buildings	1	47,919,722	503,424	-	1	48,423,146
Furniture and equipment		5,845,907	1,138,023	-		6,983,930
Vehicles		3,413,719	 339,524	 (271,307)		3,481,936
	1	59,175,538	 2,002,445	 (271,307)	1	60,906,676
Total fixed assets	\$1	59,527,760	\$ 2,007,245	\$ (284,971)	\$1	61,250,034

9) <u>CAPITAL PROJECTS</u>

At June 30, 1997, construction in progress was composed of the following:

Fund and Project	Estimated Cost	Expended to June 30, 1997	Reserved Fund Balance	Designated Fund Balance
Special Revenue Funds:				
1% Sales Tax Fund:				
Oakshire School Roof Replacement:				
Construction and testing services	\$ 414,705	\$ 412,705	\$ 2,000	\$ -
Professional fees	40,302	40,302	-	-
Allocation balance	70,563		-	70,563
Total	525,570	453,007	2,000	70,563
THS - Gym and Fieldhouse Re-roofing:				
Construction and testing services	715,447	378,421	337,026	4
Professional fees	68,924	61,458	7,466	-
Allocation balance	25,822	· -	-	25,822
Total .	810,193	439,879	344,492	25,822
Total Special Revenue Funds	1,335,763	892,886	346,492	96,385
Capital Project Funds:				
Building Fund:				
Smoke Detection and Fire alarm System	าร:			
Construction and testing services	247,598	142,536	105,062	-
Professional fees	25,549	23,117	2,432	•
Allocation balance	26,853			26,853
Total	300,000	165,653	107,494	26,853
Lisa Park School Roofing:				
Construction and testing services	402,148	388,927	13,221	•
Professional fees	39,607	37,153	2,454	•
Allocation balance	105,998	- -	-	105,998
Total	547,753	426,080	15,675	105,998
Total Capital Projects Fund	847,753	<u>591,733</u>	123,169	132,851
Total Construction in Progress	\$ 2,183,516	\$ 1,484,619	\$ 469,661	\$ 229,236

10) LONG-TERM DEBT

a) Bonds payable:

The following is a summary of changes in bonds payable:

Description of <u>Bonds Payable</u> General Obligations: Ad Valorem Bonds	Payable June 30, 1996	<u>Retired</u>	Payable <u>June 30, 1997</u>	Year End June 30, 1997 Interest Expense
Series 1993	12,520,000	(2,165,000)	10,355,000	605,205
Total	\$ 12,520,000	\$ (2,165,000)	\$ 10,355,000	\$ 605,205

General obligation bonds payable are represented by the following issues:

Description of Bonds Payable	Date of Issuance	Interest <u>Rate</u>	Original Amount of <u>Issue</u>		
General Obligations: Ad Valorem Bonds:					
Series 1993	2/17/93	3.35 - 5.10%	\$ 14,390,000		

Debt Service requirements for bonds payable for the year ending June 30, 1998 and to maturity follows:

Description	Year EndingJune 30,1998		July 1, to Ma	
Bonds Payable	<u>Principal</u>	Interest	Principal	Interest
General Obligations: Ad Valorem Bonds:				
Series 1993	\$ 2,310,000	\$ 508,863	\$ 8,045,000	\$ 831,268

Principal and interest on Ad Valorem Bonds will be paid from the levy and collection of ad valorem taxes as discussed in note 5.

Debt Service requirements for bonds payable subsequent to June 30, 1997 follow:

Year Ending June 30,	Payment <u>Date</u>	<u>Principal</u>	<u>Interest</u>	Total
	9/1/97	\$ -	\$ 254,431	\$ 254,431
	3/1/98	2,310,000	254,432	2,564,432
1998		2,310,000	508,863	2,818,863
	9/1/98	-	200,724	200,724
	3/1/99	2,475,000	200,724	2,675,724
1999		2,475,000	401,448	2,876,448
	9/1/99	-	140,705	140,705
	3/1/00	2,660,000	140,705	2,800,705
2000		2,660,000	281,410	2,941,410
	9/1/00	_	74,205	74,205
	3/1/01	2,910,000	74,205	2,984,205
2001		2,910,000	148,410	3,058,410
		\$ 10,355,000	<u>\$ 1,340,131</u>	\$ 11,695,131

The School Board is legally restricted from incurring long-term debt in excess of 35% of the total gross assessed value (before deductions of exempt property) of all real property in Terrebonne Parish. At June 30, 1997, the statutory limit was approximately \$134,300,000, and the outstanding bonded debt was \$10,355,000.

b) Accrued Compensated Absences:

The following is a summary of changes in the general long-term obligation for accrued compensated absences for accumulated sick leave which may be taken or reimbursed after the balance sheet date:

	General & Specia		
	Reve	<u>enue Funds</u>	
Payable, June 30, 1996	\$	4,104,493	
Add: Amounts earned		1,169,999	
Less: Amounts paid		(242,814)	
Payable, June 30, 1997	\$	5,031,678	
			

c) Capital Leases:

Capital leases are comprised of office and telephone equipment. The obligations for the capital leases are included in the general long-term debt account group. The following schedule presents the future minimum lease payments under capital leases, with the present value of the net minimum lease payments as of June 30, 1997:

Year Ending		
<u>June 30, </u>	<u>Eq</u> ı	<u>uipment</u>
1998	\$	1,175
Total minimum lease payments	\$	1,175
Less amount representing interest		(32)
Present value of minimum lease payments	\$	1,143

d) Summary of General Long-term Debt:

The following is a summary of general long-term obligations transactions for the year ended June 30, 1997:

			(In T	Thou	sands	5)		
	Bonded	Comp	pensated	Ca	pital	Judg	ements	
	<u>Debt</u>	Abs	sences	<u>Lea</u>	ses	<u>Pa</u>	<u>yable</u>	Total
Long-term obligations payable, June 30, 1996	\$ 12,520	\$	4,104	\$	10	\$	925	\$ 17,559
Additions	-		1,170		# ••		63	1,233
Reductions	(2,165)		(242)		(9)		(150)	(2,566)
Total long-term obligations payable, June 30, 1997	\$ 10,355	\$	5,032	<u>\$</u>	1	\$	838	\$ 16,226

11) <u>RETIREMENT SYSTEMS</u>

Substantially all employees of the School Board are members of two statewide retirement systems. In general, professional employees (such as teachers and principals) and lunchroom workers are members of the Teachers' Retirement System of Louisiana; other employees, such as custodial personnel and bus drivers, are members of the Louisiana School Employees' Retirement System. These systems are cost-sharing, multiple-employer defined benefit pension plans administered by separate boards of trustees. Pertinent information relative to each plan follows:

A. <u>Teachers' Retirement System of Louisiana (TRS)</u>

<u>Plan Description</u>. The TRS consists of two membership plans: Regular Plan and Plan A. The TRS provides retirement benefits as well as disability and survivor benefits. Ten years of service credit is required to become vested for retirement benefits and five years to become vested for disability and survivor benefits. Benefits are established and amended by state statute. The TRS issues a publicly available financial report that includes financial statements and required supplementary information for the TRS. That report may be obtained by writing to the Teachers' Retirement System of Louisiana, Post Office Box 94123, Baton Rouge, Louisiana 70804-9123, or by calling (504) 925-6446.

<u>Funding Policy</u>. Plan members are required to contribute a percentage of their annual covered salary for the Regular Plan and Plan A. The School Board is required to contribute at an actuarially determined rate. Member contributions and employer contributions for the TRS are established by state law and rates are established by the Public Retirement Systems' Actuarial Committee. The School Board's employer contribution for the TRS, as provided by state law, is funded by the State of Louisiana through annual appropriations, by deductions from local ad valorem taxes, and by remittances from the School Board.

Contributions required and made to the TRS were as follows:

Fiscal year ended June 30,	 1997	 1996	 1995
TRS Regular:			
Member contribution %	8.00%	8.00%	8.00%
Employer contribution %	16.30%	16.50%	16.20%
Member contribution \$	\$ 4,057,861	\$ 3,206,114	\$ 3,140,467
Employer contribution \$	\$ 8,250,224	\$ 6,627,099	\$ 6,359,355
TRS-Plan A:			
Member contribution %	9.10%	9.10%	9.10%
Employer contribution %	16.30%	16.50%	16.20%
Member contribution \$	\$ 100,081	\$ 80,332	\$ 91,231
Employer contribution \$	\$ 199,981	\$ 145,886	\$ 162,559

Analysis of Funding Progress. An analysis of the funding progress for TRS over the last three fiscal years for which information is available follows:

		(in	millions of	dollars)		
						(6)
						Unfunded
	(1)			(4)		Actuarial
	Actuarial	(2)		Unfunded	(5)	Accrued
Actuarial	Value	Actuarial	(3)	Actuarial	Annual	Liability as
Valuation	of	Accrued	Funded	Accrued	Covered	a Percentage of
<u>Date</u>	<u>Assets</u>	Liability	Ratio	Liability	<u>Payroll</u>	Covered Payroll
1994	\$5,699.6	\$ 9,928.5	57.4%	\$4,228.9	\$2,198.1	192%
1995	\$6,275.3	\$10,570.3	59.4%	\$4,295.0	\$2,199.1	195%
1996	\$7,056.6	\$11,232.8	62.8%	\$4,176.2	\$ 2,254.3	185%

B. Louisiana School Employees' Retirement System (LASERS)

<u>Plan Description</u>. The LASERS provides retirement benefits as well as disability and survivor benefits. Ten years of service credit is required to become vested for retirement benefits and five years to become vested for disability and survivor benefits. Benefits are established and amended by state statute. The LASERS issues a publicly available financial report that includes financial statements and required supplementary information for the LASERS. That report may be obtained in writing to the Louisiana School Employees' Retirement System, Post Office Box 44516, Baton Rouge, Louisiana 70804, or by calling (504) 925-6484.

<u>Funding Policy</u>. Plan members are required to contribute a percentage of their annual covered salary and the school board is required to contribute at an actuarially determined rate. Member contributions and employer contributions for the LASERS are established by state law and rates are established by the Public Retirement Systems' Actuarial Committee. The School Board's employer contribution for the LASERS is funded by the State of Louisiana through annual appropriations.

Contributions required and made to the LASERS were as follows:

Fiscal year ended June 30,		1997	 1996	_	1995
Member contribution %		6.35%	6.35%		6.35
Employer contribution %		6.00%	6.00%		6.00
Member contribution \$	\$	326,746	\$ 243,920	\$	236,133
Employer contribution \$	\$	307,753	\$ 230,573	\$	223,029

Analysis of Funding Progress. An analysis of the funding progress for LSERS over the last three fiscal years follows:

(in thousands of dollars)

(6)Unfunded (1) (4)Actuarial (2) (5) Actuarial Unfunded Accrued Actuarial Actuarial (3) Actuarial Annual Value Liability as Funded Valuation Accrued a Percentage of of Accrued Covered Covered Payroll <u>Liability</u> <u>Ratio</u> <u>Liability</u> <u>Payroll</u> <u>Date</u> <u>Assets</u> 1995 986,376 908,811 108.5% \$205,467 0% \$1,066,498 970,569 109.9% 1996 \$211,178 0% \$1,173,453 \$ 1,067,252 110.0% \$219,265 1997 0%

C. Other Plans

The School Board participates in the Parochial Employees' Retirement System. This plan covers 8 employees (members of the School Board) who are not included in one of the other plans. For the year ended June 30, 1997, the School Board made contributions of \$5,760 and the employees made contributions of \$7,296.

Under the previous Public Law 99-272 (the Consolidated Omnibus Budget Reconciliation Act of 1985), all new employees hired after March 31, 1986 are required to be covered by Medicare Part A in addition to membership in any of the State retirement systems. The contribution rate is 1.45%, matched by the School Board. The School Board made contributions of \$405,509 for the year ended June 30, 1997. There were 1,337 full-time employees covered under this plan.

12) DUE TO/FROM OTHER FUNDS

Amounts due to/from other funds at June 30, 1997 are as follows:

	ļ	Due From		Due To
GENERAL FUND:			•	
Special Revenue Funds	\$	4,536,216	\$	273,005
Fiduciary Funds		-		-
Internal Service Fund		-		95,009
SPECIAL REVENUE FUNDS:				
General Fund		273,005		4,536,216
Special Revenue Fund		26,275		26,275
Internal Service Fund		-		28,072
INTERNAL SERVICE FUND:				
General fund		95,009		-
Special Revenue Fund		28,072		-
FIDÚCIARY FUNDS				
General fund				-
TOTALS	\$	4,958,577	\$	4,958,577

13) TRANSFERS AND OTHER FINANCING SOURCES AND USES

Transfers funded from current revenues during the year ended June 30, 1997 consisted of:

	Trans	sfers
	<u>In</u>	Out
GENERAL FUND: Special Revenue Funds Capital Projects Funds Internal Service Funds Total	\$ 8,484,425 - 8,484,425	\$ 1,766,499 903,254 125,000 2,794,753
SPECIAL REVENUE FUNDS: General Fund Special Revenue Fund Total	1,766,499 152,038 1,918,537	8,484,425 152,038 8,636,463
CAPITAL PROJECTS FUNDS: General Fund Total	903,254	
INTERNAL SERVICE FUNDS General Fund Total	125,000 125,000	
Totals	\$ 11,431,216 <u></u>	\$ 11,431,216

Other financing sources and uses consisted of:

	Seneral Fund	Special evenue Fund
Judgements and settlements	\$ 39,777	\$ B +
Administrative fee - Terrebonne		
Construction Co.	29,428	_
Property disposals	20,978	1,806
Various other sources (uses)	 (10,258)	
Total	\$ 79,925	\$ 1,806

14) TAX-SHELTERED ANNUITY

Employees of the School Board have the option to participate in several deferred compensation programs (tax sheltered annuities) as defined by Internal Revenue Code Section 403(b). The School Board has the responsibility for withholding and remitting contributions from participants to the plans. The various insurance companies who serve as administrators have the responsibility for maintaining a deferred account with respect to each participant, investing the participant's account in accordance with the participant's investment specification and reporting quarterly to the participant on the status of the plans. Current plan reports are provided to participating employees by their respective insurance company.

15) FUND BALANCE RESERVES AND DESIGNATIONS

A summary of changes in fund balance reserves and designations follows:

Fund/Description GENERAL FUND: Reserved:	<u>Jun</u>	e 30, 1996	<u>Add</u>	litions	<u>Deletions</u>	<u>Jun</u>	e 30, 1997
Advance to Assessor's	•	040.070	•		^	•	040 070
salary fund	\$	216,873	\$	400	\$ -	\$	216,873
Other deposits		373,488		100	373,488		100
Debt service		5,574		-	2,438		3,136
Capital Contracts		33,557		-	33,557		-
Designated:		26.246			26.216		
Capital Contracts		26,316		-	26,316 450,000		•
Smoke Detection		150,000		-	150,000 200		•
Prepaid Expense		200		•	200		•
SPECIAL REVENUE FUND: Reserved:							
Employee compensation		72,668		3,782	-		76,450
Capital contracts		-	34	6,492	-		346,492
Technology		-		7,103	-		7,103
Designated:							
Subsequent year's expenditure		60,688	27	76,932	60,688		276,932
Instructional programs		1,180,224	1,13	32,390	1,170,305		1,142,309
Capital contracts		-	10	01,635	-		101,635
Technology		-	98	36,551	•		986,551
DEBT SERVICE: Reserved: Debt service		546,399		_	116,389		430,010
CAPITAL PROJECTS: Reserved:							
Capital Contracts Designated:		558,322	10	03,070	538,223		123,169
Capital Contracts		419,078	58	34,536	328,601		675,013

Reservations of fund balance are established to indicate that portions of the fund balance that are not appropriable for expenditures or that are legally segregated for a specific future use. Designations are established to indicate tentative plans for financial resource utilization in a future period.

Reserved for the Advance to Assessor's Salary Fund:

This reserve was established as an offset against the asset advance to the Assessor's General Fund that does not constitute an available spendable resource of the General Fund.

Reserved for Employee Compensation:

This amount represents the amount reserved by the School Board in the Mineral Trust Special Revenue Fund for the enhancement of compensation in the form of deferred pay for professional school personnel at the building level.

Reserved for Other Deposits:

These reserves were established as an offset against the asset accounts that do not constitute available spendable resources of the General Fund.

Reserved for Debt Service:

This reserve represents the amount held in the Ad Valorem Tax Bond Debt Service Fund and General Fund that is reserved for future payments of principal and interest.

Reserved for Capital Contracts:

This amount represents amounts in the General, 1% Sales Tax, and Building Funds reserved by the School Board for future expenditures on construction contracts and purchases of equipment.

Reserved for Technology:

This amount represents the amount in the 1% Sales Tax Fund reserved for providing, operating and maintaining computers and high technology.

Designated for Capital Contracts:

This amount represents the amount in the General, 1% Sales Tax, and Building Funds designated by the School Board for future expenditures on construction contracts and purchases of equipment.

Designated for Smoke Detection:

This amount represents the amount in the General Fund designated by the School Board for future expenditures on smoke detectors in the schools.

Designated for Instructional Programs:

This amount represents the amounts in the Sales Tax, State Library Allotment, and State Textbooks and Materials Special Revenue Funds designated by the School Board for future expenditures for Instructional Programs.

Designated for Technology:

This amount represents the amount in the 1% Sales Tax Fund designated for providing, operating and maintaining computers and high technology.

16) RETIREMENT HOSPITALIZATION INSURANCE BENEFITS

On March 1, 1977, the School Board approved a plan to provide for the payment of health insurance premiums for eligible retired employees. The School Board will fund the entire health insurance premium for all employees retired prior to March 1, 1977 and for subsequent retirees with thirty years of service at July 1, 1989. Effective July 1, 1989, the School Board discontinued its contribution for health insurance premiums for retirees who were hired on or after July 1, 1989 and limited the percentage of funding for current eligible employees to the level earned prior to July 1, 1989 as follows:

Years of Service As of 7/1/89	Percent Funded	Age of Retirement
10 - 19	33.33% - 63.27%	60
20 - 29	66.60% - 96.57%	Any Age
30	100%	Any Age

The cost of providing for benefits earned prior to July 1, 1989, will be funded by contributions from the State Minimum Foundation Program and the School Board. The cost of providing benefits earned subsequent to July 1, 1989, will be paid by the State Minimum Foundation Program and the employee. The continuation of the contributions by the School Board will be dependent upon available funds in the General Fund and School Food Service Fund for respective retired employees. The hospitalization insurance cost is recognized as an expense as premiums are paid. For the year ended June 30, 1997, those costs by fund type were as follows:

	General	Food Service
Funding Source	<u>Fund</u>	<u>Fund</u>
School and local contributions	\$ 1,492,803	\$ 223,302

At June 30, 1997, the average hospitalization insurance premium funded by the School Board per retired employee was approximately \$1,079. Approximately 782 retired personnel are provided with this benefit.

17) MINIMUM FOUNDATION PROGRAM

In order to attempt to provide a statewide minimum level of education and purportedly guarantee children equal opportunity to the minimum level, the State Department of Education distributes funds to parish school systems under a computational method (formula).

The formula is a statistical model using data from parish financial reports, weighted student population counts, a relative wealth indicator, and a base amount per pupil to allocate funds to parishes under a basic assumption of a 67/33 percent state/parish funding split, subject to the effects of the relative wealth factor. The current year pupil population count is based on data as of October 1, 1996.

The school board must ensure that seventy percent of the state funds are expended on instruction. The definitions of instruction shall provide for: (1) salaries, employee benefits, purchased professional and technical services, instructional materials and supplies, and instructional equipment; (2) pupil support activities; and (3) instructional staff activities. Also required by the formula is that \$27.02 be spent per pupil on textbooks and instructional materials and a statutory requirement that the pupil/teacher ratio for grades K-3 be no greater than 20:1 system wide. Further, the state minimum salary schedules for teachers must continue to be implemented.

Equalization funding received from the State of Louisiana for the year ended June 30, 1997 was \$48,710,084. Of that total, \$47,686,576 was allocated to the General Fund and \$1,023,508 was allocated to Special Revenue Funds.

18) COMMITMENTS AND CONTINGENCIES

Litigation:

Johnny R. Rochel, et al v. Terrebonne Parish School Board. The district court rendered a judgment against the School Board in a personal injury case for the principal sum of \$523,215. Appeals have been exhausted and judgment against the School Board is final. The judgment accrues legal interest from the date of judicial demand. Subsequent to the court's rendering the judgment, the School Board's insurer was liquidated and the Louisiana Insurance Guaranty Association (LIGA) paid its limited principal liability of \$149,900 plus interest on that portion of the judgment for which it was responsible. In August 1996, the School Board entered into a compromise settlement agreement, under which the School Board would pay \$300,000 in two equal annual installments, beginning August 31, 1996, in full satisfaction of this claim. The first of these installments was paid August 31, 1996. The School Board has recorded the remaining installment of \$150,000 to be paid August 31, 1997 as a liability in the General Long-Term Debt Account Group.

JoAnn C. McKinley, et al v. Terrebonne Parish School Board. The district court rendered a \$700,000 consent judgment against the School Board and its insurer involving a personal injury case. The insurance company was experiencing financial difficulty and the State of New York issued a liquidation order. LIGA will assume responsibility for payment of the claim up to its limited principal liability of \$149,900, plus interest on that portion of the judgment for which it is responsible for. The remaining principal amount outstanding of \$550,100, plus \$138,430 of accrued legal interest through the balance sheet date is recorded as a liability in the General Long-Term Debt Account Group. Interest continues to accrue subsequent to the balance sheet.

Louisiana law does not allow judgment creditors to seize property of the School Board in satisfaction of any judgment. Accordingly, the liability is classified as part of the General Long-Term Debt Account Group. At the point the liability has a fixed due date and has been appropriated to be paid from current expendable resources, the liability will be recorded as an expenditure in the General Fund and the appropriate corresponding amount will be removed from the General Long-Term Debt Account Group.

The School Board is subject to other legal proceedings which arise in the normal course of operations. In the opinion of the School Board, the outcome of these proceedings will not materially affect the accompanying general purpose financial statements, and accordingly, no provision for losses has been recorded.

Federal and State Grant Awards:

The School Board received funding under grants from various federal and state governmental agencies. These grants specify the purpose for which the grant moneys are to be used and such grants are subject to audit by the granting agency or its representative. Certain grant moneys received in prior years have not been expended and may require reimbursement to the granting agency.

SUPPLEMENTARY INFORMATION SECTION

SUPPLEMENTAL INFORMATION SPECIAL REVENUE FUND TYPE FUND DESCRIPTIONS

Terrebonne Parish School Board

June 30, 1997

FEDERAL FUNDS

IASA Title I Disadvantaged Education Fund

This fund is used to monitor services provided to educationally disadvantaged children attending schools in Terrebonne Parish that qualify as target areas because of low socio-economic factors. Funds are received through the State from federally funded educational programs. The primary activity is for instruction of students with some support services to assist the academic program in either a reading or math lab setting. In addition, Title I also provides professional and para-professional assistance to kindergarten children whose developmental level is below their chronological level.

IASA Title I Migrant Education

This fund is used to provide additional instruction in reading and math to identified students through an individualized instructional program. Funds are also used to enlist the cooperation of school systems in the recruiting parish area, identify migrant children in these areas, establish contacts with migrant families, and assist in planning educational and social services for migrant children. The areas included are Terrebonne, Lafourche, St. Mary, Assumption, St. James and lower St. Martin Parishes. Program funds are obtained from Federal grants through the State Department of Education. Terrebonne Parish has entered into an interagency agreement with the Lafourche Parish School System to administer the grant this year.

IASA - Title VI

The Title VI Innovative Education Program Strategies Public Law 103-382 (formally Chapter 2) is allocated to support the statewide reform efforts under goals 2000; provide a continuing source of innovation and educational improvement, and meet the special educational needs of at-risk and high-cost students.

Food Service Fund

The Food Service Fund accounts for activities relating to the operations of the School Board's lunch, breakfast, and summer feeding programs. The meals are provided for free or at a reduced price through subsidies from the State and Federal government.

Federal Adult Education Fund

The Adult Education Program offers a basic and remedial academic curriculum to individuals at least 16 years of age or emancipated minors who have not obtained a high school diploma. The curriculum offered is intended to prepare the student for the High School Equivalency Examination. Students successfully completing the examination are awarded the High School Equivalency Examination Diploma.

Federal Vocational Education Fund

The Federal Vocational Educational Fund was established to monitor expenditures of monies received from Federal Vocational Education grants through the State Department of Education. Funding for this grant is through the Carl D. Perkins Act.

JTPA Student Training Fund

These funds are provided by a grant from the Job Training Partnership Act. The program is intended to identify junior high school students who have a potential for dropping out of school and provide them with a supplemental program of academic remediation, preemployment/work maturity skills training and job specific skills training.

Genesis Alternative High School

The Genesis program provides students who are between the ages of 16 through 21, who are in danger of dropping out or who have dropped out of school due to behavioral and/or academic problems and/or economically disadvantaged with an alternative education in order that they may receive a high school diploma or GED. The Genesis program is funded through a funds transfer from the General Fund and JTPA funds.

IASA Title IX Indian Education

This fund is used to monitor a program designed to assist deprived Indian students. Funds are obtained by Federal grants directly from the U. S. Department of Education, Office of Indian Education, and are provided for salaries, aides, support staff, and summer school expenses of eligible Indian students.

Title IV Safe and Drug Free Schools and Communities

This fund monitors expenditures of Federal funds made available to help implement programs related to drug education and prevention as well as Louisiana statutory requirements regarding Drug Education Programs. Program participants include public and non-public school students at all grade levels, as well as teachers and administrators. Federal grants are provided to states for allocation to local educational agencies.

Special Education PL 101-476 Individuals With Disabilities Education Act (IDEA)

These Federal funds are allocated under Part B of the Education for the Handicapped Act as amended by PL 101-476. Such funds are awarded through the State Department of Education and are based on the number of identified handicapped students being served as of the December child count. Funds are used for salaries, contracted services, materials, supplies, travel, equipment, and other expenses necessary to provide full educational opportunities to exceptional children.

IASA Title II - PL 103-382

Title II funds are allocated for teacher training, re-training, and/or in-service to improve the skills of elementary and secondary teachers in the areas of mathematics, science, and english.

Job Training Partnership Act - Adult Education Fund

The JTPA Adult Education Fund was established to monitor federally funded expenditures for programs which qualify for the 8% and IIC Funding Programs. The program is a contract between the Terrebonne Parish School Board and the Terrebonne Parish Consortium.

Medicaid Reimbursement Fund

These federal funds are received from the State Department of Health and Hospitals for reimbursement of services to medicare eligible special education children. Services consist of medical screening, vision screening, hearing screening, and speech therapy services to children with special needs.

U. S. Childcare Development Block Grant Fund

The purpose of this grant is to assist low income families by providing quality early childhood education programs. The Starting Points Preschool Programs establishes developmentally appropriate preschools for at-risk youth. The programs will be directed towards the development of cognitive, social, emotional, communication and motor skills in a manner and at a pace consistent with the needs and capabilities of the individual child.

Goals 2000

The Goals 2000 program is part of the Quality Education Act to provide support for citizens to work together at the local and state levels to develop long range plans to improve education in the communities and in the state. In addition, a portion of the Region III Local Improvement Plan Development Subgrant has been allocated to Terrebonne Parish and is accounted for in this fund. Louisiana Goals 2000 funds are available annually and any unused monies are forfeited.

Public Charter School

Authorized by the Charter School Demonstration Law, the Terrebonne Parish School Board applied for approval from the BESE to solicit proposals to apply for a charter to operate a charter school. The Dyslexia Society of South Louisiana applied and was accepted to operate the Bayou Charter School beginning in the 1996-97 school year. The program will provide a strong phonology base for students in 1st grade classes who are not performing at expected levels in a traditional school setting.

Louisiana Learn Teacher Sub-grant Fund

The overall LA Learn reform plan and associated activities in this fund attempt to build upon the many school improvements already underway in communities across the state. LA Learn is considered the next phase of Goals 2000. These funds are available for one year through subgrants intended to continue to implement the new strategies once the subgrant funds have been used.

STATE FUNDS

Special Education Materials and Supplies

These state funds are allocated for instructional materials, supplies, and equipment for exceptional children. Funds are allocated based on the Minimum Foundation Program.

Special Education Gifted Program

These are state funds allocated for purchasing instructional materials, supplies and equipment for Gifted/Talented Programs. Funds are allocated based on the Minimum Foundation Program.

Special Education Act 17 of 1996

These state funds are allocated for exceptional children in need of extended school year programs. Exceptional students who have a documented significant loss of skill performance during a break in educational programming require an extended school year. The program usually runs for six weeks during the summer months. Salaries of teachers, aides, bus drivers, and instructional materials are funded by this program.

MFP Allotment Fund

The Minimum Foundation Program Allotment Fund was established to monitor state funded expenditures of MFP Allotment monies. Such funds are restricted to use for support of the pupil appraisal program, including clerical support, materials and supplies, non-employee contract services, and pupil appraisal staff travel.

Adult Education - State

The Adult Education Program offers a basic and remedial academic curriculum to individuals who are at least 16 years of age or emancipated minors who have not obtained a high school diploma. The curriculum offered is intended to prepare the student for the High School Equivalency Examination. Students successfully completing the examination are awarded the High School Equivalency Diploma.

Louisiana Quality Education Support Fund

The purpose of this fund is to update library and reference collections and provide materials needed for the dyslexia/multi-sensory program. The program monitors funds allocated to State Approved Parochial Schools and private schools.

Child Search Project

This project is funded with State funds allotted by the Louisiana State Legislature. The coordinator and/or coordinators are hired on a contract basis to make presentations, distribute fliers and posters throughout the parish, contact and interview referral source on each child referred for Childnet, contact and interview parent on each child, and ensure screening is completed on each child referral. The project's objectives are to identify all infants/toddlers with special needs within Terrebonne Parish, to ensure the multidisciplinary

evaluation/assessment and development of an Initial Family Service Plan within 45 days, and to maintain records of referrals and resolutions of those referrals.

MFP Remediation Fund

This fund was established to monitor expenditures of State and 8(g) funds. These funds were allocated to students in certain grade levels who scored less than the Louisiana standards on the language arts or mathematics and written composition, as mandated by Louisiana revised statutes. The remediation program is funded through the Minimum Foundation Program.

Preschool/Early Childhood Block Grant Fund

This fund was established to monitor expenditures of the Early Childhood Development Program. The project is a state funded pre-school pilot program made available by Act 323 of the 1985 Louisiana Legislature. Funds are now made available through the 8(g) block Grant Allocation for Early Childhood Education. The program serves children of low socio-economic backgrounds scoring a developmental age of 3 or 3 1/2 years on the Brigance Preschool Screen for three and four year old children. The program specifically addresses the child's social, physical, and language needs.

MFP School Nurse Program

The MFP School Nurse Fund was established to monitor expenditures of state and local funds in the MFP School Nurse Program. Incoming Fund Transfers represent the local contribution to the Nurse program.

Operating on a parish-wide basis, this program helps students achieve and maintain an optimal level of health by assessing and evaluating their physical, emotional, and mental health. Activities include an analysis of students' health and developmental background, periodic assessment of their well-being, ongoing surveillance of their progress, and remediation of conditions which adversely affect their well-being.

State Library Allotment Fund

The State Library Allotment Fund was established to monitor expenditures of the state library book monies received from the Minimum Foundation Program. Each local school district must determine how much to expend in the three areas (textbooks, library books, school supplies), and handle their own purchasing and disbursing function.

State Textbooks and Materials Fund

The fund was established to monitor expenditures of the Minimum Foundation Program funds for the purchase of textbooks and instructional materials. Local school districts determine how to expend funds in these areas and handle their own purchasing and disbursing function. Accordingly, this fund monitors the portion of the state textbook and supplies monies allotted for textbooks and materials.

8(g) Block Grant Fund

This fund was established to monitor expenditures of 8(g) monies made available by the Louisiana Board of Elementary and Secondary Education (BESE). These funds can only be used to implement programs recommended by the Department of Education and approved by BESE. The Early Childhood Project, the In-School Suspension/Saturday Detention Program, the Multi-Sensory Reading, the High School that Work, the Teaching, Learning: A Matter of Style, the State Distance Learning Network grant, and the Art History in the Elementary Classroom grant are included in the allocation of the funding from this grant.

LOCAL FUNDS

3/4% Sales Tax Fund of 1975

This fund is used to monitor collections and uses of a 3/4 of 1% local sales and use tax. The fund serves partially as a conduit for the transfer of monies to other funds. Operating transfers are made to the General Fund for salary and benefit expenses, and support of plant operation and instruction related expenditures. Fund expenditures include various instruction and instruction support items.

1 Cent Sales Tax Fund of 1997

The Citizens of Terrebonne Parish authorized a 1% sales and use tax effective July 1, 1997. The sales tax is to provide for increased compensation and related employment costs of teachers and other full time personnel except management positions; operating and maintaining computers and high technology; and replacement, repair and maintenance of roofs and mechanical equipment. This fund accounts for the receipt and disbursement of the 1 cent sales tax.

Mineral Trust Fund

This fund was established pursuant to the Board's direction to accumulate mineral royalty revenues accruing to the School Board in excess of \$1,000,000 annually for the purpose of

enhancing compensation in the form of deferred pay for professional school personnel at the building level with funds up to \$1,000,000 annually, as directed by the Board.

Child Care Program

This program provides before and after school care in order for children to remain in a safe, secure and familiar environment of their schools while enjoying activities such as arts and crafts, indoor and outdoor games and educational videos. Time is also set aside each day for the child to complete homework assignments under adult supervision. Only salaries and fringe benefits for the site coordinator and workers are tracked in this fund.

Summer School Enhancement Program

This program addresses classroom instruction during the summer months and/or enhancement activities of registrants at various schools throughout the parish.

8(g) Dyslexia Fund

This fund receives revenue from the Sales Tax and General Funds allocated from the Louisiana Board of Elementary and Secondary Education (BESE). Funds are used to implement programs recommended by the Department of Education and approved by the BESE.

COMBINING BALANCE SHEET ALL SPECIAL REVENUE FUNDS

Terrebonne Parish School Board

	Ψ̈́	Federal Funds	St	State Funds	اد	ocal Funds		Total
ASSETS								
Cash	€9	889,596	()	1	W	4.062.219	69	4.951.815
Receivables:					-		•	
Sales and use tax		•		•		1,977,694		1,977,694
Other		49,349		52		1,651		51,052
Due from other funds		120,244		70,558		108,478		299,280
Due from other governmental units:		•		•		•		
State Department of Education		1,527,480		203,956		17.572		1.749.008
United States Department of		•		•				
Education		54,796		•		•		54.796
Other units		93,187		•		•		93,187
Inventory, at cost		275,887		ı		•		275,887
Prepaid expenses, textbooks							•	•
and materials		•		363,686		•		363,686
Total assets	69	3,010,539	ક્ક	638,252	€>	6,167,614	63	9,816,405

COMBINING BALANCE SHEET ALL SPECIAL REVENUE FUNDS

Terrebonne Parish School Board

June 30, 1997

	ii.	Federal Funds	Ť,	State Funds	_	Local Funds		10 1 0
LIABILITIES					3		!	10101
Accounts payable	↔	306,791	Ø	413,824	↔	617,664	G	1.338.279
Accrued employee benefits		165.078		2.751		8 291		176 120
Due to other funds		1 770 060		044 7EB		27.0		4 500 500
		Š		00/117		2,000,043		4,080,063
Due to other governments		5,275		,		•		5,275
Deferred revenues		37,429		•		7,563		44,992
Total Kabilities		200 000 0				700		
		2,200,003	E	020,333		3,240,051		6,155,229
CHIND BALANCES								
Reserved for:								
Employee compensation		•		•		76,450		76.450
Capital contracts		•		•		346,492		346,492
Technology		•				7,103		7,103
Designated for:								• • •
Subsequent years' expenditures		1		•		276,932		276,932
Capital contracts		1		1		101,635		101,635
Instructional programs		•		9,919		1,132,390		1,142,309
Technology		•		•		986,551		986,551
I force any or a sundering to the		700 707				•		100

723,704

3,661,176

2,927,553

9,919

723,704

723,704

Unreserved - undesignated

fund balances

Total

Total liabilities and fund balances

9,816,405

မာ

6,167,614

မာ

638,252

Ð

3,010,539

COMBINING BALANCE SHEET SPECIAL REVENUE FUNDS FEDERAL FUNDS

Terrebonne Parish School Board

	IA! Disa	IASA Title I Disadvantaged	ΣΣ	IASA Title I Migrant		IASA		Food	Federal Adult	≯	Federal Vocational	~ <u>\$</u>	JTPA Student	Genesis Alternative	sis Itive	IASA Title IX Indian	×	IASA Title IV Safe and	≥
	ш	Education	В	Education		Title VI		Service	Education	Щ	Education	٣	Training	High S	Sch.	Education	Ë	Drug Free	ď
ASSETS	•		,				,												
Cash	63	1	₩	•	6	•	₩	888,873	, ~	↔	•	s,	•	43	•	s,	•	s,	•
Receivables:																			
Other		•		•		•		48,452	•		,		•						•
Due from other funds		•		6,667		•		11,021	•		•		•				•		•
Due from other governmental units:										-									
State Department of Education	-	1,050,927		•		27,530		•	37,080		37,257		٠		•			65,800	8
United States Department of																		•	
Education		•		٠		•		•	•		,		•		•	7,7	54,796		•
Other units		,		•		•		34,313	•		•		3,839	ιχ	35.812	•	•		•
Inventory, at cost		'		,		1		275,887			•		'	:	•		•		•
Total access			4	0	•	01	4					•			·				
i otai asseis	A	/78'0cg'	7	2,007	7	27,535	ß	1,238,346	37,080	'n	37,257	'n	3,839	32	35,812	5 54,796	١	\$ 65,800	န္ဓါ
LIABILITIES																			
Accounts payable	49	43,500	6	5,157	49	5,278	W	108,068	•	49	3,727	43	179	\$ 12.	12,079	·	432		1.008
Accrued employee benefits		112,611		1,486		2,401		•	2,712		4,097		1,548	တ်			8,393	4.	4.198
Due to other funds		894,816		24		19,851		452,838	34,368		28,675		2,112	4	4,347	45,970	970	56,711	711
Due to other governments		•		•		•		5,266	•		•		•	-		-	•		•
Deferred revenues		,		•		,		•	•		758	i	٠				•-	3.8	3,883
Total liabilities	7-	1,050,927		5,567		27,530		566,172	37,080		37,257		3,839	35,	35,812	54,796	796	65,600	18
FUND BALANCES													 						
Unreserved - undesignated		'		'		'		692,374	•		•		'		 - 		-		
fund balances	\$	1,050,927	ω	6,667	φ	27,530	↔	1,258,546	\$ 37,080	₩.	37,257	s,	3,839	\$ 35,	35,812	\$ 54,796		\$ 65,800	8

COMBINING BALANCE SHEET SPECIAL REVENUE FUNDS FEDERAL FUNDS

Terrebonne Parish School Board

		Special						U.S.	U.S. Childcare		_	Public	5	LA Leam		
	Щ	Education PL	-	IASA	JTPA-Adult	본	Medicaid	260	Development	Goals	J	Charter	ĕ	Teacher		
		101-476	}	Title 11	Education		Reimbursement	S S	Block Grant	2000	S	Schools	Sut	Subgrant		Total
ASSETS						• •										
Cash	↔	•	₩	•	s,	69	•	↔	•	ı •	↔	733	49	•	↔	889,596
Receivables:																_
Other		•		•		,	•		•	•		897		•		49,349
Due from other funds		•		,			53,233		•	33,965		15,358		٠		120,244
Oue from other governmental units:																
State Department of Education		229,997		19,640			•		25,628	•		18,429		15,192		1,527,480
United States Department of																
Education		•		•			•		•	•		•		1		54,796
Other units		•		•	10,874	₩.	8,349		•	•		•		•		93,187
inventory, at cost				1		 -	•			'		,		'		275,887
Total assets	49	229,997	49	19,640	\$ 10.874	₹	61,582	S	25,628	\$ 33,965	Ø	35.407	es.	15.197	v i	3 010 539
			ŀ		ı					ł						
LIABILITIES																
Accounts payable	4 >	70,275	₩	8,610	~ >	<i>د</i> ه	10,680	49	•	\$ 33,755	₩	176	69	3,867	49	306,791
Accrued employee benefits		9,992		2	1,403	~	•		2,584	•		3,818		•		165,078
Due to other funds		149,730	-	10,581	9,471		18,115		23,044	210		83		11,316		1.772,262
Due to other governments		•		•			•		•			•		თ		5.275
Deferred revenues		•		•			32,787		•	•		•		•		37,429
Total liabilities		229,997		19,640	10,874	 _{••} ,	61,582		25,528	33,365		4,077		15,132		2,286,835
FUND BALANCES																
Unreserved - undesignated		•		•	-		,		•	•		31 330		1		202 507
Total liabilities and												3		•		120,104
fund bajances	φ	229,997	\$	19,640	\$ 10,874	\$	61,582	4	25,628	\$ 33,965	\$	35,407	∽	15,192	s	3,010,539

COMBINING BALANCE SHEET SPECIAL REVENUE FUNDS STATE FUNDS

Terrebonne Parish School Board

			Special	Special Education							_	LA Quality				MFP
	Mater	Materials and		Gifted		Act 17 of	707	40000	s c	State Adult	_ ;	Education	ξ,	Child Search	ď.	Remediation
ASSETS		Salphies		Tiogram		982	٤	Mr P Allotment		Education	7	Support Fund		Project		- годган
Receivables: Other	↔	•	↔	•	↔	•	↔	•	↔	5	G	•	69	•	⇔	•
Due from other funds		795		31		1		4,601		•	•		•	•	•	25,728
State Department of Education		•		•		17,346		1		24,901		66,538		3,982		1
rrepaid expenses, textbooks and materials		'		'		,		1		'		•		•		1
Total assets	κs	795	↔	31	↔	17,346	€	4,601	€9	24,911	€	66,538	σ	3,982	₩	25,728
LIABILITIES																
Accounts payable	6/ 3	795	49	3	49	248	6	4,586	↔	1	↔	•	ь	168	G	25,725
Accrued employee benefits Due to other funds		' '		' '		17,098		15		586 24,325	1	- 66,538		3,814		' m
Total liabilities		795		31		17,346		4,601		24,911		66,538		3,982		25,728
FUND BALANCES																
Designated for: Instructional programs		1		'		•		,	ļ	I		•		•		•
Fotal liabilities and fund balances	€9	795	မာ	31	ь	17,346	⇔	4,601	↔	24,911	ω	66,538	ω	3,982	ь	25,728

COMBINING BALANCE SHEET SPECIAL REVENUE FUNDS STATE FUNDS

Terrebonne Parish School Board

COMBINING BALANCE SHEET SPECIAL REVENUE FUNDS LOCAL FUNDS

Terrebonne Parish School Board

June 30, 1997

	3/4	3/4% Sales Tax	0	1 Cent Sales Tax	Σ	Mineral	ਹੈ।	Childcare	Sumr	Summer School	Ü	୪(g) Dyslexia		
ASSETS		בהשב		Fund	ž	Irust Fund	P.	Program	Enha 	Enhancement	ļ	Fund		Total
Cash Receivables	69	1,956,145	↔	2,106,074	↔	•	6 9	•	6 9	•	49		49	4,062,219
Sales and use tax		857,656		1,120,038		•		,		•		•		1,977,694
Other		1		1		•		•		1,417		234		1.651
Due from other funds		•		•		76,450		46				31,982		108,478
State Department of Education		1		'		'		'		•		17,572		17,572
Total assets	60	2,813,801	S	3,226,112	\$	76,450	6	46	€9	1,417	₩.	49,788	↔	5,167,614
LIABILITIES Accounts povoble	U	2007	J	77.0	•		•		•		•		•	
Accrued employee benefits	÷	25.555	9	186'77	9	. ,	?	. ,	A	٠ ،	A	30,273 8,291	19	617,664 8 201
Due to other funds		1,094,689		1,506,730		•		46		1,417		3,661		2,606,543
Deferred revenues	ł	1	ļ	•		•		•		•		7,563		7,563
Total liabilities		1,404,479		1,784,331				46		1,417		49,788		3,240,061
FUND BALANCES Reserved for:														
Employee compensation		•		•		76,450		ı		•		•		76.450
Capital contracts		•		346,492				•		•		•		346,492
Technology Designated for:		1		7,103		•		•		•		•		7,103
Subsequent years' expenditures		276,932		•		1				•		•		276 932
Capital contracts		•		101,635		•		•		•		•		101,635
Instructional programs		1.132,390		•				•		٠		•		1 132 390
Technology		•		986,551		•		٠		•		•		986,551
Total fund balances		1,409,322		1,441,781		76,450				'		'		2,927,553
Total liabilities and														
fund balances	w	2,813,801	s,	3,226,112	م	76,450	~	46	æ	1,417	S	49.788	٠,	6,167,614

COMBINING STATEMENT OF REVENUES, EXPENDITURES, AND CHANGES IN FUND BALANCES ALL SPECIAL REVENUE FUNDS

Terrebonne Parish School Board

1997 For the Year Ended June 30,

Seles and use tax	1,243 1,308,235 1,309,478 667,450 70,424 69,620 59,730	\$ 22,119,016 19,723 159,535 102,769 48,040 - 22,449,083 1,820,325	\$ 22,119,016 19,723 1,101,761 1,101,761 1,602,005 1,602,005 1,2,194,995 37,333,354
vices \$ 12 12 13 13 13 15 15 15 15 15 15 15 15 15 15 15 15 15	6, 1, 8, 7, 8, 8, 8, 8, 8, 8, 8, 8, 8, 8, 8, 8, 8,	2, 7, 7,	22,119, 19, 1,101, 1,602, 12,194, 37,333,
vices vices ss sation sation stration	1,243 1,308,235 1,309,478 667,450 70,424 69,620 59,730	19,723 159,535 102,769 48,040 - 22,449,083 1,820,325 1,820,325	19, 1,101, 1,602, 12,194, 37,333, 6,449,
vices vices sation sation stration	1,243 1,308,235 1,309,478 667,450 70,424 69,620 59,730	[2] 2,4	33,109,45 33,109,45 4,60 109,45 109,45 109,45 109,45 109,45 109,45 109,45 109,45 109,45 109,45 109,45 109,45 109,45 109,45 109,45 109,45 109,45 109,45 109,45 109,45 109,45 109,45 109,45 109,45 109,45 109,45 109,45 109,45 109,45 109,45 109,45 109,45 109,45 109,45 109,45 109,45 109,45 109,45 109,45 109,45 109,45 109,45 109,45 109,45 109,45 109,45 109,45 109,45 109,45 109,45 109,45 109,45 109,45 109,45 109,45 109,45 109,45 109,45 109,45 109,45 109,45 109,45 109,45 109,45 109,45 109,45 109,45 109,45 109,45 109,45 109,45 109,45 109,45 109,45 109,45 109,45 109,45 109,45 109,45 109,45 109,45 109,45 109,45 109,45 109,45 109,45 109,45 109,45 109,45 109,45 109,45 109,45 109,45 109,45 109,45 109,45 109,45 109,45 109,45 109,45 109,45 109,45 109,45 109,45 109,45 109,45 109,45 109,45 109,45 109,45 109,45 109,45 109,45 109,45 109,45 109,45 109,45 109,45 109,45 109,45 109,45 109,45 109,45 109,45 109,45 109,45 109,45 109,45 109,45 109,45 109,45 109,45 109,45 109,45 109,45 109,45 109,45 109,45 109,45 109,45 109,45 109,45 109,45 109,45 109,45 109,45 109,45 109,45 109,45 109,45 109,45 109,45 109,45 109,45 109,45 109,45 109,45 109,45 109,45 109,45 109,45 109,45 109,45 109,45 109,45 109,45 109,45 109,45 109,45 109,45 109,45 109,45 109,45 109,45 109,45 109,45 109,45 109,45 109,45 109,45 109,45 109,45 109,45 109,45 109,45 109,45 109,45 109,45 109,45 109,45 109,45 109,45 109,45 109,45 109,45 109,45 109,45 109,45 109,45 109,45 109,45 109,45 109,45 109,45 109,45 109,45 109,45 109,45 109,45 109,45 109,45 109,45 109,45 109,45 109,45 109,45 109,45 109,45 109,45 109,45 109,45 109,45 109,45 109,45 109,45 109,45 109,45 109,45 109,45 109,45 109,45 109,45 109,45 109,45 109,45 109,45 109,45 109,45 109,45 109,45 109,45 109,45 109,45 109,45 109,45 109,45 109,45 109,45 109,45 109,45 109,45 109,45 109,45 109,45 109,45 109,45 109,45 109,45 109,45 109,45 109,45 109,45 109,45 109,45 109,45 109,45 109,45 109,45 109,45 109,45 109,45 109,45 109,45 109,45 109,45 109,45 109,45 109,45 109,45 109,45 109,45 109,45 109,45 109,45 109,45 109,45 109,45 109,45 109,4
vices vices s sation sation stration	1,243 1,308,235 1,309,478 667,450 70,424 69,620 59,730	[2] 2,4	333,456, 446, 456, 456, 456, 456, 456, 456,
sation sation stration stration	1,243 1,308,235 1,309,478 667,450 70,424 69,620 59,730	[2] 2,4	109 109 109 109 109 109 109 109 109 109
ss 12 13 14 4 4 4 4 4 4 4 4 4 4 4 4 4 4 4 4 4	1,308,235 1,309,478 667,450 70,424 69,620 59,730	[2] 2,4	333, 449, 449, 449, 449, 449, 449, 449,
sation sation stration	1,309,478 667,450 70,424 69,620 59,730	7, 5, 5	333, 449,
sation attion stration	86 7, 69 9, 69 9, 69	2,449, 1,820,	333,36 449,58
stration	667,450 70,424 69,620 59,730	5,513,839	6,449,583
cation stration	667,450 70,424 69,620 59,730	5,513,839	6,449,583
cation stration	667,450 70,424 69,620 59,730	5,513,839	6,449,583
stration	70,424 69,620 59,730	1,820,325	000 700 0
stration	69,620 59,730	8	2,281,003
s s stration	59,730	32,585	265,394
S Stration	•	393,407	710.048
s iff stration	240,628	1,055,274	5.590,312
		-	• •
	177,573	384,358	1.761.296
	195,608	529,989	1,893,853
	40	286,009	290,469
School administration 87,988	4,275	502,975	595,238
Business services 78,583	822	69,204	148,609
Plant services 108,444	15,813	500,713	624,970
Food services 6,131,785	•	560,894	6,692,679
rtation 23,	16,722	394,749	434,528
Central services 12,800	16	34,949	47,765
Community services 118,196	•	15,113	133,309
Facilities acquisition 13,363	•	892,887	906,250
Total expenditures 14,319,315	1,518,721	12,987,270	

s (dericiency) of revenues expenditures

(209, 243)

(744,512)

9,461,813

8,508,058

COMBINING STATEMENT OF REVENUES, EXPENDITURES, AND CHANGES IN FUND BALANCES ALL SPECIAL REVENUE FUNDS

Terrebonne Parish School Board

For the Year Ended June 30, 1997

CATHED EINIGING SOLIDORS (1950)	Federal Funds	State Funds	Local Funds	Total
Operating transfers in Operating transfers out Indirect costs received (paid) Other sources (uses)	\$ 824,336 - (211,567) 555	\$ 207,985 - (4,486) 1,251	\$ 886,216 (8,636,463)	\$ 1,918,537 (8,636,463) (216,053) 1,806
Total other financing sources (uses)	613,324	204,750	(7,750,247)	(6,932,173)
AND OTHER SOURCES OVER EXPENDITURES AND OTHER USES	(131,188)	(4,493)	1,711,566	1,575,885
FUND BALANCES				
Beginning of year Equity transfer	854,892	14,412	1,299,168	2,168,472 (83,181)
End of year	\$ 723,704	\$ 9,919	\$ 2,927,553	\$ 3,661,176

COMBINING STATEMENT OF REVENUES, EXPENDITURES, AND CHANGES IN FUND BALANCES SPECIAL REVENUE FUNDS FEDERAL FUNDS

Terrebonne Parish School Board

COMBINING STATEMENT OF REVENUES, EXPENDITURES, AND CHANGES IN FUND BALANCES SPECIAL REVENUE FUNDS FEDERAL FUNDS

Terrebonne Parish School Board

	IASA Title IV Safe and	Special Education PL	IASA	JTPA-Adult	Medicaid		Goals	Public Charter	Leam Teacher	
REVENUES Local course:	2017	0/1	I tile 11	Education	Kelmoursement	Block Grant	888	Schools	Subgrant	Total
Interest eamed		· •		·		•	٠ ده	•	€0	\$ 26.537
Charges for services Other	4 7 1 4	•	•	•	•	•	•		•	1,101,761
State sources	- ·	• •		• •		•	• 1	2,069	•	5,780
Federal sources	275,585	1,105,042	117,813	45,338	90,549	76,656	143,799	73 634	5	12 194 995
Total revenues	279,296	1,105,042	(− 1	45,338	90,549	[8]	143,799	76,600	204 017	13,574,803
EXPENDITURES										
Instruction:	•									
Regular	139	. 040	•	•		•	•	112,602	155,553	268,294
Agult education	. ,	060,162	•	- 707 68	25,657	•	•	•	12,970	390,254
Vocational education	•		•) **	4 (• '	•	1	1 00 1	163,189
Other programs	•	•	1,430	•	•	76.199	•	• •	15.487	4 294 410
Support services:			-					1	7	0.1.27.
Student services	239,658	408,266	•	•	22,536	•		•	•	1,199,365
Instructional staff	17,919	315,520	111,233	•	•	•	143,724	3,931	4,593	1,168,256
General administration	100	579	8	1	20	•	75		•	4,420
School administration			• !	285	•	•	•	19,678	•	87,988
Business services	869	38,705	1,416	789	•	•	•	271	•	78,583
Food services	8	180,61	4	904	•	•	•	32	•	•
Student transportation	202	10.408	•	•	•	•	•	, 6	•	6,131,785
Central services	12	1,429		٠ ٦	• 1		•	291,0	•	73,05
Community services	11.936		•	r '	• •	•	• 1	37	, 96.	12,800
Facilities acquisition	•	•	•	•	•	•	•	142	108,7	10,190
Total expenditures	270,886	1,072,048	114,203	45,689	88,243	76,199	143,799	142,755	199,415	14,319,315
Excess (deficiency) of revenues									•	
over expenditures	8,410	32,994	3,610	(351)	2,306	457	•	(66, 155)	4,602	(744,512)
OTHER FINANCING SOURCES (USES) Operating transfers in	•	•	•	354		000				0.00
Indirect costs received (paid)	(8,410)	(32,994)	(3,610)	3	(2,306)	(2,356)		(5,070)	(4,602)	(211,567)
Criner sources (uses) Total other financing	•	· 		•	-	•		-	•	555
sources (uses)	(8,410)	(32,994)	(3,610)	351	(2,306)	(457)		97,485	(4,602)	613,324
EXCESS (DEFICIENCY) OF REVENUES AND OTHER SOURCES OVER EXPENDITURES AND OTHER USES	•	•	•	•	•	•	•	31,330	•	(131,188)
								· ·		
Beginning of year	•	,	•	•		•	•	•		854.892
End of year		\$		8	8	2	2	s 31,330	S	\$ 723,704

CHANGES IN FUND BALANCES SPECIAL REVENUE FUNDS STATE FUNDS

Terrebonne Parish School Board

For the Year Ended June 30, 1997

MFP Remediation Program	\$ 72,833 72,833	- · · · 090'99	5,683 - , 466 542	72,833	• •		
Child Search Project	\$ 13,054 13,054		13,054	13,054			
LA Quality Education Support Fund	\$ 66,538 66,538	2,764	63,774	96,538			
State Adult Education	\$ 90,526 90,526	69,620	13,749 40 425 6,330 -	90,526		•	
MFP Allotment	\$ 59,095 59,095	1,207	48,786	59,268	173	173	,
Act 17 of 1996	\$ 59,836 59,836	35,105	4,701	59,836		•	
Special Education Gifted Program	\$ 4,433 4,433	8,866 -		8,866	4,433	4,433	
Materials and Supplies	\$ 22,482 22,482	. 22,482		22,482		•	

Student transportation Central Services Total expenditures General administration School administration Vocational education Other programs Support services: Plant services

revenues over expenditures Excess (deficiency) of

OTHER FINANCING SOURCES (USES)
Operating transfers in
Indirect costs received (paid) Other sources (uses) Total other financing sources (uses) EXCESS (DEFICIENCY) OF OTHER SOURCES OVER AND OTHER USES

EUND BALANCES
Beginning of year
End of year

CHANGES IN FUND BALANCES SPECIAL REVENUE FUNDS STATE FUNDS

Terrebonne Parish School Board

Total	1,308,235 1,309,478	667,450 70,424 69,620 59,730 240,628	177,573 195,608 40 4,275 15,813 16,722 16,722	(209,243) 207,985 (4,486) 1,251	204,750	14.412
ļ	به ا					م
LA Division of the Arts	1,243		1,243	• • •	•	
ļ	٠ <u>+</u>					•
8 (g) Block Grant	158,187 158,187	2,383	50,943	(6,233)	6,233	, , , , , , , , , , , , , , , , , , ,
	ب					
State Textbooks & Materials	579,994 579,994	665,067 - 59,730 -	724,797	(144,803) 148,038 (4,486) 1,251	144,803	
 	•• ••		 	65 l	. 🔝	^ ~ a
State Library Afforment	\$ 55,72 55,72		60,216	(4,493)	(4,493)	14,412
 - -	් පුළු පුළු		[전	⊋ ± · ·	Σ '	
MFP School Nurse Program	62,1		111,032	(48,931)	48.931	
MFP	φ					
Earty Childhood Program	63,425	63,602	63,602	(177)	177	
	∞					6
	Local sources State sources Total revenues	EXPENDITURES Instruction: Regular Special Adult education Vocational education Other programs	Sudent services: Student services Instructional staff General administration School administration Business services Plant services Student transportation Central Services Total expenditures	Excess (deficiency) of revenues over expenditures OTHER FINANCING SOURCES (USES) Operating transfers in Indirect costs received (paid) Other sources (uses)	Sources (uses) EXCESS (DEFICIENCY) OF REVENUES AND OTHER SOURCES OVER EXPENDITURES AND OTHER USES	FUND BALANCES Beginning of year End of year

COMBINING STATEMENT OF REVENUES, EXPENDITURES AND CHANGES IN FUND BALANCES SPECIAL REVENUE FUNDS LOCAL FUNDS

Terrebonne Parish School Board For the Year Ended June 30, 1997

	3/4% Sales	s Tax	<u>,</u>	Cent Sales	Mineral Trust Eund	Childcare	Summer School	8(g) Dyslexia		
REVENUES		İ	-	2	200	- Logialia	Ciliarkerien	DUD'L		OCB
Local sources										
Sales and use tax	\$ 10,1	10,193,380	4	11,925,636	•	•	•	•	•	22,119,016
Tuition		•		1	•	•	•	19,723		19,723
interest earned		89.114		70,421	•		•	•		159,535
State courses		•		•	•	100,059	2710	•		102,769
		' ! !			•	•	•			
i otal revenues	10,282,	62,494	-	11,996,057	•	100,059	2,710	67,763		22,449,083
EXPENDITURES										
Instruction:										
Regular	, O	1,042,776	•	4,206,830	•	•	•	264,233		5.513.839
Special		8,636	•	1,811,689	•	•	•	•		1.820.325
Adult education		•		32,585	•	•	•	•		37.585
Vocational Education	<u>.</u>	118,033		275,374	•	•	•	•		393.407
Other programs	••	39,971		892.811	•	100,059	2 710	49 723		1 055 274
Support services		 - - -				}	_	A 7 1 2 1		1131000
Student services		256		384,102	•	•	•	1		287 259
Instructional staff	•	34.928		374 480	•	•	•	120 584		200,000
General administration	-	124,179		161 830	•		•	100,021		500,500
School administration	•	2 912		200			•	•		200,003
Business Services		273		61 401	•	•	•	. 1001		505,975
Plant services		2 5		497.435	•	•	•	600/		68,204 204,204
Frod services		2,400		104 UST	•	•	•	4		500,713
Student transportation		•		304,340	•	•	•	•		560,894
Central convices		. 450		204,740	•	•	•	•		394,749
Commission		n () ()		20,402	•	•	•	78		34,949
				511,01	•	•	•	•		15,113
racilities acquisition	ļ	,		892,887	•	•	•	•		892,887
l otal expenditures	1.8	1,380,028	=		•	100,059	2,710	411,678		12,987,270
Excess (deficiency) of revenues										
over expenditures	₩ ₩	8,902,466		903,262	0	•	•	(343,915)		9,461,813
OTHER FINANCING SOURCES (USES)										
Operating transfers in	Ş	1607		538,519	3,782	•	•	343,915		886,216
Total other financing	(0)	(0,020,403)		•		'	•	•		(8,636,463)
sonuces (nses)	(8,63	(8,636,463)		538,519	3,782	•	•	343,915		(7,750,247)
EXCESS (DEFICIENCY) OF REVENUES AND OTHER SOURCES OVER										
EXPENDITURES AND OTHER USES	26	266,003	-	1,441,781	3,782	•	•	•		1,711,566
FUND BALANCES Beginning of year	1,226.	6,500		O	72,668	•	•	•		1,299,168
Equity Transfer		(83,181)								- 1
		775.5		-1	C4'0/					2,927,553

SUPPLEMENTAL INFORMATION PROPRIETARY FUND TYPE INTERNAL SERVICE FUNDS

Terrebonne Parish School Board

June 30, 1997

Loss Fund

The Loss Fund was created pursuant to Board direction and placed the proceeds in a dedicated fund to provide for uninsured property and content losses. In addition, this fund serves to accumulate resources sufficient to handle all property and casualty losses which fall within any deductible conditions or any self-insured retention program developed in the future.

Workers' Compensation Fund

The Workers' Compensation Claims Fund was created pursuant to Board direction for payment of workers' compensation claims not covered by insurance policies. Revenues and Other Financing Sources of the fund include interest earnings and premiums charged to other system funds through the use of internally determined workers' compensation rates. Other Financial Uses include an excess loss insurance policy, claims administration, loss control expenses, compensation payments, and medical expenses disbursed to or for claimants. The estimated liability for compensation claims existing at year end, as determined by the program administrator, is recognized in the accounts for financial reporting purposes.

Group Insurance Claims Fund

The Group Insurance Claims Fund was created pursuant to Board direction to monitor operating results of a partially self-insured group health and dental insurance program for both active and retired personnel. Other Financing Sources of the fund include interest earnings and premiums charged to other system funds through the use of internally determined insurance premiums. Other Financing Uses include claims paid and estimated claims incurred but not yet paid or filed at year end.

Statement B -1

COMBINING BALANCE SHEET PROPRIETARY FUND TYPE INTERNAL SERVICE FUNDS

Terrebonne Parish School Board

June 30, 1997

			Group	
	Loss	Workers	Insurance	
	<u>Fund</u>	Compensation	Claims Fund	Total
<u>ASSETS</u>				
Current assets:				
Cash	\$ 303,177	\$ 262,381	\$ 3,626,206	\$ 4,191,764
Cash with fiscal agents	-	45,000	-	45,000
Due from other funds		101,419	21,662	123,081
Total current assets	\$ 303,177	\$ 408,800	\$ 3,647,868	\$ 4,359,845
LIABILITIES				
Current liabilities:				
Accounts payable - claims	5,000	15,423	129,769	150,192
Accrued employee benefits - estimated liability for				
outstanding claims	-	230,720	2,383,167	2,613,887
Other Liabilities		1,992	9,389	11,381
Total current liabilities	5,000	248,135	2,522,325	2,775,460
FUND EQUITY		•		
Retained earnings:				
Unreserved:				
Designated for uninsured losses	298,177		_	298,177
Designated for insurance	· •	160,665	1,125,543	1,286,208
				1,200,200
Total fund equity	298,177	160,665	1,125,543	1,584,385
Total liabilities and				
fund equity	<u>\$ 303,177</u>	\$ 408,800	<u>\$ 3,647,868</u>	\$ 4,359,845

COMBINING STATEMENTS OF REVENUES EXPENSES AND CHANGES IN RETAINED EARNINGS PROPRIETARY FUND TYPE INTERNAL SERVICE FUNDS

Terrebonne Parish School Board

	Loss Fund	Workers Compensation	Group Insurance Claims Fund	Total
NON-OPERATING REVENUES Interest earned	\$ 14,102	t 0.440	e 402.040	6 047.404
Insurance premium billings	\$ 14,102 	\$ 9,119 460,587	\$ 193,940 10,851,680	\$ 217,161 11,312,267
Total non-operating revenues	14,102	469,706	11,045,620	11,529,428
NON-OPERATING EXPENSES				
Claims expense Reinsurance and	-	277,145	11,041,509	11,318,654
administration fees	183,685	140,310	1,626,218	1,950,213
Total non-operating expenses	183,685	417,455	12,667,727	13,268,867
Income (loss) before operating transfers	(169,583)	52,251	(1,622,107)	(1,739,439)
OPERATING TRANSFERS				
Operating transfer in	125,000	•	-	125,000
NET INCOME (LOSS)	(44,583)	52,251	(1,622,107)	(1,614,439)
RETAINED EARNINGS				
Beginning of year	342,760	108,414	2,747,650	3,198,824
End of year	\$ 298,177	\$ 160,665	<u>\$ 1,125,543</u>	\$ 1,584,385

COMBINING STATEMENT OF CASH FLOWS PROPRIETARY FUND TYPE - INTERNAL SERVICE FUNDS

Terrebonne Parish School Board

	Loss Fund	Workers Compensation Fund	Group Insurance Claims Fund	Total
CASH FLOWS FROM NON-CAPITAL FINANCING ACTIVITIES Premiums collected, received				
or recovered	\$ -	\$ 460,623	\$ 10,879,005	\$ 11,339,628
Claim expenses paid	(178,685)	(466,002)	(9,984,136)	(10,628,823)
Reinsurance and administrative				
fees paid Operating transfers in	125.000	(140,310)	(1,626,218)	(1,766,528)
Operating transfers in Cash provided (used) by non-capital	125,000			125,000
financing activities	(53,685)	(145,689)	(731,349)	(930,723)
CASH FLOWS FROM INVESTING ACTIVITIES				
Interest income	14,102	9,119	195,149	218,370
Net cash provided (used) by investing activities	14,102	9,119	195,149	218,370
NET INCREASE (DECREASE) IN CASH AND CASH EQUIVALENTS	(39,583)	(136,570)	(536,200)	(712,353)
CASH AND CASH EQUIVALENTS AT	•	, , ,		(, , , , , , , , , , , , , , , , , , ,
Beginning of year	342,760	443,951	4,162,406	4,949,117
End of year	\$ 303,177	\$ 307,381	\$ 3,626,206	\$ 4,236,764
CASH AND CASH EQUIVALENTS AT END OF THE YEAR CONSISTED OF:				
Cash	303,177	262,381	3,626,206	4,191,764
Cash with fiscal agent	· · · · · · · · · · · · · · · · · · ·	45,000	. , ,	45,000
	\$ 303,177	\$ 307,381	\$ 3,626,206	\$ 4,236,764

SUPPLEMENTAL INFORMATION FIDUCIARY FUND TYPE FUND DESCRIPTIONS

Terrebonne Parish School Board

June 30, 1997

IRC Section 125 Employee Benefits Fund

This fund accounts for disbursement of reimbursement benefits to employees participating in the School Board's Internal Revenue Code Section 125 Employee Benefits (Cafeteria) Plan. Deposits consist of payroll deductions for participating personnel. Disbursements are processed and reimbursement checks are issued by an appointed independent administrator. Interest earnings on the fund checking account are recognized in the General Operating Fund. The School Board installed its Cafeteria Plan during the year ended June 30, 1987. The plan provides for tax sheltered payment of certain employee benefit expenses, principally, group term hospitalization and life insurance.

School Activity Accounts

Each of the schools in the parish accounts for monies held by the school through the use of school activity accounts, and at the secondary level, where appropriate, athletic activity accounts, and stadium maintenance accounts. The accounting records are maintained at each facility under the supervision of the school principal. Year-end statements of receipts and disbursements are prepared by the school administrator and transmitted to the Assistant Superintendent of Administration and Statistics.

Each school activity account monitors proceeds expended for a variety of activities such as sales of concessions, student pictures, student club activities, and various other expenditures for instructional and school operating supplies.

Athletic accounts monitor revenues and expenditures related to various athletic programs, including the costs of equipment, supplies and services required in the program.

Stadium maintenance accounts monitor costs of operation and maintenance of athletic facilities. Schools using such facilities are charged a pro-rated facility use fee based upon the number of events held in the facility, and the direct cost of custodial services.

COMBINING BALANCE SHEET FIDUCIARY FUND TYPE AGENCY FUNDS

Terrebonne Parish School Board

June 30, 1997

	125	Section Employee Senefits	A	School ctivity Fund		Total
ASSETS						
Cash Investments	\$	10,903	\$	996,717 45,562	\$	1,007,620 45,562
Total assets	\$	10,903	\$	1,042,279	\$	1,053,182
LIABILITIES						
Other liabilities	\$	10,903	\$	1,042,279	_	1,053,182
Total liabilities	<u>\$</u>	10,903		1,042,279	\$	1,053,182

COMBINING STATEMENT OF CHANGES IN ASSETS AND LIABILITIES FIDUCIARY FUND TYPE AGENCY FUNDS

Terrebonne Parish School Board

	;		Balance	nce 6/30/96								ш	Balance 6/30/97	
	Sec	IRC Section 125					ı				Sec	IRC Section 125	School	
	<u></u> 교	Employee <u>Benefits</u>		Activity <u>Fund</u>	ŏ	Combined <u>Total</u>	¥	Additions	Deletions	ons	μ _φ	Employee Benefits	Activity Fund	Combined Total
ASSETS Cash and investments Cash and investments	es	13,080	€9	969,119	€9	13,080 969,119	es .	73,160	6	2,177	↔	10,903	1,042,279	\$ 10,903 1,042,279
Due from other funds		76				76				76			217,21	70: '000':
Total assets	43	13,156	€>	969,119	4	982,275	₩	73,160	€	2,253	₩	10,903	\$ 1,042,279	\$ 1,053,182
LIABILITIES Due to other funds	€\$	•	€	•	€>	1	€		€		€>	. .	69	· ·
Other liabilities Other liabilities		13,156		969,119	į	13,156 969,119		73,160		2,253		10,903	1,042,279	10,903
Total fiabilities	€>	13,156	↔	969,119	မာ	982,275	€\$	73,160	es	2,253	↔	10,903	\$ 1,042,279	\$ 1,053,182

COMBINING STATEMENT OF CHANGES IN ASSET BALANCES FIDUCIARY FUND TYPE AGENCY - SCHOOL ACTIVITY ACCOUNTS

Terrebonne Parish School Board For the Year Ended June 30, 1997

Acadian			Balance				Balance
Bayou Black 9,660 36,134 37,501 6, Bayou Cane - Adult Education 4,605 9,448 9,820 4, Bayou Cane - Adult Education 10,874 30,230 28,235 12, Bourg 7,889 86,232 74,475 19, Bourgois 67,961 395,299 376,920 86, Broadmoor 15,082 137,412 117,815 34, Caidwell 19,509 62,148 61,388 20, Caidwell 1,351 97,841 77,954 21, Dularge Elementary 19,904 26,733 29,029 17, Dularge Elementary 19,904 26,733 29,029 17, Dularge Elementary 19,904 26,733 29,029 17, East Street 79 10,493 10,352 Ellender Memorial High 117,937 360,712 413,801 64, Elysian Fields 25,136 70,556 79,461 16, Elysian Fields 26,136 16, Elysian Fields 26,136 16, Elysian Fields 26,136 16, Elysian Fields 26,136 16, Ely	Schools		<u>6/30/96</u>	<u>Additions</u>		<u>Deletions</u>	<u>6/30/97</u>
Beyout Cane - Adult Education 4 (806) 9,448 9,820 4,800 Boudreaux Canal 10,874 30,230 28,235 12,875 Bourg 7,689 86,232 74,475 19,81 H. L. Bourgeois 67,961 395,299 376,820 86,821 Broadmoor 15,082 137,412 117,815 34,021 Caldwell 19,509 62,148 61,388 20,029 17,7,1854 Caldwell 19,509 62,148 61,388 20,029 17,7,1854 21,323 29,029 17,7,954 21,223 29,029 17,7,954 21,223 29,029 17,7,854 21,223 29,029 17,7,954 21,233 29,029 17,7,954 21,233 29,029 17,7,954 21,233 29,029 17,7,954 21,233 29,029 17,7,954 21,233 29,029 17,7,956 21,333 29,029 17,7,954 21,233 29,029 17,7,954 21,233 29,029 17,24 22,24 22,24 22,24 22,24		\$	•	\$ 108,016	\$;	101,519	\$ 65,263
Boudreaux Canal Bourg T, 689 Bourg T, 689 B6,232 T, 4,475 19, Bourg T, 689 B6,232 T, 4,475 19, Broadmoor T, 689 B7, 681 B7, 681 B7, 682 B7, 681 B7, 682 B7, 682 B7, 683 B7, 68			•	36,134		37,501	8,293
Bourg 7,689 86,232 74,475 19, H. L. Bourgeois 67,981 395,299 376,920 86, H. C. Bourgeois 67,981 395,299 376,920 86, H. C. Bourgeois 67,981 395,299 376,920 86, H. C. Bourgeois 15,082 137,412 117,815 34, Caldwell 19,509 62,448 61,388 20, Coteau Bayou Blue 1,351 97,841 77,954 21, Dularge Elementary 19,904 26,733 29,029 17, Dularge Middle 5,150 45,380 38,586 11, East Hourn 9,267 39,988 41,865 7, East Street 79 10,493 10,352 Ellender Memorial High 117,937 360,712 413,801 64, Elysian Fields 25,136 70,556 79,461 16, Evergreen Jr. High 34,104 153,901 148,021 39, Gonesis 2,179 42,397 16,042 28, Grenesis 2,179 42,397 16,042 28, Grand Caillou Elementary 7,005 48,765 48,700 7, Grand Caillou Middle 4,228 55,085 55,786 3, Grenewood 3,734 35,671 31,267 8, Honduras 11,727 46,044 50,820 6, Hourna Jr. High 25,771 168,800 184,693 9, Lacache 16,935 84,697 78,401 23, Eaglor Park 9,954 13,143 20,250 2, Lisa Park 30,489 109,473 105,304 34, Little Caillou Middle 22,084 100,927 107,994 15, Montegut Elementary 9,698 37,299 35,075 11, Montegut Middle 22,084 100,927 107,994 15, Montegut Middle 17,531 27,691 22,233 22, Montegut Middle 17,531 27,691 22,2	•		•	*		9,820	4,233
H. L. Bourgeois 67,961 395,299 376,920 86,				30,230		28,235	12,869
Broadmoor	•			•		74,475	19,446
Caldwell 19,509 62,148 61,388 20, Coteau Bayou Blue 1,351 97,841 77,954 21, 20, 20, 20, 20, 20, 20, 20, 20, 20, 20	_		67,961	395,299		376,920	86,340
Coteau Bayou Blue 1,351 97,841 77,954 21, 20,000 Dularge Elementary 19,904 26,733 29,029 17, 20,000 Dularge Middle 5,150 45,380 38,586 11, 20,000 East Street 79 10,493 10,352 21, 20,000 Ellender Memorial High 117,937 360,712 413,801 64, 24, 24, 24, 24, 24, 24, 24, 24, 24, 2			15,082	137,412		117,815	34,679
Dularge Elementary 19,904 26,733 29,029 17, Dularge Middle 5,150 45,380 38,586 11, East Hourna 9,267 39,988 41,865 7, East Street 79 10,493 10,352 Ellender Memorial High 117,937 360,712 413,801 64, Elysian Fields 25,136 70,556 79,461 16, 64, Elysian Fields 25,136 70,556 79,461 16, 64, Elysian Fields 2,179 42,397 16,042 28, 66bson 12,383 29,549 60,083 15, Genesis 2,179 42,397 16,042 28, 60,583 15, Grand Caillou Elementary 7,005 48,765 48,700 7, 7, Grand Caillou Middle 4,228 55,085 55,786 3, 33, 36,671 31,267 8, 4,000 7, Grand Caillou Middle 4,228 55,085 55,786 3,	Caldwell		19,509	62,148		61,388	20,269
Dularge Middle 5,150 45,380 38,586 11, East Houma 9,267 39,988 41,865 7, East Street 79 10,493 10,352 Ellender Memorial High 117,897 380,712 413,801 64, Elysian Fields 25,136 70,556 79,461 16, Evergreen Jr. High 34,104 153,901 148,021 39, Genesis 2,179 42,397 16,042 28, Gibson 12,383 29,549 26,083 15, Grand Caillou Elementary 7,005 48,765 48,700 7, Grand Caillou Middle 4,228 55,085 55,766 3, Greenwood 3,734 35,671 31,267 8, Honduras 11,727 46,044 50,820 6, Houma Jr. High 25,771 168,800 184,693 9, Lacache 16,935 84,697 78,401 23, Legion Park 9,954 <	_		1,351	97,841		77,954	21,238
East Houma East Street Ellender Memorial High 117,937 360,712 413,801 644 Ellysian Fields 25,136 70,556 79,461 16, Evergreen Jr. High 34,104 153,901 148,021 39, Genesis 2,179 42,397 16,042 28, Gibson 12,383 29,549 26,083 15, Grand Caillou Elementary 7,005 48,765 48,700 73, Grand Caillou Middle 4,228 55,085 55,786 3, Greenwood 3,734 35,671 31,267 8, Houma Jr. High 25,771 168,800 184,693 9, Lacache 16,935 84,697 78,401 23, Legion Park 9,954 13,143 20,250 2, Lisia Park 30,489 109,473 105,304 34, Little Caillou 4,252 29,211 29,809 3, Montegut Elementary 9,698 37,299 36,075 11, Montegut Middle 22,084 100,927 107,994 15, Mulberry 32,762 165,392 167,834 30, Oaklawn Jr. High 60,713 84,694 78,638 66, Oakshire 10,291 91,224 86,631 144 Pointe-Aux-Chenes 15,912 41,246 37,042 20, Andrew Price 11,42 6,279 5,966 1, School for Exceptional Children 16,030 184,933 31,953 12,890 74,042 20,844 17,047 17,047 184,044 37,042 20,444 17,047 184,044 37,042 20,444 37,042 20,444 37,042 20,444 37,042 20,444 37,042 20,444 37,042 38,0484 38,048 38,048 38,048 38,048 38,048 38,048 38,048 38,048 38,048 38,048 38,048 38,048 38,048 38,048 38,048 38,048 38,048 38,048 38,048 38,048 38,048 38,048 38,048 38,048 38,048 38,048 38,048 38,048 38,048 38,048 38,048 38,048 38,048 38,048 38,048 38,048 38,048 38,048 38,048 38,048 38,048 38,048 38,048 38,048 38,048 38,048 38,048 38,048 38,048 38,048 38,048 38,048 38,048 38,048 38,048 38,048 38,048 38,048 38,048 38,048 38,048 38,048 38,048 38,048 38,048 38,048 38,048 38,048 38,048 38,048 38,048 38,048 38,048 38,048 38,048 38,048 38,048 38,048 38,048 38,048 38,048 38,048 38,048 38,048 38,048 38,048 38,048 38,048 38,048 38,048 38,048 38,048 38,048 38,048 38,048 38,048 38,048 38,048 38,048 38,048 38,048 38,048 38,048 38,048 38,048 38,048 38,048 38,048 38,048 38,048 38,048 38,048 38,048 38,048 38,048 38,048 38,048 38,048 38,048 38,048 38,048 38,048 38,048 38,048 38,048 38,048 38,048 38,048 38,048 38,048 38,048 38,048 38,048 38,048 38,048 38,048 38,048 38,048 38,048 38,048 38,048 38,048 38,048 38,048 38,048 38,048 3	•		19,904	26,733		29,029	17,608
East Street 79 10,493 10,352 Ellender Memorial High 117,937 360,712 413,801 64. Ellysian Fields 25,136 70,556 79,461 16. Evergreen Jr. High 34,104 153,901 148,021 39. Genesis 2,179 42,397 16,042 28. Gibson 12,383 29,549 26,083 15. Grand Caillou Elementary 7,005 48,765 48,700 7. Grand Caillou Middle 4,228 55,085 55,786 3. Greenwood 3,734 35,671 31,267 8. Honduras 11,727 46,044 50,820 6. Houma Jr. High 25,771 168,800 184,693 9. Lacache 16,935 84,697 78,401 23. Legion Park 9,954 13,143 20,250 2. Lisa Park 30,489 109,473 105,304 34. Little Caillou Middle 22,084 100,927 107,994 15. Montegut Elementary 9,698 37,299 35,075 11. Montegut Middle 22,084 100,927 107,994 15. Mulberry 32,762 165,392 167,834 30. Oaklawn Jr. High 60,713 84,694 78,638 66. Oakshire 10,291 91,224 86,631 14. Pointe-Aux-Chenes 15,912 41,246 37,042 20. Andrew Price 1,142 6,279 5,966 1. School for Exceptional Children 16,030 16,952 20,884 12. Schriever 13,701 70,878 67,535 17. South Terrebonne High 93,309 533,375 533,931 92. Terrebonne High 88,395 338,003 311,954 114. Terrebonne Vocational Rehabilitation Center 6,848 13,953 12,890 7. Village East 12,037 48,156 49,777 10. Vocational Technical High 7,531 53,981 52,354 14. West Park 8,430 38,714 39,840 7,5	Dularge Middle		5,150	45,380		38,586	11,944
Ellender Memorial High Elysian Fields Elysian Fields 25, 136 70,556 79,461 16, Elysian Fields 25, 136 70,556 79,461 16, Evergreen Jr. High 34,104 153,901 148,021 39, Genesis 2,179 42,397 16,042 28, Gibson 12,383 29,549 26,083 15, Grand Caillou Elementary 7,005 48,765 48,700 7, Grand Caillou Middle 4,228 55,085 55,786 3, Greenwood 3,734 35,671 31,267 8, Hourna Jr. High 25,771 168,800 184,693 9, Lacache 16,935 84,697 78,401 23, Legion Park 9,954 13,143 20,250 2, Lisa Park 30,489 109,473 105,304 34, Little Caillou 4,252 29,211 29,809 3, Montegut Elementary 9,698 37,299 35,075 11, Mulberry 32,762 165,392 167,834 30, Oaklawn Jr. High 60,713 84,694 78,638 66, Oakshire 10,291 91,224 86,631 14, Pointe-Aux-Chenes 15,912 41,246 37,042 20, Andrew Price 1,142 6,279 5,966 1, School for Exceptional Children 16,030 16,952 20,884 12, Schriever 13,701 70,878 67,535 17, South for Exceptional Children 16,030 16,952 20,884 12, Schriever 13,701 70,878 67,535 17, South Terrebonne High 93,309 533,375 533,931 92, Terrebonne High 18,395 338,003 311,954 114, West Park Nest Park 8,430 38,714 39,840 7,5	East Houma		9,267	39,988		41,865	7,390
Elysian Fields 25,136 70,556 79,461 10. Evergreen Jr. High 34,104 153,901 148,021 39, Genesis 2,179 42,397 16,042 28, Gibson 12,383 29,549 26,083 15, Grand Caillou Elementary 7,005 48,765 48,700 7, Grand Caillou Middle 4,228 55,085 55,786 3, Greenwood 3,734 35,671 31,267 8, Honduras 11,727 46,044 50,820 6, Houma Jr. High 25,771 168,800 184,693 9, Lacache 16,935 84,697 78,401 23, Legion Park 9,954 13,143 20,250 2, Lisa Park 30,489 109,473 105,304 34, Little Caillou 4,252 29,211 29,809 3, Montegut Elementary 9,698 37,299 35,076 11, Montegut Middle 22,084 100,927 107,994 15, Mulberry 32,762 165,392 167,834 30, Oaklawn Jr. High 60,713 84,694 78,638 66, Oakshire 10,291 91,224 86,631 14, Pointe-Aux-Chenes 15,912 41,246 37,042 20, Andrew Price 1,142 6,279 5,966 1, School for Exceptional Children 16,030 16,952 20,884 12, Schriever 13,701 70,878 67,535 17, South Terrebonne High 88,395 338,003 311,954 114, Terrebonne Vocational Rehabilitation Center 6,848 13,953 12,890 7, Upper Little Caillou 11,558 76,810 81,297 7, Vocational Technical High 12,947 53,981 52,354 14, West Park 7.	East Street		79	10,493		10,352	220
Evergreen Jr. High 34,104 153,901 148,021 39, 39, 39, 39, 39, 39, 39, 39, 39, 39,	Ellender Memorial High		117,937	360,712		413,801	64,848
Genesis 2,179 42,397 16,042 28 Gibson 12,383 29,549 26,083 15, Grand Caillou Elementary 7,005 48,765 48,700 7, Grand Caillou Middle 4,228 55,085 55,786 3, Greenwood 3,734 35,671 31,267 8, Honduras 11,727 46,044 50,820 6, Houma Jr. High 25,771 168,800 184,693 9, Lacache 16,935 84,697 78,401 23 Legion Park 9,954 13,143 20,250 2 Lejsa Park 30,489 109,473 105,304 34 Little Caillou 4,252 29,211 29,809 3, Montegut Elementary 9,698 37,299 35,075 11, Montegut Middle 22,084 100,927 107,994 15, Mulberry 32,762 165,392 167,834 30. Oaklawn Jr. High 60,713<	Elysian Fields		25,136	70,556		79,461	16,231
Gibson 12,383 29,549 26,083 15, Grand Caillou Elementary 7,005 48,765 48,700 7, Grand Caillou Middle 4,228 55,085 55,786 3, Greenwood 3,734 35,671 31,267 8, Honduras 11,727 46,044 50,820 6, Hourna Jr. High 25,771 188,800 184,693 9, Lacache 16,935 84,697 78,401 23, Legion Park 9,954 13,143 20,250 2, Lisa Park 30,489 109,473 105,304 34 Little Caillou 4,252 29,211 29,809 3, Montegut Elementary 9,698 37,299 35,075 11, Montegut Middle 22,084 100,927 107,994 15, Mulberry 32,762 165,392 167,834 30 Oekshire 10,291 91,224 86,631 14, Pointe-Aux-Chenes 15	Evergreen Jr. High		34,104	153,901		148,021	39,984
Grand Caillou Elementary 7,005 48,765 48,700 7 Grand Caillou Middle 4,228 55,085 55,786 3 Greenwood 3,734 35,671 31,267 8 Honduras 11,727 46,044 50,820 6 Houma Jr. High 25,771 168,800 184,693 9 Lacache 16,935 84,697 78,401 23 Legion Park 9,954 13,143 20,250 2 Lisa Park 30,489 109,473 105,304 34 Little Caillou 4,252 29,211 29,809 3 Montegut Elementary 9,698 37,299 35,075 11 Montegut Middle 22,084 100,927 107,994 15 Mulberry 32,762 165,392 167,834 30 Mulberry 32,762 165,392 167,834 30 Oakshire 10,291 91,224 86,631 14 Pointe-Aux-Chenes 15,912	Genesis		2,179	42,397		16,042	28,534
Grand Caillou Elementary 7,005 48,765 48,700 7,7 Grand Caillou Middle 4,228 55,085 55,786 3,784 35,671 31,267 8,8 Greenwood 3,734 35,671 31,267 8,8 Honduras 11,727 46,044 50,820 6,8 Houma Jr. High 25,771 168,800 184,693 9,9 Lacache 16,935 84,697 78,401 23, Legion Park 30,489 109,473 105,304 34, Lisa Park 30,489 109,473 105,304 34, Liste Caillou 4,252 29,211 29,809 3, Montegut Elementary 9,698 37,299 35,075 11, Montegut Middle 22,084 100,927 107,994 15, Mulberry 32,762 165,392 167,834 30, Oaklawn Jr. High 60,713 84,694 78,638 66, Oakshire 10,291 91,224 86,631	Gibson		12,383	29,549		26,083	15,849
Grand Caillou Middle 4,228 55,085 55,786 3 Greenwood 3,734 35,671 31,267 8 Honduras 11,727 46,044 50,820 6 Houma Jr. High 25,771 168,800 184,693 9 Lacache 16,935 84,697 78,401 23 Legion Park 9,954 13,143 20,250 2 Lisa Park 30,489 109,473 105,304 34 Little Caillou 4,252 29,211 29,809 3 Montegut Elementary 9,698 37,299 35,075 11 Montegut Middle 22,084 100,927 107,994 15 Mulberry 32,762 165,392 167,834 30 Oaklawn Jr. High 60,713 84,694 78,638 66 Oakshire 10,291 91,224 86,631 14 Pointe-Aux-Chenes 15,912 41,246 37,042 20 Andrew Price 1,142	Grand Caillou Elementary		7,005	48,765		r	7,070
Greenwood 3,734 35,671 31,267 8, Honduras 11,727 46,044 50,820 6, Honduras 11,727 46,044 50,820 6, Honduras 6, Honduras 6, Honduras 11,727 46,044 50,820 6, Honduras 6, Honduras 6, Honduras 6, Honduras 18,693 9, Honduras 9, Honduras 18,693 9, Honduras 19,691 22,084 10,9473 105,304 34, Honduras 34, Honduras 105,304 34, Honduras 34	Grand Caillou Middle		4,228	55,085		•	3,527
Honduras	Greenwood		3,734	35,671		•	8,138
Houma Jr. High	Honduras		11,727	•			6,951
Lacache 16,935 84,697 78,401 23 Legion Park 9,954 13,143 20,250 2 Lisa Park 30,489 109,473 105,304 34 Little Caillou 4,252 29,211 29,809 3 Montegut Elementary 9,698 37,299 35,075 11, Montegut Middle 22,084 100,927 107,994 15, Mulberry 32,762 165,392 167,834 30, Oaklawn Jr. High 60,713 84,694 78,638 66, Oekshire 10,291 91,224 86,631 14, Pointe-Aux-Chenes 15,912 41,246 37,042 20, Andrew Price 1,142 6,279 5,966 1, School for Exceptional Children 16,030 16,952 20,884 12, Schriever 13,701 70,878 67,535 17, Southdown Middle 17,531 27,691 22,233 22, South Terrebonne High 88,395 338,003 311,954 114, Terreb	Houma Jr. High		25,771	168,800			9,878
Legion Park 9,954 13,143 20,250 2 Lisa Park 30,489 109,473 105,304 34, Little Caillou 4,252 29,211 29,809 3, Montegut Elementary 9,698 37,299 35,075 11, Montegut Middle 22,084 100,927 107,994 15, Mulberry 32,762 165,392 167,834 30, Ceklawn Jr. High 60,713 84,694 78,638 66, Oekshire 10,291 91,224 86,631 14, Pointe-Aux-Chenes 15,912 41,246 37,042 20, Andrew Price 1,142 6,279 5,966 1, School for Exceptional Children 16,030 16,952 20,884 12, Schriever 13,701 70,878 67,535 17, Southdown Middle 17,531 27,691 22,233 22, South Terrebonne High 88,395 338,003 311,954 114, Terrebonne Vocational Rehabilitation Center 6,848 13,953 12,890	Lacache		16,935	· •			23,231
Lisa Park 30,489 109,473 105,304 34, Little Caillou 4,252 29,211 29,809 3, Montegut Elementary 9,698 37,299 35,075 11, Montegut Middle 22,084 100,927 107,994 15, Mulberry 32,762 165,392 167,834 30, Oaklawn Jr. High 60,713 84,694 78,638 66, Oakshire 10,291 91,224 86,631 14, Pointe-Aux-Chenes 15,912 41,246 37,042 20, Andrew Price 1,142 6,279 5,966 1, School for Exceptional Children 16,030 16,952 20,884 12, Schriever 13,701 70,878 67,535 17, Southdown Middle 17,531 27,691 22,233 22, South Terrebonne High 93,309 533,375 533,931 92, Terrebonne Vocational Rehabilitation Center 6,848 13,953 12,890 7, Upper Little Caillou 11,558 76,810 81,	Legion Park		9,954	13,143		•	2,847
Little Caillou 4,252 29,211 29,809 3 Montegut Elementary 9,698 37,299 35,075 11, Montegut Middle 22,084 100,927 107,994 15, Mulberry 32,762 165,392 167,834 30, Oaklawn Jr. High 60,713 84,694 78,638 66, Oakshire 10,291 91,224 86,631 14, Pointe-Aux-Chenes 15,912 41,246 37,042 20, Andrew Price 1,42 6,279 5,966 1, School for Exceptional Children 16,030 16,952 20,884 12, Schriever 13,701 70,878 67,535 17, Southdown Middle 17,531 27,691 22,233 22, South Terrebonne High 93,309 533,375 533,931 92, Terrebonne Wocational 88,395 338,003 311,954 114, Rehabilitation Center 6,848 13,953 12,890 7, Upper Little Caillou 11,558 76,810 81,297 7,	Lisa Park		30,489	· ·		•	34,658
Montegut Elementary 9,698 37,299 35,075 11, Montegut Middle 22,084 100,927 107,994 15, Mulberry 32,762 165,392 167,834 30, Oaklawn Jr. High 60,713 84,694 78,638 66, Oakshire 10,291 91,224 86,631 14, Pointe-Aux-Chenes 15,912 41,246 37,042 20, Andrew Price 1,142 6,279 5,966 1, School for Exceptional Children 16,030 16,952 20,884 12, Schriever 13,701 70,878 67,535 17, Southdown Middle 17,531 27,691 22,233 22, South Terrebonne High 93,309 533,375 533,931 92, Terrebonne High 88,395 338,003 311,954 114, Terrebonne Vocational Rehabilitation Center 6,848 13,953 12,890 7, Upper Little Caillou 11,558 76,810 <t< td=""><td>Little Caillou</td><td></td><td>-</td><td>•</td><td></td><td>•</td><td>3,654</td></t<>	Little Caillou		-	•		•	3,654
Montegut Middle 22,084 100,927 107,994 15, Mulberry Mulberry 32,762 165,392 167,834 30, Oaklawn Jr. High 60,713 84,694 78,638 66, Oakshire Oakshire 10,291 91,224 86,631 14, Oakshire 14, Oakshire 14, Oakshire 20, Oakshire 10,291 91,224 86,631 14, Oakshire 20, Oakshire 14, Oakshire 20, Oakshire 10,291 91,224 86,631 14, Oakshire 20, Oakshire 14, Oakshire 20, Oakshire 10,091 91,224 86,631 14, Oakshire 20,	Montegut Elementary			•		•	11,922
Mulberry 32,762 165,392 167,834 30. Oaklawn Jr. High 60,713 84,694 78,638 66. Oakshire 10,291 91,224 86,631 14. Pointe-Aux-Chenes 15,912 41,246 37,042 20. Andrew Price 1,142 6,279 5,966 1. School for Exceptional Children 16,030 16,952 20,884 12, Schriever 13,701 70,878 67,535 17, Southdown Middle 17,531 27,691 22,233 22, South Terrebonne High 93,309 533,375 533,931 92, Terrebonne High 88,395 338,003 311,954 114, Terrebonne Vocational Rehabilitation Center 6,848 13,953 12,890 7, Upper Little Caillou 11,558 76,810 81,297 7, Village East 12,037 48,156 49,777 10, Vocational Technical High 12,947 53,981 52,354 14, West Park 8,430 38,714 39,840	,		•	•		· ·	15,017
Oaklawn Jr. High 60,713 84,694 78,638 66, Oakshire 10,291 91,224 86,631 14, Pointe-Aux-Chenes 15,912 41,246 37,042 20, Andrew Price 1,142 6,279 5,966 1, School for Exceptional Children 16,030 16,952 20,884 12, Schriever 13,701 70,878 67,535 17, Southdown Middle 17,531 27,691 22,233 22, South Terrebonne High 93,309 533,375 533,931 92, Terrebonne High 88,395 338,003 311,954 114,4 Terrebonne Vocational Rehabilitation Center 6,848 13,953 12,890 7,5 Upper Little Caillou 11,558 76,810 81,297 7,1 Village East 12,037 48,156 49,777 10,4 Vocational Technical High 12,947 53,981 52,354 14,5 West Park 8,430 38,714			,	•		•	30,320
Oakshire 10,291 91,224 86,631 14, Pointe-Aux-Chenes 15,912 41,246 37,042 20, Andrew Price 1,142 6,279 5,966 1, School for Exceptional Children 16,030 16,952 20,884 12, Schriever 13,701 70,878 67,535 17, Southdown Middle 17,531 27,691 22,233 22, South Terrebonne High 93,309 533,375 533,931 92, Terrebonne High 88,395 338,003 311,954 114,4 Terrebonne Vocational Rehabilitation Center 6,848 13,953 12,890 7,5 Upper Little Caillou 11,558 76,810 81,297 7,5 Village East 12,037 48,156 49,777 10,4 Vocational Technical High 12,947 53,981 52,354 14,5 West Park 8,430 38,714 39,840 7,5	_		- · ·	•			66,769
Pointe-Aux-Chenes 15,912 41,246 37,042 20, Andrew Price 1,142 6,279 5,966 1, School for Exceptional Children 16,030 16,952 20,884 12, Schriever 13,701 70,878 67,535 17, Southdown Middle 17,531 27,691 22,233 22, South Terrebonne High 93,309 533,375 533,931 92, Terrebonne High 88,395 338,003 311,954 114, Terrebonne Vocational Rehabilitation Center 6,848 13,953 12,890 7,9 Upper Little Caillou 11,558 76,810 81,297 7,0 Village East 12,037 48,156 49,777 10,0 Vocational Technical High 12,947 53,981 52,354 14,5 West Park 8,430 38,714 39,840 7,3	· ·		•	•		-	14,884
Andrew Price 1,142 6,279 5,966 1, School for Exceptional Children 16,030 16,952 20,884 12, Schriever 13,701 70,878 67,535 17, Southdown Middle 17,531 27,691 22,233 22, South Terrebonne High 93,309 533,375 533,931 92, Terrebonne High 88,395 338,003 311,954 114, Terrebonne Vocational Rehabilitation Center 6,848 13,953 12,890 7,9 Upper Little Caillou 11,558 76,810 81,297 7, Village East 12,037 48,156 49,777 10,4 Vocational Technical High 12,947 53,981 52,354 14,5 West Park 8,430 38,714 39,840 7,5	Pointe-Aux-Chenes		•	•		•	20,116
School for Exceptional Children 16,030 16,952 20,884 12, Schriever 13,701 70,878 67,535 17, Southdown Middle 17,531 27,691 22,233 22, South Terrebonne High 93,309 533,375 533,931 92, Terrebonne High 88,395 338,003 311,954 114, Terrebonne Vocational Rehabilitation Center 6,848 13,953 12,890 7,5 Upper Little Caillou 11,558 76,810 81,297 7,5 Village East 12,037 48,156 49,777 10,4 Vocational Technical High 12,947 53,981 52,354 14,5 West Park 8,430 38,714 39,840 7,5	Andrew Price		•	•		_ *	1,455
Schriever 13,701 70,878 67,535 17, Southdown Middle 17,531 27,691 22,233 22, South Terrebonne High 93,309 533,375 533,931 92, Terrebonne High 88,395 338,003 311,954 114, Terrebonne Vocational Rehabilitation Center 6,848 13,953 12,890 7,5 Upper Little Caillou 11,558 76,810 81,297 7,5 Village East 12,037 48,156 49,777 10,7 Vocational Technical High 12,947 53,981 52,354 14,5 West Park 8,430 38,714 39,840 7,3			•	• • • • • • • • • • • • • • • • • • •		•	12,098
Southdown Middle 17,531 27,691 22,233 22,533 South Terrebonne High 93,309 533,375 533,931 92,533 Terrebonne High 88,395 338,003 311,954 114,554 Terrebonne Vocational 6,848 13,953 12,890 7,500 Upper Little Caillou 11,558 76,810 81,297 7,500 Village East 12,037 48,156 49,777 10,500 Vocational Technical High 12,947 53,981 52,354 14,500 West Park 8,430 38,714 39,840 7,300	_		_ · _ · _ ·			. •	17,044
South Terrebonne High 93,309 533,375 533,931 92, Terrebonne High 88,395 338,003 311,954 114,4 Terrebonne Vocational 88,395 338,003 311,954 114,4 Rehabilitation Center 6,848 13,953 12,890 7,5 Upper Little Caillou 11,558 76,810 81,297 7,5 Village East 12,037 48,156 49,777 10,4 Vocational Technical High 12,947 53,981 52,354 14,5 West Park 8,430 38,714 39,840 7,5				•		•	22,989
Terrebonne High 88,395 338,003 311,954 114,4 Terrebonne Vocational 6,848 13,953 12,890 7,9 Upper Little Caillou 11,558 76,810 81,297 7,1 Village East 12,037 48,156 49,777 10,4 Vocational Technical High 12,947 53,981 52,354 14,9 West Park 8,430 38,714 39,840 7,3			•	•		•	92,753
Terrebonne Vocational 6,848 13,953 12,890 7,9 Upper Little Caillou 11,558 76,810 81,297 7,1 Village East 12,037 48,156 49,777 10,4 Vocational Technical High 12,947 53,981 52,354 14,9 West Park 8,430 38,714 39,840 7,3			· .	•		•	•
Rehabilitation Center 6,848 13,953 12,890 7,9 Upper Little Caillou 11,558 76,810 81,297 7,0 Village East 12,037 48,156 49,777 10,4 Vocational Technical High 12,947 53,981 52,354 14,5 West Park 8,430 38,714 39,840 7,3	•		00,000	000,000		011,904	114,444
Upper Little Caillou 11,558 76,810 81,297 7,000 Village East 12,037 48,156 49,777 10,400 Vocational Technical High 12,947 53,981 52,354 14,500 West Park 8,430 38,714 39,840 7,300			6.848	13 053		12 900	7 011
Village East 12,037 48,156 49,777 10,4 Vocational Technical High 12,947 53,981 52,354 14,5 West Park 8,430 38,714 39,840 7,3			•	•		•	7,911
Vocational Technical High 12,947 53,981 52,354 14,947 West Park 8,430 38,714 39,840 7,344				r		•	7,071
West Park	•		-	•		•	. 10,416
	5		•	•		•	14,574
Total \$ 969,119 \$ 4,078,932 \$ 4,005,772 \$ 1,042,2	AAGST L GILV		0,430	 30,714		39,840	 7,304
	Total	<u>\$</u>	969,119	\$ 4,078,932	<u>\$</u>	4,005,772	\$ 1,042 ,279

Schedule 1

SCHEDULE OF COMPENSATION PAID TO BOARD MEMBERS

Terrebonne Parish School Board

For the Year Ended June 30, 1997

		<u>Amount</u>
Hayes Badeaux	\$	9,600
Clark Bonvillain		9,600
Roger "Dale" DeHart		10,200
Donald Duplantis		9,600
Roland A. Henry, Jr.		10,200
Nelson J. Kramer		9,600
Michael J. McIntire		9,600
Frances Modisette		9,600
Todd A. Pellegrin		9,600
Rickie Pitre		9,600
John R. Pizzolatto		9,600
Joseph P. Rhodes		9,600
Charles D. Vandercook		9,600
Donald Verret		9,600
Arthur V. Verrett, Jr.	•	9,600
Total	\$	145,200

Board member compensation is included in the general administrative expenditures of the General Fund.

SUPPLEMENTARY FINANCIAL REPORTS

SCHEDULE OF EXPENDITURES OF FEDERAL AWARDS

Terrebonne Parish School Board For the year ended June 30, 1997

Federal Granting Agency/Recipient State Agency/Grant Program	GRANT	CFDA	REVENUE	EXPENDITURE AMOUNT
Department of Agriculture				
Pass through payments from State Department of Agriculture				
USDA Nutrition Cluster: School Breakfast Program School Lunch Program	SL-4 SL-11	10.553		
Total Nutrition Cluster	FY 97		\$ 3,945,934	\$ 3,945,934
USDA Commodities (NOTE 2) Total - Department of Agriculture		10.550	310,478	310,478
Department of Education Direct payments: IASA Title IX Indian Education - current IASA Title IX Indian Education - prior year IASA Title IX Indian Education - Intertribal Council	S060A40646-95 S060A40646-95	84.060A	200,236	200,236 2,284 2,500
Pass through payments from State Dept. of Education IASA Title I - Capital Expenditure Grant Fund - current IASA Title I Terrebonne Educational Enrichment - carryover IASA Title I - Terrebonne Educational Enrichment - Support Teams IASA Title I - Terrebonne Educational Enrichment - liquidation IASA Title I - Terrebonne Educational Enrichment - current	FY97 CEG 96-016-55 C/O to 97 FY97 SCHOOL SUPPORT TEAM 96-016-55 97-IASA-55	84.010 84.010 84.010 84.010	15,866 422,885 20,649 14,350	15,866 422,885 20,649 14,350

SCHEDULE OF EXPENDITURES OF FEDERAL AWARDS Terrebonne Parish School Board

Terrebonne Parish School Board For the year ended June 30, 1997

Federal Granting Agency/Recipient State Agency/Grant Program	GRANT	CFDA	REVENUE	EXPENDITURE
	Cacinon	Y J GINION:	מבאוססא	AMOONI
!ASA Title I - Migrant Education - current	FY 97-M-28-29-1	84.011	121,688	121,688
IASA Title VI - current	97-IASA-55-6	84.151	98,477	98,477
IASA Title VI - carryover	28-96-0055-6 C/O to 97	84.151	19,846	19,846
IASA Title VI - prior year	28-96-0055-6	84.151	16,336	16,336
IASA Title II PL 100-297 - current	97-IASA-55-2	84.164	113,656	113,656
IASA Title II PL 100-297 - carryover	28-96-5055-li C/O to 97	84.164	4,158	4,158
Drug Free Schools and Community Act - current	97-IASA-55-4	84.186	267,473	267,473
Drug Free Schools and Community Act - prior year	28-96-7055-D	84.186	2,569	2,569
Drug Free Schools and Community Act - carryover	28-96-7055-D C/O to 97	84.186	5,542	5,542
Adult Basic Education - current	ABE 1966	84.002	126,456	126,456
Public Charter Schools - current	5282A50011-96	84.282A	20,000	20,000
Public Charter Schools - prior year	S282A50011	84.282A	23,634	23,634
LA LEARN - Teacher Subgrants	9276A0018	84.276A	204,017	204,017
LA LEARN/Goals 2000 - current	9276A0018	84.276A	143,799	143,799

SCHEDULE OF EXPENDITURES OF FEDERAL AWARDS Terrebonne Parish School Board For the year ended June 30, 1997

Granting Agency/Recipient	gency/Grant Program
Federal Grai	State Agenc

EXPENDITURE

AMOUNT

RECEIVED

NUMBER

GRANT

CFDA

REVENUE

Vocational Education:

Carl D. Perkins Act

Basic Grant - PL 101-392	28-97-CH-2B	84.048	192,133	192,133
Guidance Services	28-97-CH-2BG	84.048	21,866	21,866
School-to-Work	28-97-2-SW	84.048	298	298
Basic Grant - carryover	28-96-CH-2B-1997 C/O	84.048	6,826	6,826
Tech Prep - Region 3	1997 VEA	84.048	10,160	10,160
PL 101-476 - Special Education - current	97-FT-55	84.027A	345,756	845,766
PL 101-476 - Special Education - liquidation	96-FT-55	84.027	80,918	80,918
Pt. 101-476 - Special Education - carry-over	96-FTC-55	84.027A	14,286	14,286
PL 101-476 - Part H Funds - current	96-CIT3-55	84.181	12,333	12,333
PL 101-476 - Part H Funds - prior year	95-CIT3-55	84.181	13,780	13,780

SCHEDULE OF EXPENDITURES OF FEDERAL AWARDS Terrebonne Parish School Board For the year ended June 30, 1997

Federal Granting Agency/Recipient State Agency/Grant Program	GRANT	CFDA	REVENUE	EXPENDITURE AMOUNT
PL 101-476 - Pre-school - current	97-PF-55	84.173A	102,130	102,130
PL 101-476 - Pre-school - liquidation	96-PF-55	84.173	35,829	35,829
Total United States Department of Education		ļ	7,574,295	7,574,295
DEPARTMENT OF LABOR				
Pass through payments from the state				
Job Training Partnership Act - Student Training	Title II-C of 1988			
1989 Life Skills Center - Project Genesis - current	100469	17.250	115,311	115,311
Hourna Junior High Potential Dropout Training Program	100464	17.250	7,491	7,491
Evergreen Junior High Student Alternative Vocational Education	100464	17.250	7,867	7,867
Oaklawn Junior High Dropout Prevention Education Training Program	100464	17.250	8,428	8,428

SCHEDULE OF EXPENDITURES OF FEDERAL AWARDS

Terrebonne Parish School Board For the year ended June 30, 1997

Federal Granting Agency/Recipient	GRANT	CFDA	REVENUE	EXPENDITURE
State Agency/Grant Program	NUMBER	NUMBER	RECEIVED	AMOUNT
Grand Caillou Middle School				
Dropout Prevention Program	100464	17.250	8,971	8,971
Project Mainstream Ellender Memorial				
High School	100468	17.250	3,000	3,000
CareerNet		17.250	9/9	9/9
Job Training Partnership Act - Adult Education	Title II - C			
8% Computer Assisted Adult Education	100465	17.250	30,377	30,377
Title II - C Youth Education	100465	17.250	14,962	14,962
Total United States Department of Labor			197,082	197,082
DEPARTMENT OF SOCIAL SERVICES				
Pass through payments from State Department of Education U.S. Child Care Block Grant	None	93.575	76.656	76.656
))),,,)););

TERREBONNE PARISH SCHOOL BOARD SCHEDULE OF FINDINGS AND QUESTIONED COSTS YEAR ENDED JUNE 30, 1997

A. SUMMARY OF AUDIT RESULTS

- The auditor's report expresses a qualified opinion on the general purpose financial statements of the Terrebonne Parish School Board.
- No reportable conditions relating to the audit of the financial statements are reported in the Report on Compliance and on Internal Control over Financial Reporting Based on an Audit of Financial Statements in Accordance with Government Auditing Standards.
- No instances of noncompliance material to the financial statements of the Terrebonne Parish School Board were disclosed during the audit.
- 4. No reportable conditions relating to the audit of the major federal award programs are reported in the Report on Compliance with Requirements Applicable to Each Major Program and Internal Control over Compliance in Accordance with OMB Circular A-133.
- 5. The auditor's report on compliance for the major federal award programs for the Terrebonne Parish School Board expresses an unqualified opinion.
- No audit findings relative to the major federal award programs for the Terrebonne Parish School Board are reported in Part C of this Schedule.
- 7. The programs tested as major programs include:

USDA Nutrition Cluster:

School Breakfast Program CFDA # 10.553 School Lunch Program 10.555

IASA Title I 84.010

- 8. The threshold for distinguishing Types A and B programs was \$363,168.
- 9. The Terrebonne Parish School Board was not determined to be a low-risk auditee.

B. FINDINGS - FINANCIAL STATEMENTS AUDIT

None

C. FINDINGS AND QUESTIONED COSTS - MAJOR FEDERAL AWARD PROGRAMS AUDIT

None

833 LITTLE BAYOU BLACK
P. O. BOX 3695
HOUMA, LOUISIANA 70361-3695
TELEPHONE (504) 851-0883
FAX (504) 851-3014
email mdbcpa@cajun.net

Bergeron & Lanaux

— CERTIFIED PUBLIC ACCOUNTANTS ---
A Professional Corporation

CLAUDE E. BERGERON, CPA THOMAS J. LANAUX, CPA MICHAEL D. BERGERON, CPA

REPORT ON COMPLIANCE AND ON INTERNAL CONTROL OVER FINANCIAL REPORTING BASED ON AN AUDIT OF FINANCIAL STATEMENTS PERFORMED IN ACCORDANCE WITH GOVERNMENT AUDITING STANDARDS

To the Terrebonne Parish School Board Houma, Louisiana

We have audited the financial statements of the Terrebonne Parish School Board as of and for the year ended June 30, 1997, and have issued our report thereon dated November 18, 1997. That report was qualified because buildings presented in the General Fixed Asset Account Group were reported at insured values rather than historical cost and because furniture and equipment presented in the General Fixed Asset Account Group were not audited. We conducted our audit in accordance with generally accepted auditing standards and the standards applicable to financial audits contained in <u>Government Auditing Standards</u>, issued by the Comptroller General of the United States.

Compliance

As part of obtaining reasonable assurance about whether the Terrebonne Parish School Board's financial statements are free of material misstatement, we performed tests of its compliance with certain provisions of laws, regulations, contracts and grants, noncompliance with which could have a direct material effect on the determination of financial statement amounts. However, providing an opinion on compliance with those provisions was not an objective of our audit and, accordingly, we do not express such an opinion. The results of our tests disclosed no instances of noncompliance that are required to be reported under <u>Government Auditing Standards</u>.

Internal Control Over Financial Reporting

In planning and performing our audit, we considered the Terrebonne Parish School Board's internal control over financial reporting in order to determine our auditing procedures for the purpose of expressing our opinion on the financial statements and not to provide assurance on the internal control over financial reporting. Our consideration of the internal control over financial reporting would not necessarily disclose all matters in the internal control over financial reporting that might be material weaknesses. A material weakness is a condition in which the design or operation of one or more of the internal control components does not reduce to a relatively low level the risk that misstatements in amounts that would be material in relation to the financial statements being audited may occur and not be detected within a timely period by employees in the normal course of performing their assigned functions. We noted no matters involving the internal control over financial reporting and its operation that we consider to be material weaknesses.

This report is intended for the information of management, federal awarding agencies and pass-through entities. However, this report is a matter of public record and its distribution is not limited.

November 18, 1996

Bergeron & Lanaux

833 LITTLE BAYOU BLACK
P. O. BOX 3695
HOUMA, LOUISIANA 70361-3695
TELEPHONE (504) 851-0883
FAX (504) 851-3014
email indbcpa@cajun.net

Bergeron & Lanaux

---- CERTIFIED PUBLIC ACCOUNTANTS ----A Professional Corporation

CLAUDE E. BERGERON, CPA
THOMAS J. LANAUX, CPA
MICHAEL D. BERGERON, CPA

REPORT ON COMPLIANCE WITH REQUIREMENTS APPLICABLE TO EACH MAJOR PROGRAM AND INTERNAL CONTROL OVER COMPLIANCE IN ACCORDANCE WITH OMB CIRCULAR A-133

To the Terrebonne Parish School Board Houma, Louisiana

Compliance

We have audited the compliance of the Terrebonne Parish School Board with the types of compliance requirements described in the U. S. Office of Management and Budget (OMB) Circular A-133 "Compliance Supplement" that are applicable to each of its major federal programs for the year ended June 30, 1997. The Terrebonne Parish School Board's major federal programs are identified in the summary of auditor's results section of the accompanying schedule of findings and questioned costs. Compliance with the requirements of laws, regulations, contracts and grants applicable to each of its major federal programs is the responsibility of the Terrebonne Parish School Board's management. Our responsibility is to express an opinion on the Terrebonne Parish School Board's compliance based on our audit.

We conducted our audit of compliance in accordance with generally accepted auditing standards; the standards applicable to financial audits contained in <u>Government Auditing Standards</u>, issued by the Comptroller General of the United States; and OMB Circular A-133, "Audits of States, Local Governments, and Non-Profit Organizations." Those standards and OMB Circular A-133 require that we plan and perform the audit to obtain reasonable assurance about whether noncompliance with the types of compliance requirements referred to above that could have a direct and material effect on a major federal program occurred. An audit includes examining, on a test basis, evidence about the Terrebonne Parish School Board's compliance with those requirements and performing such other procedures as we considered necessary in the circumstances. We believe that our audit provides a reasonable basis for our opinion. Our audit does not provide legal determination on the Terrebonne Parish School Board's compliance with those requirements.

In our opinion, the Terrebonne Parish School Board complied, in all material respects, with the requirements referred to above that are applicable to each of its major federal programs for the year ended June 30, 1997.

Internal Control Over Compliance


The management of the Terrebonne Parish School Board is responsible for establishing and maintaining effective internal control over compliance with requirements of laws, regulations, contracts and grants applicable to federal programs. In planning and performing our audit, we considered the Terrebonne Parish School Board's internal control over compliance with requirements that could have a direct and material effect on a major federal program in order to determine our auditing procedures for the purpose of expressing our opinion on compliance and to test and report on internal control over compliance in accordance with OMB Circular A-133.

Our consideration of the internal control over compliance would not necessarily disclose all matters in the internal control that might be material weaknesses. A material weakness is a condition in which the design or operation of one or more of the internal control components does not reduce to a relatively low level the risk that noncompliance with applicable requirements of laws, regulations, contracts and grants that would be material in relation to a major federal program being audited may occur and not be detected within a timely period by employees in the normal course of performing their assigned functions. We noted no matters involving the internal control over compliance and its operation that we consider to be material weaknesses.

This report is intended for the information of management, federal awarding agencies and pass-through entities. However, this report is a matter of public record and its distribution is not limited.

Bergeron É Canay

November 18, 1997



TERREBONNE PARISH SCHOOL BOARD

Management Letter

June 30, 1997

report is a public document. A report is a public document. A copy of the report has been submitted to the audited, or reviewed, ted to the audited, or reviewed, entity and other appropriate public entity and other appropriate public officials. The report is available for public inspection at the Baton public inspection at the Baton Rouge office of the Legislative Auditor and, where appropriate, at the office of the parish clerk of court.

Release Date-

833 LITTLE BAYOU BLACK
P. O. BOX 3695
HOUMA, LOUISIANA 70361-3695
TELEPHONE (504) 851-0883
FAX (504) 851-3014
email mdbcpa@cajun.net

Bergeron & Lanaux

—— CERTIFIED PUBLIC ACCOUNTANTS ——
A Professional Corporation

CLAUDE E. BERGERON, CPA
THOMAS J. LANAUX, CPA
MICHAEL D. BERGERON, CPA

November 18, 1997

To the Terrebonne Parish School Board Houma, Louisiana

In planning and performing our audit of the general purpose financial statements of the Terrebonne Parish School Board for the year ended June 30, 1997, we considered the School System's internal control to determine our auditing procedures for the purpose of expressing an opinion on the general purpose financial statements and not to provide assurance on internal control. As a result of our audit, we offer the following comment for the School System's consideration.

YEAR 2000

On January 1, 2000, information technology experts believe that many application systems will fail as a result of erroneous calculations and data integrity problems. The situation, commonly known as the year 2000 issue, will occur because many computers cannot process date information beyond December 31, 1999. That is because many application software products (both commercial and in-house-developed legacy systems) were originally designed to accommodate only a two digit date position to represent the year (for example, 95 for the year 1995).

The School Board should devote the necessary resources to evaluate its systems and make them year 2000 compliant. This will ensure that the systems will be able to process date information on or after January 1,2000.

We recommend that you complete a survey of all systems and applications by June 30, 1998 to determine which may be affected. This survey should include not only computer applications, but other equipment and systems such as mechanical systems, telephones, fax machines and alarm systems which may be date sensitive. After the survey is completed, modification of all affected applications, particularly mission-critical applications, should be completed by December 31, 1998, to allow for thorough testing before January 1, 2000. If the School Board is not year 2000 compliant by January 1, 2000, it may experience costly and significant application program failures that could prevent it from performing its normal processing activities. Depending on the extent of system failures, noncompliance could have adverse financial consequences for the School System.

The anticipated purchase of new computer hardware and software packages must be coordinated with the process of becoming year 2000 compliant. This purchase should be made as soon as possible to allow sufficient time to complete the conversion process. The new system is expected to be year 2000 compliant, but existing data files must be converted to the proper date format. This conversion must be completed before any testing can begin.

Also, the School Board should consider implementing additional verification procedures to test the accuracy of information received from its vendors, bankers, grantor agencies and other third party organizations with whom you exchange date-dependent information because these organizations also must become year 2000 compliant. The School Board should satisfy itself that these organizations will not experience problems relating to the year 2000 issue that could affect the School Board's operations.

We have issued a separate report dated November 18, 1997, on the School System's internal control. This letter does not affect our report dated November 18, 1997, on the general purpose financial statements. We have already discussed these comments and suggestions with management, and we will be pleased to discuss them in further detail at your convenience. We would like to express our appreciation for the courtesy and assistance extended to us during our audit.

Sincerely,

BERGERON & LANAUX

Thomas I. Lanary CPA