REPORT ON AUDIT OF COMPONENT UNIT FINANCIAL STATEMENTS

DECEMBER 31, 2021

TABLE OF CONTENTS

Independent Auditor's Report	Page 1 - 3
Required Supplemental Information:	
Management's Discussion and Analysis	4 - 11
Government-Wide Financial Statements:	
Statement of Net Position	12
Statement of Activities	13
Fund Financial Statements:	
Balance Sheet - Governmental Funds	14
Reconciliation of the Governmental Funds Balance Sheet to the Statement of Net Position	15
Statement of Revenues, Expenditures, and Changes in Fund Balances - Governmental Funds	16 - 18
Reconciliation of the Statement of Revenues, Expenditures, and Changes in Fund Balances of Governmental Funds to the Statement of Activities	19
Statement of Revenues, Expenditures, and Changes in Fund Balance - Budget (GAAP Basis) and Actual - General Fund	20 - 22
Notes to the Financial Statements	23 - 45
Required Supplementary Information: Schedule of Proportionate Share of Net Pension Liability (Schedule 1) Schedule of Contributions (Schedule 2) Notes to Required Supplementary Information	46 47 48
Independent Auditor's Report on Internal Control Over Financial Reporting and on Compliance and Other Matters Based on an Audit of the Financial Statements Performed in Accordance with	
Government Auditing Standards	49 - 50
Schedule of Findings and Responses	51
Summary Schedule of Prior Year Audit Findings	52



2322 Tremont Drive ● Baton Rouge, LA 70809
1254 Del Este Avenue, Suite 1101 ● Denham Springs, LA 70726
650 Poydras Street, Suite 1200 ● New Orleans, LA 70130
Phone: 225.928.4770 ● Fax: 225.926.0945
www.htbcpa.com

INDEPENDENT AUDITOR'S REPORT

To the Board of Commissioners Recreation District No. 3 of Livingston Parish Denham Springs, Louisiana

Report on the Financial Statements

Opinion

We have audited the accompanying financial statements of the governmental activities, the major fund (the General Fund), and the budgetary comparison statement of the General Fund of the Recreation District No. 3 of Livingston Parish, State of Louisiana, "the District," a component unit of the Livingston Parish Council, as of and for the year ended December 31, 2021, and the related notes to the financial statements, which collectively comprise the basic financial statements as listed in the table of contents.

In our opinion, the accompanying financial statements present fairly, in all material respects, the financial position of the governmental activities and the major fund (the General Fund) of the Recreation District No. 3 of Livingston Parish, State of Louisiana as of December 31, 2021, and the respective budgetary comparison for the General Fund and the changes in financial position for the year then ended in accordance with accounting principles generally accepted in the United States of America.

Basis for Opinion

We conducted our audit in accordance with auditing standards generally accepted in the United States of America (GAAS) and the standards applicable to financial audits contained in *Government Auditing Standards*, issued by the Comptroller General of the United States. Our responsibilities under those standards are further described in the Auditor's Responsibilities for the Audit of the Financial Statements section of our report. We are required to be independent of the District and to meet our other ethical responsibilities, in accordance with the relevant ethical requirements relating to our audit. We believe that the audit evidence we have obtained is sufficient and appropriate to provide a basis for our audit opinion.

Responsibilities of Management for the Financial Statements

The District's management is responsible for the preparation and fair presentation of the financial statements in accordance with accounting principles generally accepted in the United States of America; this includes the design, implementation, and maintenance of internal control relevant to the preparation and fair presentation of financial statements that are free from material misstatement, whether due to fraud or error.

In preparing the financial statements, management is required to evaluate whether there are conditions or events, considered in the aggregate, that raise substantial doubt about the District's ability to continue as a going concern for one year after the date that the financial statements are issued.

Auditor's Responsibilities for the Audit of the Financial Statements

Our objectives are to obtain reasonable assurance about whether the financial statements as a whole are free from material misstatement, whether due to fraud or error, and to issue an auditor's report that includes our opinion. Reasonable assurance is a high level of assurance but is not absolute assurance and therefore is not a guarantee that an audit conducted in accordance with GAAS will always detect a material misstatement when it exists. The risk of not detecting a material misstatement resulting from fraud is higher than for one resulting from error, as fraud may involve collusion, forgery, intentional omissions, misrepresentations, or the override of internal control. Misstatements are considered material if there is a substantial likelihood that, individually or in the aggregate, they would influence the judgment made by a reasonable user based on the financial statements.

In performing an audit in accordance with GAAS, we:

- Exercise professional judgment and maintain professional skepticism throughout the audit.
- Identify and assess the risks of material misstatement of the financial statements, whether due to
 fraud or error, and design and perform audit procedures responsive to those risks. Such procedures
 include examining, on a test basis, evidence regarding the amounts and disclosures in the financial
 statements.
- Obtain an understanding of internal control relevant to the audit in order to design audit procedures that are appropriate in the circumstances, but not for the purpose of expressing an opinion on the effectiveness of the District's internal control. Accordingly, no such opinion is expressed.
- Evaluate the appropriateness of accounting policies used and the reasonableness of significant accounting estimates made by management, as well as evaluate the overall presentation of the financial statements.
- Conclude whether, in our judgment, there are conditions or events, considered in the aggregate, that
 raise substantial doubt about the District's ability to continue as a going concern for a reasonable
 period of time.

We are required to communicate with those charged with governance regarding, among other matters, the planned scope and timing of the audit, significant audit findings, and certain internal control—related matters that we identified during the audit.

Report on Summarized Comparative Information

We have previously audited the District's December 31, 2020 financial statements, and we expressed an unmodified audit opinion on those audited financial statements in our report dated June 14, 2021. In our opinion, the summarized comparative information presented herein as of and for the year ended December 31, 2020, is consistent, in all material respects, with the audited financial statements from which it has been derived.

Required Supplementary Information

Accounting principles generally accepted in the United States of America require that the management's discussion and analysis information, schedule of proportionate share of the net pension liability, and the schedule of contributions on pages 4 through 11 and 46 through 48 be presented to supplement the basic financial statements. Such information is the responsibility of management and, although not a part of the basic financial statements, is required by the Governmental Accounting Standards Board who considers it to be an essential part of financial reporting for placing the basic financial statements in an appropriate operational, economic, or historical context. We have applied certain limited procedures to the required supplementary information in accordance with auditing standards generally accepted in the United States of America, which consisted of inquiries of management about the methods of preparing the information and comparing the information for consistency with management's responses to our inquiries, the basic financial statements, and other knowledge we obtained during our audit of the basic financial statements. We do not express an opinion or provide any assurance on the information because the limited procedures do not provide us with sufficient evidence to express an opinion or provide any assurance.

Other Reporting Required by Government Auditing Standards

In accordance with Government Auditing Standards, we have also issued our report dated June 13, 2022, on our consideration of the District's internal control over financial reporting and on our tests of its compliance with certain provisions of laws, regulations, contracts, and grant agreements and other matters. The purpose of that report is solely to describe the scope of our testing of internal control over financial reporting and compliance and the results of that testing, and not to provide an opinion on the effectiveness of the District's internal control over financial reporting or on compliance. That report is an integral part of an audit performed in accordance with Government Auditing Standards in considering the District's internal control over financial reporting and compliance.

Respectfully submitted,

Hannis T. Bourgeois, LLP

Denham Springs, Louisiana June 13, 2022

Recreation District No. 3 of Livingston Parish Denham Springs, LA 70726 Management's Discussion and Analysis December 31, 2021

The following discussion and analysis is prepared for the Recreation District No. 3 of Livingston Parish (PARDS). The discussion and analysis is an overview of the financial activities for the fiscal year ended December 31, 2021.

The purpose of the discussion and analysis is to provide the citizens of the recreation district a broad overview of the PARDS finances. The information provided should be read in conjunction with the detailed financial statements.

The Management's Discussion and Analysis (MD&A) is required by the Government Accounting Standards Board (GASB).

FINANCIAL HIGHLIGHTS

- * PARDS Net Position on December 31, 2021 was \$4,844,612.
- * The Net Position of the Governmental Activities for PARDS showed a decrease of \$45.512.
- * The total governmental fund balance at year-end was \$2,877,469. In 2020, the total governmental fund balance was \$2,896,460. This reflects an actual decrease to the fund of \$18,991 or a .66% decrease in the general fund.
- * At the end of 2021, the Unassigned General Fund Balance of \$2,807,387 represents 63.61% of the total General Fund Expenditures of \$4,408,788.
- * The 2021 Operation and Maintenance ad valorem tax revenue totaled \$2,858,003 in the general fund and represents an increase of \$56,709 or a 2.03% increase over the prior year for operations and maintenance.
- * The debt service fund ad valorem tax revenues was \$19 for the 2021 year, due to the millage reduction regarding debt service (which will be paid off in 2022 with debt service funds on hand).

Overview of Financial Statements

This discussion and analysis is intended to serve as an introduction to the basic financial statements of PARDS. PARDS' basic financial statements are comprised of three components: 1) the government-wide financial statements, 2) the fund financial statements, and 3) the notes to the financial statements.

Government-wide financial statements are prepared in accordance with requirements of GASB Statement 34. It provides readers a concise "entity-wide" Statement of Net Position and Statement of Activities, seeking to give the user of the financial statements a broad overview of the PARDS financial position and results of operations in a manner similar to a private-sector business.

The statement of net position presents information on all of PARDS' assets and liabilities, with the difference between the two reported as net position. Over time, increases or decreases in net position may serve as a useful indicator of whether the financial position of PARDS is improving or deteriorating.

The statement of activities presents information showing how PARDS' net position changed during the most recent fiscal year. All changes in net position are reported as soon as the underlying event giving rise to the change occurs, regardless of the timing of related cash flows. Thus, revenues and expenses are reported in this statement for some items that will only result in cash flows in future fiscal periods (e.g., uncollected taxes and accrued but unpaid interest).

The government - wide financial statements can be found on pages 12 - 13 of this report.

Fund financial statements. A *fund* is a grouping of related accounts that is used to maintain control over resources that have been segregated for specific activities or objectives. PARDS, like other state and local governments, uses fund accounting to ensure and demonstrate compliance with financial-related legal requirements. All of the funds of PARDS are governmental type funds.

Governmental funds are used to account for essentially the same functions reported as governmental activities in the government-wide financial statements. However, unlike the government-wide financial statements, governmental fund financial statements focus on near-term inflows and outflows of spendable resources, as well as on balances of spendable resources available at the end of the fiscal year. Such information may be useful in evaluating a government's near-term financing requirements.

Because the focus of governmental funds is narrower than that of the government-wide financial statements, it is useful to compare the information presented for *governmental funds* with similar information presented for *governmental activities* in the government-wide financial statements. By doing so, readers may better understand the long-term impact of the government's near-term financing decisions. Both the governmental fund balance sheet and the governmental fund statement of revenues, expenditures, and changes in fund balances provide a reconciliation to facilitate this comparison between *governmental funds* and *governmental activities*.

PARDS adopts an annual appropriated budget for its general fund. A budgetary comparison statement has been provided for the general fund to demonstrate compliance with this budget.

The basic governmental fund financial statements can be found on pages 14 - 22 of this report.

Notes to the financial statements. The notes provide additional information that is essential to a full understanding of the data provided in the government-wide and fund financial statements. The notes to the financial statements can be found on pages 23 - 45 of this report.

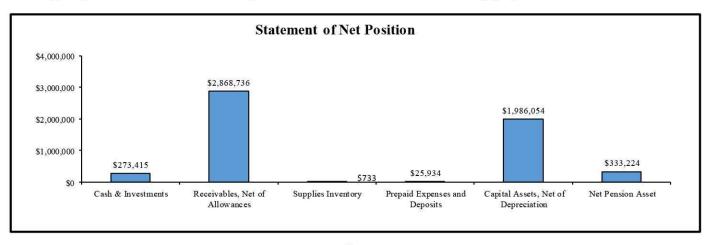
GOVERNMENT-WIDE FINANCIAL ANALYSIS

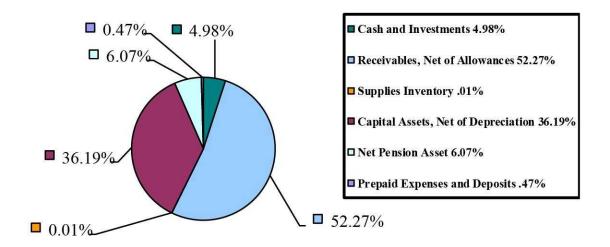
STATEMENT OF NET POSITION

The following is a schedule of PARDS' net position. Net position is calculated by taking the difference between the total assets and total liabilities. PARDS assets exceeded its liabilities at the close of 2021, by a total of \$4,844,612.

	2021	2020
Cash and Investments	\$ 273,415	\$ 319,922
Receivables, Net of Allowances	2,868,736	2,745,752
Supplies Inventory	733	1,208
Prepaid Expenses and Deposits	25,934	22,631
Capital Assets, Net of Depreciation	1,986,054	2,175,417
Net Pension Asset	333,224	-
Total Assets	5,488,096	5,264,930
Deferred Outflows-Pension related	363,045	296,753
Current Liabilities	266,305	172,182
Net Pension Liability	-	8,416
Bonds Payable	50,000	100,000
Total Liabilities	316,305	280,598
Deferred Inflows-Pension related	690,224	390,961
Net Position:		
Net Investment in Capital Assets	1,936,054	2,075,417
Restricted	69,349	124,550
Unrestricted	2,839,209	2,690,157
Total Net Position	\$ 4,844,612	\$ 4,890,124

The largest portion of the PARDS net position is reflected on the following graphs.





STATEMENT OF ACTIVITIES

PARDS provides recreational facilities, activities and programs for the area citizens. Included in this are both revenue and non-revenue producing activities. PARDS operates three parks within the system. Facilities include baseball/softball fields, track, golf driving range, playgrounds, pavilions, tennis courts, a horse riding arena, two community centers, fitness and aquatics center, water park, fishing pond, walking trails and two gyms. Property taxes, AQUA PARDS entry fees, rental fees and public based program fees provide most of the funding for the PARDS operation and maintenance.

Property taxes are the largest source of revenue for PARDS. PARDS collects taxes for operation and maintenance and a separate millage for debt retirement has been reduced to zero since the bonds were paid off in 2022. Other sources of revenue for PARDS include program registration fees, fitness and aquatics membership fees, water park admission fees, rental fees, concessions, and interest on investments.

In November 2014, the voters in Recreation District #3 passed a ten-year tax, which will secure ad valorem tax revenues through December 31, 2025 as the prior millage expired December 31, 2015. This tax must be renewed every ten years. This tax allows the District to collect 15 mills for the operation and maintenance of the park system. In 2021, the District collected the full millage as allowed by law. These funds are placed into the general fund and is used to pay for the operation and maintenance of the park system.

The millage rate for the sinking fund historically varied from year to year, but has been paid off in early 2022. The sinking fund millage rate was reduced in 2019 and set at zero mill for 2020. The original bond for 3 million dollars was passed in 1992 and was repaid April 1, 2022.

The reduction of the sinking fund millage meant the park's overall millage decreased from 17 mills in 2011, 16 mills in 2012 through 2014, 15.35 mills in 2015 through 2016, and 15.10 mills in 2017 through 2018. For the 2019, 2020, and 2021, combined millage for the District totaled 15.00 mills (operations) and a zero mill rate for debt service since restricted funds are on hand.

Recreation District No. 3 of Livingston Parish

Changes In Net Position

			Increase	%
	2021	2020	(Decrease)	Change
Revenues:				
Program Revenues:				
Charges for Services	\$ 1,526,032	\$ 1,061,622	\$ 464,410	43.75%
Operating Grants and Contributions	15,977	14,468	1,509	10.43%
General Revenues:				
Property Taxes - General Purposes	2,858,003	2,801,313	56,690	2.02%
Property Taxes - Debt Service	19	-	19	100.00%
Interest and Investment Earnings	31,275	37,903	(6,628)	(17.49)%
Sponsorships	19,600	15,700	3,900	24.84%
Other	10,118	25,327	(15,209)	(60.05)%
Total Revenues	4,461,024	3,956,333	504,691	12.76%
Expenses:				
Personnel	2,156,889	2,179,549	(22,660)	(1.04)%
Program Expenses	243,697	171,893	71,804	41.77%
General Operations	2,101,570	1,919,077	182,493	9.51%
Interest on Long-Term Debt	4,380	8,179	(3,799)	(46.45)%
Total Expenses	4,506,536	4,278,698	227,838	5.32%
Changes in Net Position	\$ (45,512)	\$ (322,365)	\$ 276,853	85.88%

REVENUES

- The general fund property tax revenue increased \$56,690 from the previous year. Continued growth in the District was realized for 2021.
- The Debt Service fund property tax revenue decreased as a result of voluntary reduction of millage to zero rate as the debt nears retirement.
- There was a decrease of \$6,628 in the amount of interest on investments.
- Charges for services increased \$464,410 since a substantial return of participation was realized compared to the previous year's State Covid19 restrictions due to the Covid 19 impact. Also, Team Registration, Fitness, Day Camp, and Facility rentals all realized increased revenues as the Covid impacts eased in the 2021 season.

EXPENSES

- Total Expenses had an increase of \$227,838 which is 5.32% increase due largely to a return to prior participation levels before the Covid 19 impact on gatherings. Personnel expenses decreased \$22,660 as routine work schedule adjustments were made for the District. General operations expenses increased by \$182,493. Program operation costs increased by \$71,804 from the rebound from the 2020 Covid impacts also.
- Total personnel expense decreased by \$22,660 or 1.04% decrease from the prior year. The majority of the decrease is related to a decrease in net pension obligation offset with an increase in salaries expense due to increased numbers in the work force. A decrease in the health cost of (\$2,775) and retirement contributions of (\$10,941) were realized in 2021.
- General Operations increased \$182,493 in 2021 due to majority of operation spending was focused upon building and grounds maintenance and repairs.

BUDGETARY HIGHLIGHTS

Major differences between the original budget and the final amended budget of the General Fund are briefly summarized as follows:

- The amended budgeted revenues were \$4,466,451, actual revenues were \$4,444,998 which was a unfavorable variance of only \$21,453. Covid rebound of participation by the public was realized.
- The amended budgeted expenditures were \$4,390,964, actual expenditures were \$4,408,788 which was an unfavorable variance of only \$17,824.
- The overall final budget compared to the original budget reflects an decrease of Excess Revenues over Expenditures of \$78,523.
- The amended budget planned for total revenues over expenses of \$75,487, and the actual 2021 total revenue over expenses was an increase of \$36,210, an unfavorable variance. Smaller Covid 19 impacts on profit type programs resulted in less restrictions to reach full revenue potential.
- Capital Outlay equipment was purchased for \$11,701 included in the budget results.
- When we accepted the Parish's bond proceeds in 2008 for the construction of our new facilities, we added annual payments to the Parish of approximately \$693,000 to our budget. The first part of the plan to pay for this additional expense was to roll forward our taxes in 2008, which added \$377,944 to our tax collections. This still left a \$315,056 deficit for the payments to the Parish. The second part of the plan to pay for the additional expenditures was to be paid through our annual growth rate in our tax collections. It was estimated that with a modest 4% growth rate by 2013, we would almost make enough to cover the additional payments. General Fund tax collections for 2013 increased 4.39% over the 2012 collections because of the reassessment and annual growth. In 2021, we collected \$1,396,277 more in General Fund property taxes than we did in 2007. The required bond payment to the parish was \$647,415.

Revenues:

With continued growth within the district, the reassessment increased overall valued property
which has overcome the temporary reduction of selected properties due to flood damage in 2016.
The District's ad valorem revenues increased again in 2021 as compared to the 2016 level by an
actual 20% increase. From preliminary assessor reports, the 2022 tax base will grow again over
the the 2021 amounts.

• Charges for Services were originally budgeted at \$1,664,500 and was amended to \$1,475,831. This was a decrease of 11.34% compared to the prior Covid year. Actual revenues for Charges for Services amounted to \$1,481,370 in 2021 which resulted in a favorable variance amount greater than budget by \$5,539.

Expenditures:

- Budgeted expenditures were amended with an decrease of \$230,726 over the original budget since governmental mandates continued to impact all programs. The actual results yielded a \$17,824 unfavorable variance over the amended 2021 budget.
- Parks and Recreation Personnel Expenses which includes salaries and wages, payroll taxes and benefits were more than the final budget by \$9,333 for an unfavorable variance. This was due primarily to slight increases in health and retirement expense as compared to the final budget.
- Actual Program expenses were \$2,340 under the amended budget due to management's oversight of spending from Covid impacts as in past year.
- The general operations actual expenses were a \$10,831 unfavorable variance from the amended budget. The major variances between the amended budget and the actual expenses were as follows:
 - Building grounds repair actual expenses were greater than the amended budget for The Pines and on tractors by \$8,835 as unfavorable.
 - Other slight increases included actual fuel for trucks and tractors along with janitorial service by a total of \$1,092 unfavorable variance. Various sectors of the general operations were managed to result in small favorable variances

CAPITAL ASSETS

Capital Assets. PARDS investment in capital assets as of December 31, 2021 amounted to \$1,986,054 (net of accumulated depreciation). This investment in capital assets includes land, buildings and system, improvements, machinery and equipment and park facilities. The total net derease in PARDS' investment in capital assets for the current year was \$189,363 or 8.7%. The cause of the decrease was due to current depreciation of \$201,064 and only \$11,701 in additions in the current year.

Major capital asset purchases during the current fiscal year included the following:

- Mowing equipment items added in 2021 totaled \$11,701.
- Depreciation expense for 2021 amounted to \$201,064.

Additional information on PARDS' capital assets can be found in Note 5 of this report.

LONG-TERM DEBT

At the end of the current year, PARDS' had total bonded debt outstanding of \$50,000. This debt is secured by current restricted cash from prior ad valorem tax on real and business personal property within the District.

Additional information on PARDS' long-term debt activity for 2021 can be found in Note 6 on page 35 of this report.

FUTURE EXPENSES

On August 4, 2009 the Board of Commissioners signed a contract to build a \$6,112,000 Fitness and Aquatics Center and Water Park. This project is financed with a portion of the \$7,500,000 bond the Parish issued on behalf of the Recreation District. Future bond payments are approximately \$647,000 per year but fluctuates slightly year to year. The final payment is scheduled for October of 2038.

The FAC opened in March 2011. In its tenth year of operation, emphasis on membership is a continued challenge to keep pace with projections. We expect the numbers of memberships to continue a gradual increase in the future with the addition and added emphasis on crossfit exercise type programs.

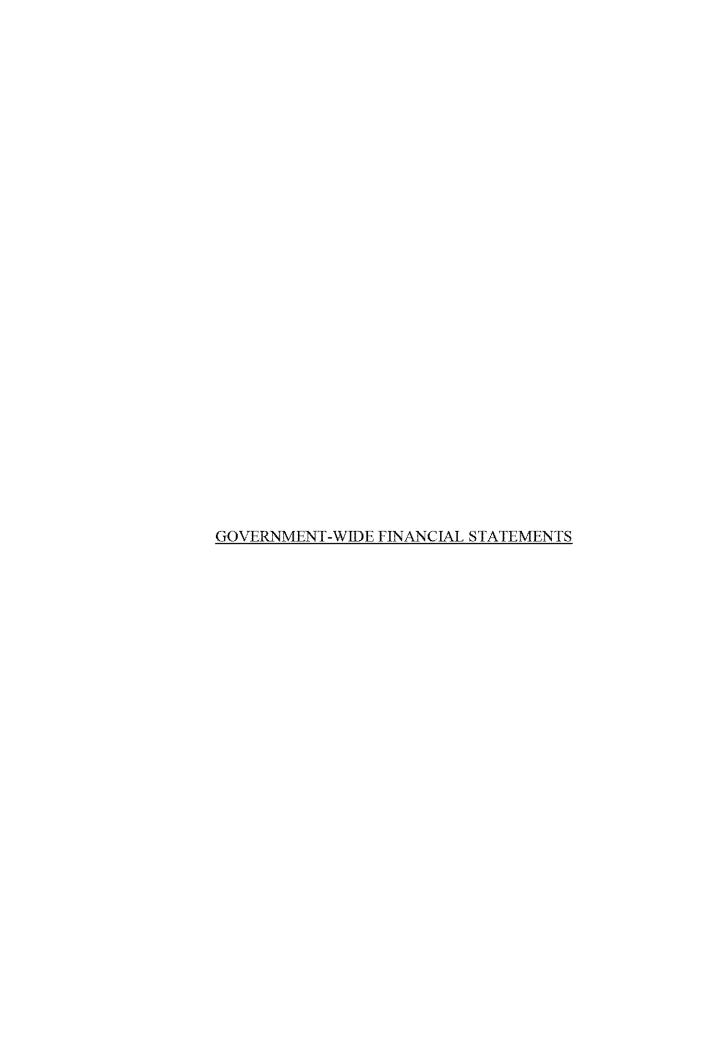
The Pines golf course has been acquired and has a huge potential for hosting events, providing youth golf, and providing the public with a very good 9 hole course for play. Concessions and membership at The Pines course has been beyond expectation since its first partial year of operation.

With greater than ten full seasons of Aqua PARDS and eleven years of operating the Fitness and Aquatics Center, PARDS has a history to base future budgets on. The 2022 budget will again accurately reflect actual revenue and expenses in a concise way. Improvements and needed repairs to the aquatic center were completed in 2021 and a Dog exercise park was established in prior year at South Park. Soccer field improvements are in process as well as a refurbishment of the Delrie four plex baseball park since the participation demands are requiring high standards. Covid 19 impacts have set back capital item purchases in 2020 and in 2021. As normalcy is regained at park programs, normal growth is returning for all programs.

Future enhancements to South Park and other areas at North Park relating to general maintenance is planned for including walking trails and pavilion enhancements for the public.

REQUEST FOR INFORMATION

This financial report is designed to provide a general overview of PARDS' finances for all those with an interest in the District's finances. Questions concerning any of the information provided in this report or requests for additional financial information should be addressed to the Superintendent, Mr. Gary Templeton, Post Office Box 1281, Denham Springs, Louisiana, 70727-1281.



STATEMENT OF NET POSITION

DECEMBER 31, 2021

(With Comparative Totals as of December 31, 2020)

2021 2020 Cash and Cash Equivalents \$ 273,415 \$ 319,922 Ad Valorem Taxes Receivable, Net of Allowance 2,856,440 2,738,211 Other Receivables 12,296 7,541 Supplies Inventory 733 1,208 Deposits 25,914 22,611 Prepaid Insurance 25,914 22,611 Capital Assets 728,589 728,589 Other Capital Assets, Net of Depreciation 1,257,655 1,446,828 Net Pension Asset 333,224 - Total Assets 333,224 - DEFERRED OUTFLOW OF RESOURCES 363,045 296,753 Deferred Outflows - Related to Pensions 363,045 296,753 Accrued Liabilities 22,571 29,128 Accrued Liabilities 29,571 29,128 Interest Payable 87 1,746 Accrued Liabilities 50,000 50,000 Due Within One Year 50,000 50,000 Due under Than One Year 50,000 50,000 Total Liabiliti		Governmental Activities		
Cash and Cash Equivalents \$ 273,415 \$ 319,922 Ad Valorem Taxes Receivable, Net of Allowance 2,856,440 2,738,211 Other Receivables 12,296 7,541 Supplies Inventory 733 1,208 Deposits 20 20 Prepaid Insurance 25,914 22,611 Capital Assets 728,589 728,589 Other Capital Assets, Net of Depreciation 1,257,465 1,446,828 Net Pension Asset 333,224 - DEFERRED OUTFLOW OF RESOURCES Deferred Outflows - Related to Pensions 363,045 296,753 LIABILITIES Accounts Payable 172,864 141,314 Accrued Liabilities 92,571 29,128 Interest Payable 870 1,740 Non-Current Liabilities: 870 50,000 Net Pension Liability - 8,416 Due Within One Year 50,000 50,000 Due in More Than One Year 50,000 50,000 Deferred Inflows - Related to Pensions 690,224 </th <th></th> <th>2021</th> <th>2020</th>		2021	2020	
Ad Valorem Taxes Receivable, Net of Allowance 2,856,440 2,738,211 Other Receivables 12,296 7,541 Supplies Inventory 733 1,208 Deposits 20 20 Prepaid Insurance 25,914 22,611 Capital Assets: 35,914 22,611 Land and Construction in Progress 728,589 728,589 Other Capital Assets, Net of Depreciation 1,257,465 1,446,828 Net Pension Asset 333,224 - DEFERRED OUTFLOW OF RESOURCES LIABILITIES Accounts Payable 172,864 141,314 Accounts Payable 870 1,740 Non-Current Liabilities 92,571 29,128 Interest Payable 870 1,740 Non-Current Liabilities 50,000 50,000 Due within One Year 50,000 50,000 Due in More Than One Year - 50,000 Deferred Inflows - Related to Pensions 690,224 390,961 Net P	ASSETS			
Other Receivables 12,296 7,541 Supplies Inventory 733 1,208 Deposits 20 20 Prepaid Insurance 25,914 22,611 Capital Assets: 35,914 22,611 Land and Construction in Progress 728,589 728,589 Other Capital Assets, Net of Depreciation 1,257,465 1,446,828 Net Pension Asset 333,224 - DEFERRED OUTFLOW OF RESOURCES LIABILITIES Accounts Payable 172,864 141,314 Accorued Liabilities 92,571 29,128 Interest Payable 870 1,740 Non-Current Liabilities: Net Pension Liability - 8,416 De Within One Year 50,000 50,000 Due in More Than One Year 50,000 50,000 DEFERRED INFLOW OF RESOURCES Deferred Inflows - Related to Pensions 690,224 390,961 Net POSITION Net POSITION Net Posit	Cash and Cash Equivalents	\$ 273,415	\$ 319,922	
Supplies Inventory 733 1,208 Deposits 20 20 Prepaid Insurance 25,914 22,611 Capital Assets: 25,914 22,611 Land and Construction in Progress 728,589 728,589 Other Capital Assets, Net of Depreciation 1,257,465 1,446,828 Net Pension Asset 333,224 - Total Assets 5,488,096 5,264,930 Deferred Outflows - Related to Pensions 363,045 296,753 LIABILITIES Accounts Payable 172,864 141,314 Accrued Liabilities 92,571 29,128 Interest Payable 870 1,740 Non-Current Liabilities 92,571 29,128 Net Pension Liability - 8,416 Due within One Year 50,000 50,000 Due in More Than One Year 50,000 50,000 Total Liabilities 316,305 280,598 Deferred Inflows - Related to Pensions 690,224 390,961 <td colspan<="" td=""><td>Ad Valorem Taxes Receivable, Net of Allowance</td><td>2,856,440</td><td>2,738,211</td></td>	<td>Ad Valorem Taxes Receivable, Net of Allowance</td> <td>2,856,440</td> <td>2,738,211</td>	Ad Valorem Taxes Receivable, Net of Allowance	2,856,440	2,738,211
Deposits 20 20 Prepaid Insurance 25,914 22,611 Capital Assets: 25,914 22,611 Land and Construction in Progress 728,589 728,589 Other Capital Assets, Net of Depreciation 1,257,465 1,446,828 Net Pension Asset 333,224 - Total Assets 5,488,096 5,264,930 DEFERRED OUTFLOW OF RESOURCES LIABILITIES Accounts Payable 172,864 141,314 Accrued Liabilities 92,571 29,128 Interest Payable 870 1,740 Non-Current Liabilities 92,571 29,128 Interest Payable 50,000 50,000 Dewithin One Year 50,000 50,000 Due within One Year 50,000 50,000 Due in More Than One Year - 50,000 Total Liabilities 316,305 280,598 Deferred Inflows - Related to Pensions 690,224 390,961 Net Position	Other Receivables	12,296	7,541	
Prepaid Insurance 25,914 22,611 Capital Assets: 28,589 728,589 Other Capital Assets, Net of Depreciation 1,257,465 1,446,828 Net Pension Asset 333,224 - Total Assets 5,488,096 5,264,930 DEFERRED OUTFLOW OF RESOURCES LIABILITIES Accounts Payable 172,864 141,314 Accrued Liabilities 92,571 29,128 Interest Payable 870 1,740 Non-Current Liabilities: 870 1,740 Non-Current Liabilities: 8,416 92,571 29,128 Interest Payable 50,000 50,000 50,000 50,000 Due Within One Year 50,000 50,000 50,000 50,000 50,000 Deferred Inflows - Related to Pensions 690,224 390,961 930,961 NET POSITION Net Investment in Capital Assets 1,936,054 2,194,760 Restricted for Debt Service 69,349 183,588 <th< td=""><td>Supplies Inventory</td><td>733</td><td>1,208</td></th<>	Supplies Inventory	733	1,208	
Capital Assets: 728,589 728,589 Other Capital Assets, Net of Depreciation 1,257,465 1,446,828 Net Pension Asset 333,224 - Total Assets 5,488,096 5,264,930 DEFERRED OUTFLOW OF RESOURCES LIABILITIES Accounts Payable 172,864 141,314 Accounts Payable 870 1,740 Accounts Payable 870 1,740 Non-Current Liabilities 92,571 29,128 Interest Payable 870 1,740 Non-Current Liabilities: - 8,416 Due Within One Year 50,000 50,000 Due in More Than One Year 50,000 50,000 Total Liabilities 316,305 280,598 DEFERRED INFLOW OF RESOURCES Deferred Inflows - Related to Pensions 690,224 390,961 NET POSITION Net Investment in Capital Assets 1,936,054 2,194,760 Restricted for Debt Service 69,349		20	20	
Land and Construction in Progress 728,589 728,589 Other Capital Assets, Net of Depreciation 1,257,465 1,446,828 Net Pension Asset 333,224 - Total Assets 5,488,096 5,264,930 DEFERRED OUTFLOW OF RESOURCES LIABILITIES Accounts Payable 172,864 141,314 Accrued Liabilities 92,571 29,128 Interest Payable 870 1,740 Non-Current Liabilities: - 8,416 Due Within One Year 50,000 50,000 Due in More Than One Year - 50,000 Total Liabilities 316,305 280,598 DEFERRED INFLOW OF RESOURCES Deferred Inflows - Related to Pensions 690,224 390,961 NET POSITION Net Investment in Capital Assets 1,936,054 2,194,760 Restricted for Debt Service 69,349 183,588 Unrestricted 2,839,209 2,511,776	Prepaid Insurance	25,914	22,611	
Other Capital Assets, Net of Depreciation 1,257,465 1,446,828 Net Pension Asset 333,224 - Total Assets 5,488,096 5,264,930 DEFERRED OUTFLOW OF RESOURCES LIABILITIES Accounts Payable 363,045 296,753 Accounts Payable 172,864 141,314 Accounts Payable 870 1,740 Non-Current Liabilities 870 1,740 Non-Current Liabilities 8,416 Due Within One Year 50,000 50,000 Due in More Than One Year - 50,000 Deferred Inflows - Related to Pensions 690,224 390,961 NET POSITION Net Investment in Capital Assets 1,936,054 2,194,760 Restricted for Debt Service 69,349 183,588 Unrestricted 2,839,209 2,511,776	Capital Assets:			
Net Pension Asset 333,224 - Total Assets 5,488,096 5,264,930 DEFERRED OUTFLOW OF RESOURCES LIABILITIES Accounts Payable 172,864 141,314 Accounts Payable 870 1,740 Non-Current Liabilities 870 1,740 Non-Current Liabilities 8,416 50,000 50,000 Due Within One Year 50,000 50,000 50,000 Due in More Than One Year - 50,000 50,000 Total Liabilities 316,305 280,598 DEFERRED INFLOW OF RESOURCES Deferred Inflows - Related to Pensions 690,224 390,961 NET POSITION Net Investment in Capital Assets 1,936,054 2,194,760 Restricted for Debt Service 69,349 183,588 Unrestricted 2,839,209 2,511,776	Land and Construction in Progress	728,589	728,589	
5,488,096 5,264,930 DEFERRED OUTFLOW OF RESOURCES LIABILITIES Accounts Payable 172,864 141,314 Accrued Liabilities 92,571 29,128 Interest Payable 870 1,740 Non-Current Liabilities: 870 1,740 Non-Current Liability - 8,416 Due Within One Year 50,000 50,000 Due in More Than One Year - 50,000 Total Liabilities 316,305 280,598 DEFERRED INFLOW OF RESOURCES Deferred Inflows - Related to Pensions 690,224 390,961 NET POSITION Net Investment in Capital Assets 1,936,054 2,194,760 Restricted for Debt Service 69,349 183,588 Unrestricted 2,839,209 2,511,776	<u>-</u>	1,257,465	1,446,828	
DEFERRED OUTFLOW OF RESOURCES LIABILITIES Accounts Payable 172,864 141,314 Accrued Liabilities 92,571 29,128 Interest Payable 870 1,740 Non-Current Liabilities: 870 1,740 Net Pension Liability - 8,416 Due Within One Year 50,000 50,000 Due in More Than One Year - 50,000 Total Liabilities 316,305 280,598 DEFERRED INFLOW OF RESOURCES Deferred Inflows - Related to Pensions 690,224 390,961 NET POSITION Net Investment in Capital Assets 1,936,054 2,194,760 Restricted for Debt Service 69,349 183,588 Unrestricted 2,839,209 2,511,776	Net Pension Asset	333,224		
Deferred Outflows - Related to Pensions 363,045 296,753 LIABILITIES Accounts Payable 172,864 141,314 Accrued Liabilities 92,571 29,128 Interest Payable 870 1,740 Non-Current Liabilities: - 8,416 Net Pension Liability - 8,416 Due Within One Year 50,000 50,000 Due in More Than One Year - 50,000 Total Liabilities 316,305 280,598 DEFERRED INFLOW OF RESOURCES Deferred Inflows - Related to Pensions 690,224 390,961 NET POSITION Net Investment in Capital Assets 1,936,054 2,194,760 Restricted for Debt Service 69,349 183,588 Unrestricted 2,839,209 2,511,776	Total Assets	5,488,096	5,264,930	
LIABILITIES Accounts Payable 172,864 141,314 Accrued Liabilities 92,571 29,128 Interest Payable 870 1,740 Non-Current Liabilities: *** *** Net Pension Liability - 8,416 Due Within One Year 50,000 50,000 Due in More Than One Year - 50,000 Total Liabilities 316,305 280,598 DEFERRED INFLOW OF RESOURCES Deferred Inflows - Related to Pensions 690,224 390,961 NET POSITION Net Investment in Capital Assets 1,936,054 2,194,760 Restricted for Debt Service 69,349 183,588 Unrestricted 2,839,209 2,511,776	DEFERRED OUTFLOW OF RESOURCES			
Accounts Payable 172,864 141,314 Accrued Liabilities 92,571 29,128 Interest Payable 870 1,740 Non-Current Liabilities: Net Pension Liability - 8,416 Due Within One Year 50,000 50,000 Due in More Than One Year - 50,000 Total Liabilities 316,305 280,598 DEFERRED INFLOW OF RESOURCES NET POSITION Net Investment in Capital Assets 1,936,054 2,194,760 Restricted for Debt Service 69,349 183,588 Unrestricted 2,839,209 2,511,776	Deferred Outflows - Related to Pensions	363,045	296,753	
Accrued Liabilities 92,571 29,128 Interest Payable 870 1,740 Non-Current Liabilities: Net Pension Liability - 8,416 Due Within One Year 50,000 50,000 Due in More Than One Year - 50,000 Total Liabilities 316,305 280,598 DEFERRED INFLOW OF RESOURCES Deferred Inflows - Related to Pensions 690,224 390,961 NET POSITION Net Investment in Capital Assets 1,936,054 2,194,760 Restricted for Debt Service 69,349 183,588 Unrestricted 2,839,209 2,511,776	LIABILITIES			
Interest Payable 870 1,740 Non-Current Liabilities: - 8,416 Net Pension Liability - 8,416 Due Within One Year 50,000 50,000 Due in More Than One Year - 50,000 Total Liabilities 316,305 280,598 DEFERRED INFLOW OF RESOURCES NET POSITION Net Investment in Capital Assets 1,936,054 2,194,760 Restricted for Debt Service 69,349 183,588 Unrestricted 2,839,209 2,511,776	Accounts Payable	172,864	141,314	
Non-Current Liabilities: 8,416 Net Pension Liability - 8,416 Due Within One Year 50,000 50,000 Due in More Than One Year - 50,000 Total Liabilities 316,305 280,598 DEFERRED INFLOW OF RESOURCES NET POSITION Net Investment in Capital Assets 1,936,054 2,194,760 Restricted for Debt Service 69,349 183,588 Unrestricted 2,839,209 2,511,776	Accrued Liabilities	92,571	29,128	
Net Pension Liability - 8,416 Due Within One Year 50,000 50,000 Due in More Than One Year - 50,000 Total Liabilities 316,305 280,598 DEFERRED INFLOW OF RESOURCES NET POSITION Net Investment in Capital Assets 1,936,054 2,194,760 Restricted for Debt Service 69,349 183,588 Unrestricted 2,839,209 2,511,776	Interest Payable	870	1,740	
Due Within One Year 50,000 50,000 Due in More Than One Year - 50,000 Total Liabilities 316,305 280,598 DEFERRED INFLOW OF RESOURCES Deferred Inflows - Related to Pensions 690,224 390,961 NET POSITION Net Investment in Capital Assets 1,936,054 2,194,760 Restricted for Debt Service 69,349 183,588 Unrestricted 2,839,209 2,511,776	Non-Current Liabilities:			
Due in More Than One Year - 50,000 Total Liabilities 316,305 280,598 DEFERRED INFLOW OF RESOURCES Deferred Inflows - Related to Pensions 690,224 390,961 NET POSITION Net Investment in Capital Assets 1,936,054 2,194,760 Restricted for Debt Service 69,349 183,588 Unrestricted 2,839,209 2,511,776	• • • • • • • • • • • • • • • • • • •	-	8,416	
Total Liabilities 316,305 280,598 DEFERRED INFLOW OF RESOURCES Deferred Inflows - Related to Pensions 690,224 390,961 NET POSITION Net Investment in Capital Assets 1,936,054 2,194,760 Restricted for Debt Service 69,349 183,588 Unrestricted 2,839,209 2,511,776	Due Within One Year	50,000	50,000	
DEFERRED INFLOW OF RESOURCES Deferred Inflows - Related to Pensions 690,224 390,961 NET POSITION Net Investment in Capital Assets 1,936,054 2,194,760 Restricted for Debt Service 69,349 183,588 Unrestricted 2,839,209 2,511,776	Due in More Than One Year		50,000	
Deferred Inflows - Related to Pensions 690,224 390,961 NET POSITION Net Investment in Capital Assets 1,936,054 2,194,760 Restricted for Debt Service 69,349 183,588 Unrestricted 2,839,209 2,511,776	Total Liabilities	316,305	280,598	
NET POSITION Net Investment in Capital Assets 1,936,054 2,194,760 Restricted for Debt Service 69,349 183,588 Unrestricted 2,839,209 2,511,776	DEFERRED INFLOW OF RESOURCES			
Net Investment in Capital Assets 1,936,054 2,194,760 Restricted for Debt Service 69,349 183,588 Unrestricted 2,839,209 2,511,776	Deferred Inflows - Related to Pensions	690,224	390,961	
Restricted for Debt Service 69,349 183,588 Unrestricted 2,839,209 2,511,776	NET POSITION			
Restricted for Debt Service 69,349 183,588 Unrestricted 2,839,209 2,511,776	Net Investment in Capital Assets	1,936,054	2,194,760	
Unrestricted 2,839,209 2,511,776	*	· · · · · · ·		
	Unrestricted	2,839,209	,	
	Total Net Position	\$ 4,844,612		

The notes to the financial statements are an integral part of this statement.

STATEMENT OF ACTIVITIES

FOR THE YEAR ENDED DECEMBER 31, 2021

(With Comparative Totals for the Year Ended December 31, 2020)

			_	Program Revenues Operating Capital Charges for Grants and Grants and			-	Total Gover Activities - Ne Revenue and In Net Po	et (Expense) d Changes		
		Expenses		Services		Contributions		Contributions		2021	2020
FUNCTIONS/PROGRAMS Governmental Activities: Parks and Recreation:											
	\$	2,156,889	\$	_	\$	15,977	\$	_	\$	(2,140,912) \$	(2,165,081)
Program Expenses	Ψ	243,697	Ψ	1,487,370	Ψ	-	Ψ	_	Ψ	1,243,673	862,923
General Operations		2,101,570		38,662		-		-		(2,062,908)	(1,892,271)
Debt Service:											
Interest on Long-Term Debt	_	4,380	_	-		-		-		(4,380)	(8,179)
Total Governmental											
Activities	\$_	4,506,536	\$_	1,526,032	\$	15,977	\$	-	=	(2,964,527)	(3,202,608)
		axes: Property Tax	ec.	Levied for	Ge	eneral Purposes				2,858,003	2,801,313
		Property Tax				_	,			19	2,001,313
		terest and In								31,275	37,903
		onsorships			U					19,600	15,700
	M	liscellaneous							_	10,118	25,327
										2,919,015	2,880,243
	Cl	hange in Net	Po	osition						(45,512)	(322,365)
	N	et Position - 1	Be	ginning of Y	l ea	ar			_	4,890,124	5,212,489
	N	et Position - 1	En	d of Year					\$_	4,844,612 \$	4,890,124



BALANCE SHEET - GOVERNMENTAL FUNDS

DECEMBER 31, 2021

(With Comparative Totals as of December 31, 2020)

		Debt	То	tal
	General	Service	Governme	ntal Funds
	Fund	Fund	2021	2020
ASSETS				
Cash and Cash Equivalents	\$ 207,648	\$ 65,767	\$ 273,415	\$ 319,922
Ad Valorem Taxes Receivable	2,944,784	-	2,944,784	2,822,898
Allowance for Uncollectible Ad Valorem Taxes	(88,344)	-	(88,344)	(84,687)
Other Receivables	12,296	-	12,296	7,541
Due From General Fund	-	3,642	3,642	3,042
Supplies Inventory	733	-	733	1,208
Deposits	20_		20_	20_
Total Assets	\$ 3,077,137	\$ 69,409	\$ 3,146,546	\$ 3,069,944
LIABILITIES AND FUND BALANCES				
Liabilities:				
Accounts Payable	\$ 172,804	\$ 60	\$ 172,864	\$ 141,314
Accrued Payroll	18,470	-	18,470	13,877
Payroll Taxes and Related Benefits Payable	71,101	-	71,101	3,573
Due to Primary Government	3,000	-	3,000	3,000
Rental Security Deposits	-	-	-	2,685
Unearned Revenue	-	-	-	5,993
Due to Debt Service Fund	3,642	_	3,642	3,042
Total Liabilities	269,017	60	269,077	173,484
Fund Balances:				
Nonspendable:				
Supplies Inventory	733	-	733	1,208
Restricted for:				
Debt Service	-	69,349	69,349	124,550
Unassigned	2,807,387		2,807,387	2,770,702
Total Fund Balances	2,808,120	69,349	2,877,469	2,896,460
Total Liabilities and Fund Balances	\$ 3,077,137	\$ 69,409	\$ 3,146,546	\$ 3,069,944

The notes to the financial statements are an integral part of this statement.

RECONCILIATION OF THE GOVERNMENTAL FUNDS BALANCE SHEET TO THE STATEMENT OF NET POSITION

DECEMBER 31, 2021

(With Comparative Totals as of December 31, 2020)

	2021	2020
Total Fund Balances - Governmental Funds	\$ 2,877,469	\$ 2,896,460
Cost of Capital Assets	9,575,980	9,564,279
Less: Accumulated Depreciation	(7,589,926)	(7,388,862)
	1,986,054	2,175,417
Prepaid Insurance	25,914	22,611
Elimination of Interfund Assets and Liabilities:		
Due from General Fund	3,642	3,042
Due to Debt Service Fund	(3,642)	(3,042)
	-	-
Long-Term Liabilities:		
Bonds Payable	(50,000)	(100,000)
Net Pension Asset (Liability)	333,224	(8,416)
Accrued Interest Payable	(870)	(1,740)
	282,354	(110,156)
Deferred Outflows of Resources Related to Pensions		
are not Reported in Governmental Funds	363,045	296,753
Deferred Inflows of Resources Related to Pensions		
are not Reported in Governmental Funds	(690,224)	(390,961)
Net Position	\$ 4,844,612	\$ 4,890,124

$\frac{\text{STATEMENT OF REVENUES, EXPENDITURES, AND CHANGES IN FUND BALANCES}}{\text{GOVERNMENTAL FUNDS}}$

FOR THE YEAR ENDED DECEMBER 31, 2021

(With Comparative Totals for the Year Ended December 31, 2020)

		Debt	То	tal
	General	Service	Governme	ntal Funds
	Fund	Fund	2021	2020
Revenues:				
Ad Valorem Taxes	\$ 2,858,003	\$ 19	\$ 2,858,022	\$2,801,313
Intergovernmental	6,000	-	6,000	6,000
Interest	31,245	30	31,275	37,903
Charges for Services:				
Day Camp and Before and				
After School Fees	417,141	-	417,141	302,547
Team Registrations	328,930	-	328,930	130,434
Recreational Center Rental	32,523	-	32,523	14,298
Ballfield Rentals	11,850	-	11,850	11,725
Fitness and Aquatics Center	489,621	-	489,621	299,323
West Livingston Rental	11,335	-	11,335	4,000
Tournament Income	17,150	-	17,150	30,140
The Pines	172,820	-	172,820	236,349
Concessions:				
Subcontracted	25,841	-	25,841	12,295
Internally Controlled	10,129	-	10,129	14,044
Vending Machines	2,692	-	2,692	467
Sponsorships	19,600	-	19,600	15,700
Miscellaneous	10,118	_	10,118	25,327
Total Revenues	4,444,998	49	4,445,047	3,941,865
Expenditures:				
Parks and Recreation Personnel:				
Salaries and Wages	1,897,849	-	1,897,849	1,809,506
Commissioners Per Diem	6,600	-	6,600	5,400
Payroll Taxes	75,812	=	75,812	65,538
Retirement Contributions	144,550	_	144,550	155,491
Health and Life Insurance	124,770		124,770	127,545
	2,249,581	-	2,249,581	2,163,480

STATEMENT OF REVENUES, EXPENDITURES, AND CHANGES IN FUND BALANCES GOVERNMENTAL FUNDS (CONTINUED)

FOR THE YEAR ENDED DECEMBER 31, 2021

(With Comparative Totals for the Year Ended December 31, 2020)

		Debt	Tota	ı l
	General	Service	Government	tal Funds
	Fund	Fund	2021	2020
Expenditures (Continued):				
Program Expenses:				
Team Sports	124,555	-	124,555	86,499
Day Camp and Before and After				
School Programs	88,211	-	88,211	54,337
Fitness and Aquatics Center	20,314	-	20,314	13,095
The Pines	10,617	-	10,617	17,962
•	243,697		243,697	171,893
General Operations:				
Utilities	300,127	-	300,127	227,349
Maintenance and Repairs:	•		,	,
Buildings and Grounds	228,902	-	228,902	101,485
Fitness and Aquatics Center	59,111	-	59,111	84,036
Vehicles	7,832	-	7,832	3,102
Tractors	25,095	-	25,095	28,635
West Livingston	13,622	-	13,622	11,570
The Pines	54,740	-	54,740	40,361
Insurance	188,695	-	188,695	192,411
Contracted Services	77,902	-	77,902	84,958
Professional Services	41,585	-	41,585	43,502
Concession Expenses:				
Repairs and Small Equipment Purchases	1,614	-	1,614	2,926
Internally Controlled	16,622	-	16,622	16,304
Vending Machines	4,939	-	4,939	3,852
The Pines	11,827	-	11,827	17,248
Telephone	19,046	-	19,046	18,916
Janitorial Supplies and Service	17,707	-	17,707	17,518
Truck and Tractor - Gas and Oil	24,385	-	24,385	15,727
Sponsorship Expenses	3,550	-	3,550	1,372
Office Supplies	6,279	-	6,279	5,500
Uniforms	20,743	-	20,743	9,667
Advertising	350	-	350	2,343

(CONTINUED)

STATEMENT OF REVENUES, EXPENDITURES, AND CHANGES IN FUND BALANCES GOVERNMENTAL FUNDS (CONTINUED)

FOR THE YEAR ENDED DECEMBER 31, 2021

(With Comparative Totals for the Year Ended December 31, 2020)

		Debt	To	tal
	General	Service	Governmen	ntal Funds
	Fund	Fund	2021	2020
General Operations (Continued):				
Dues and Subscriptions	369	-	369	275
Postage and Freight	1,230	-	1,230	1,404
Miscellaneous	15,785	-	15,785	10,677
Assessors Pension Fund	114,337	-	114,337	110,376
Capital Outlay	11,701	-	11,701	48,039
Intergovernmental Transfer	647,415		647,415	647,390_
	1,915,510	-	1,915,510	1,746,943
Debt Service:				
Principal Retirement	-	50,000	50,000	50,000
Interest Expense	-	5,250	5,250	8,750
Agent Fee				300
		55,250	55,250	59,050
Total Expenditures	4,408,788	55,250	4,464,038	4,141,366
Excess (Deficiency) of Revenues				
Over Expenditures	36,210	(55,201)	(18,991)	(199,501)
Net Change in Fund Balances	36,210	(55,201)	(18,991)	(199,501)
Fund Balances - Beginning of Year	2,771,910	124,550	2,896,460	3,095,961
Fund Balances - End of Year	\$ 2,808,120	\$ 69,349	\$ 2,877,469	\$2,896,460

RECONCILIATION OF THE STATEMENT OF REVENUES, EXPENDITURES AND CHANGES IN FUND BALANCES OF GOVERNMENTAL FUNDS TO THE STATEMENT OF ACTIVITIES

FOR THE YEAR ENDED DECEMBER 31, 2021

(With Comparative Totals for the Year Ended December 31, 2020)

	2021	2020
Total Net Change in Fund Balances - Governmental Funds	\$ (18,991)	\$(199,501)
Amounts Reported for Governmental Activities in the Statement of Activities are Different Because:		
Capital outlays are reported in governmental funds as expenditures. However, in the Statement of Activities, the cost of those assets is allocated over their estimated useful lives as depreciation expense. This is the amount by which depreciation exceeds capital outlays in the period:		
Capital Outlays	11,701	48,039
Depreciation Expense	(201,064)	(217,382)
Change in prepaid insurance	3,303	(2,791)
The issuance of long-term debt (e.g. bonds, leases) provides current financial resources to governmental funds, while the repayment of the principal of long-term debt consumes the current financial resources of governmental funds. Neither transaction, however, has any effect on net position. General Obligation Bond Principal Repayments	50,000	50,000
Some expenses reported in the Statement of Activities do not require the use of current financial resources and, therefore, are not reported as expenditures in the governmental funds. (Increase) Decrease in Net Pension Obligation	ne 92,692	(16,069)
Proportionate share of non-employer contributions to the pension plans do not provide current financial resources and, therefore, are not reported as revenues in the governmental funds.	15,977	14,468
Interest on long-term debt in the Statement of Activities differs from the amount reported in the governmental funds because interest is recognized as an expenditure in the funds when it is due, and thus requires the use of current financial resources. In the Statement of Activities, however, interest expense		
is recognized as the interest accrues, regardless of when it is due.	870	871
Change in Net Position of Governmental Activities	\$ (45,512)	\$ (322,365) =========

The notes to the financial statements are an integral part of this statement.

STATEMENT OF REVENUES, EXPENDITURES, AND CHANGES IN FUND BALANCE BUDGET (GAAP BASIS) AND ACTUAL - GENERAL FUND

FOR THE YEAR ENDED DECEMBER 31, 2021

	Original	Final		Variance With Final Budget Favorable
	Budget	Budget	Actual	(Unfavorable)
Revenues:				
Ad Valorem Taxes	\$ 2,950,000	\$ 2,872,194	\$ 2,858,003	\$ (14,191)
Intergovernmental	6,000	6,000	6,000	-
Interest	48,000	45,000	31,245	(13,755)
Charges for Services:				
Day Camp and Before and				
After School Fees	500,000	420,565	417,141	(3,424)
Team Registrations	259,800	314,693	328,930	14,237
Recreational Center Rental	27,000	24,000	32,523	8,523
Ballfield Rentals	20,000	12,500	11,850	(650)
Fitness and Aquatics Center	545,700	504,848	489,621	(15,227)
The Pines	270,500	169,825	172,820	2,995
West Livingston Rental	6,500	9,500	11,335	1,835
Tournament Income	35,000	19,900	17,150	(2,750)
Concessions:				
Subcontracted	33,000	27,466	25,841	(1,625)
Internally Controlled	13,500	9,600	10,129	529
Vending Machines	4,500	3,000	2,692	(308)
Sponsorships	21,000	19,600	19,600	-
Miscellaneous	35,200	7,760	10,118	2,358
Total Revenues	4,775,700	4,466,451	4,444,998	(21,453)
Expenditures:				
Parks and Recreation Personnel:				
Salaries and Wages	2,008,940	1,896,698	1,897,849	(1,151)
Commissioners Per Diem	8,400	6,800	6,600	200
Payroll Taxes	85,000	73,500	75,812	(2,312)
Retirement Contributions	167,000	139,500	144,550	(5,050)
Health and Life Insurance	135,000	123,750	124,770	(1,020)
	2,404,340	2,240,248	2,249,581	(9,333)

(CONTINUED)

STATEMENT OF REVENUES, EXPENDITURES, AND CHANGES IN FUND BALANCE BUDGET (GAAP BASIS) AND ACTUAL - GENERAL FUND (CONTINUED)

FOR THE YEAR ENDED DECEMBER 31, 2021

				Variance With
	Original	Final		Final Budget Favorable
	Budget	Budget	Actual	(Unfavorable)
		Dauger	Actual	(Omavorable)
Program Expenses:				
Team Sports	116,000	126,470	124,555	1,915
Day Camp and Before and				
After School Programs	129,000	88,500	88,211	289
Fitness and Aquatics Center	37,100	19,567	20,314	(747)
The Pines	18,500	11,500	10,617	883
Tournament Expense	2,000	-	_	_
	302,600	246,037	243,697	2,340
General Operations:				
Utilities	255,000	295,500	300,127	(4,627)
Maintenance and Repairs:				
Buildings and Grounds	150,000	235,000	228,902	6,098
Fitness and Aquatics Center	107,000	59,500	59,111	389
Vehicles	3,000	8,000	7,832	168
Tractors	40,000	21,000	25,095	(4,095)
West Livingston	25,000	13,500	13,622	(122)
The Pines	70,000	50,000	54,740	(4,740)
Insurance	187,000	188,000	188,695	(695)
Contracted Services	89,000	77,737	77,902	(165)
Professional Services	50,000	40,500	41,585	(1,085)
Concession Expenses:				
Repairs and Small Equipment				
Purchases	1,000	1,615	1,614	1
Internally Controlled	19,500	16,003	16,622	(619)
Vending Machines	5,500	5,000	4,939	61
The Pines	18,500	12,500	11,827	673
Telephone	18,000	19,000	19,046	(46)
Janitorial Supplies and Service	19,000	17,500	17,707	(207)
Truck and Tractor - Gas and Oil	20,000	23,500	24,385	(885)
Sponsorship Expenses	5,000	3,550	3,550	-

(CONTINUED)

STATEMENT OF REVENUES, EXPENDITURES, AND CHANGES IN FUND BALANCE BUDGET (GAAP BASIS) AND ACTUAL - GENERAL FUND (CONTINUED)

FOR THE YEAR ENDED DECEMBER 31, 2021

				Variance With
				Final Budget
	Original	Final		Favorable
	Budget	Budget	Actual	(Unfavorable)
Office Supplies	12,500	7,250	6,279	971
Uniforms	8,500	20,600	20,743	(143)
Advertising	5,500	334	350	(16)
Dues and Subscriptions	1,300	370	369	1
Postage and Freight	1,400	1,400	1,230	170
Miscellaneous	20,160	17,854	15,785	2,069
Assessors Pension Fund	100,000	110,376	114,337	(3,961)
Capital Outlay	35,500	11,700	11,701	(1)
Intergovernmental Transfer	647,390	647,390	647,415	(25)
	1,914,750	1,904,679	1,915,510	(10,831)
Total Expenditures	4,621,690	4,390,964	4,408,788	(17,824)
Excess of Revenues Over Expenditures	154,010	75,487	36,210	(39,277)
Fund Balance - Beginning of Year	2,771,910	2,771,910	2,771,910	
Fund Balance - End of Year	\$ 2,925,920	\$ 2,847,397	\$ 2,808,120	\$ (39,277)

NOTES TO THE FINANCIAL STATEMENTS

DECEMBER 31, 2021

Note 1 - Organization, Nature of Operations, and Summary of Significant Accounting Policies -

a. Organization and Nature of Operations

Recreation District No. 3 of the Parish of Livingston, State of Louisiana ("the District") was created November 27, 1973, by the Livingston Parish Council, as provided by Louisiana Revised Statute 33:4562. A board of seven commissioners who are appointed by the Livingston Parish Council governs the District. The purpose of the District is to provide playground and other facilities that promote recreation and general health and well-being. The District encompasses approximately 29% of Livingston Parish, Louisiana, and serves approximately 35,000 people. The District operates four recreational facilities referred to as North Park, South Park, West Livingston Playground, and The Pines at North Park.

b. Reporting Entity

The Livingston Parish Council is the financial reporting entity for Livingston Parish, Louisiana. The Livingston Parish Council appoints a voting majority of the District's governing body and can impose its will on the District. Accordingly, the District has been determined to be a component unit of the Livingston Parish Council.

The accompanying financial statements present information only on the activities and funds maintained by the District and do not present information on the Livingston Parish Council, the general government services provided by that governmental unit, or the other governmental units that comprise the financial reporting entity for Livingston Parish, Louisiana.

The District has no entities or organizations that are required to be included in its financial report as defined by Governmental Accounting Standards Board (GASB) Statement 61.

c. Basis of Statement Presentation

The accompanying financial statements have been prepared in conformity with generally accepted accounting principles (GAAP) of the United States of America as applicable to governmental units. The Governmental Accounting Standards Board (GASB) is the accepted standard setting body for establishing governmental accounting and financial reporting principles.

This financial report has been prepared in conformity with GASB Statement No. 34, Basic Financial Statements - and Management's Discussion and Analysis - for State and Local Governments.

NOTES TO THE FINANCIAL STATEMENTS (CONTINUED)

DECEMBER 31, 2021

d. Fund Accounting

The District uses fund accounting to maintain its financial records and the results of its operations. Fund accounting is designed to demonstrate legal compliance and to aid management by segregating transactions relating to certain governmental functions or activities.

A fund is defined as a separate accounting entity with a self-balancing set of accounts. Funds of the District are classified as governmental funds. Governmental funds account for the District's general activities, including the collection and disbursement of specific or legally restricted monies, the acquisition or construction of general fixed assets, and the servicing of general long-term debt. The governmental funds presented in the financial statements are described as follows:

Governmental Fund Types

General Fund

The General Fund is the general operating fund of the District and accounts for all financial resources, except those required to be accounted for in other funds. All general tax revenues and other receipts that are not allocated by law or contractual agreement to another fund are accounted for in this fund. General operating expenditures and the capital improvement costs that are not paid for through other funds are paid from the General Fund.

Debt Service Fund

The Debt Service Fund is used to account for accumulation of resources for the payment of general long-term debt principal, interest, and related costs.

e. Measurement Focus/Basis of Accounting

Basic Financial Statements - Government-Wide Financial Statements (GWFS)

The Statement of Net Position and the Statement of Activities display information about the reporting government as a whole. These statements include all the financial activities of the District.

The GWFS were prepared using the economic resources measurement focus and the accrual basis of accounting. Revenues, expenses, gains, losses, assets and liabilities resulting from exchange or exchange-like transactions are recognized when the exchange occurs (regardless of when cash is received or disbursed). Revenues, expenses, gains, losses, assets and liabilities resulting from nonexchange transactions are recognized in accordance with the requirements of GASB Statement No. 33, Accounting and Financial Reporting for Nonexchange Transactions.

NOTES TO THE FINANCIAL STATEMENTS (CONTINUED)

DECEMBER 31, 2021

The statement of activities demonstrates the degree to which the direct expenses of a given function or segment are offset by program revenues. *Direct expenses* are those that are clearly identifiable with a specific function or segment. *Program revenues* include 1) charges to customers or applicants who purchase, use, or directly benefit from goods, services, or privileges provided by a given function or segment and 2) grants and contributions that are restricted to meeting the operational or capital requirements of a particular function or segment. Taxes and other items not properly included among program revenues are reported instead as *general revenues*.

The District does not allocate indirect expenses.

Basic Financial Statements - Governmental Funds

The accounting and financial reporting treatment applied to a fund are determined by its measurement focus. Governmental Funds are accounted for using a current financial resources measurement focus. With this measurement focus, only current assets and current liabilities generally are included on the balance sheet. Operating statements of Governmental Funds present increases (i.e., revenues and other financing sources) and decreases (i.e., expenditures and other financing uses) in net current assets.

Fund financial statements report detailed information about the District. The focus of governmental fund financial statements is on major funds rather than reporting funds by type. The General Fund and the Debt Service Fund are considered major funds of the District.

The modified accrual basis of accounting is used by Governmental Funds. Under the modified accrual basis of accounting, revenues are recognized when susceptible to accrual (i.e., when they become both measurable and available). Measurable means the amount of the transaction can be determined and available means collectible within the current period or soon enough thereafter (generally 60 days) to be used to pay liabilities of the current period. Expenditures are recorded when the related fund liability is incurred. The Governmental Funds use the following practices in recording revenues and expenditures:

Revenues

Ad valorem taxes are recorded in the year the taxes are due and payable. Generally, ad valorem taxes are assessed on a calendar year basis, become due on November 15 of each year, and become delinquent on January 1 of the following year. The taxes are generally collected in December, January, and February of the fiscal year.

Interest income is composed of interest from interest-bearing demand deposits, from time deposits and from ad valorem taxes. Interest earned on idle cash, cash equivalents, and investments is recorded when the income is both measurable and available.

NOTES TO THE FINANCIAL STATEMENTS (CONTINUED)

DECEMBER 31, 2021

Intergovernmental revenues are recorded when the income is both measurable and available.

Grant revenues are recorded when the District is entitled to reimbursement of expenditures under the terms of the grant.

Charges for services are recorded as revenue when the fees are collected because they are usually paid at the time the service is rendered.

Other revenues, such as; concession sales, sponsorships, donations, refunds, and miscellaneous revenues are recorded as revenue when the money is received because they are generally not measurable until actually received.

Expenditures

Principal and interest on general long-term obligations are recognized when due. All other expenditures are generally recognized under the modified accrual basis of accounting when the related fund liability is incurred.

Other Financing Sources (Uses)

Other financing sources (uses) include the proceeds from the sale of fixed assets and transfers between funds that are not expected to be repaid. Proceeds from the sale of fixed assets are recorded when received and transfers are recorded when the transfer is made. There were no sales or transfers in the current year.

f. Budgetary Policy and Accounting

The District prepares its annual operating budget on the modified accrual basis of accounting, which is consistent with generally accepted accounting principles (GAAP). The District's budget process also has to follow the requirements of state law as set forth by the Louisiana Local Government Budget Act.

The following procedures are used in establishing the budgetary data reflected in the financial statements:

- Before the second Monday of November, the District prepares a budget for the next fiscal year that begins January 1. The operating budget includes proposed expenditures and the means of financing them.
- The board members discuss the proposed budget at the regular meeting of the Board of Commissioners on the second Monday of November and set the date for the special public hearing on the proposed budget.
- The public hearing to review and discuss the budget is held immediately before the regular meeting of the Board of Commissioners on the second Monday in December. The public hearing for the District's 2021 original budget was held on December 14, 2020.

NOTES TO THE FINANCIAL STATEMENTS (CONTINUED)

DECEMBER 31, 2021

 The budget is adopted at the Board of Commissioners regular monthly meeting immediately following the public hearing.

Once the budget is approved, it can be amended by approval of a majority of the Board of Commissioners. The process of presenting and approving budget amendments follows a procedure similar to the one used to adopt the initial budget. There was one amendment made to the budget that was initially adopted for 2021. The amendment was approved at a regular meeting of the District's Board of Commissioners on December 13, 2021.

All budget appropriations lapse at year-end.

g. Encumbrances

Encumbrances outstanding at year end do not represent GAAP expenditures or liabilities but represent budgetary accounting controls. The Governmental Fund's budget is maintained on the modified accrual basis of accounting except that budgetary basis expenditures include purchase orders and contracts (encumbrances) issued for goods or services not received at year end.

The actual results of operations are presented in accordance with GAAP and the Commission's accounting policies do not recognize encumbrances as expenditures until the period in which the goods or services are actually received and a liability is incurred. At December 31, 2021, the District had no outstanding encumbrances.

h. Inventories

Inventories are valued by management at cost and estimated cost. Inventories consist primarily of equipment fuel. Inventories at year-end are offset by an equal amount of nonspendable fund balance.

i. Cash and Cash Equivalents

Cash includes petty cash, demand deposits, and interest-bearing demand deposits. Cash equivalents include amounts in time deposits and those investments with original maturities of three months or less. Under state law, the District may deposit funds in demand deposits, interest-bearing demand deposits, or time deposits with state banks organized under Louisiana law or any other state of the United States, or under the laws of the United States. Cash and cash equivalents are presented at cost in the District's balance sheet.

j. Investments

Investments are limited by Louisiana Revised Statute (R.S.) 33:2955 and the District's investment policy. If the original maturities of time deposits exceed three months, they are classified as investments; however, if the original maturities are three months or less, they are classified as cash equivalents.

NOTES TO THE FINANCIAL STATEMENTS (CONTINUED)

DECEMBER 31, 2021

GASB Statement 72 requires the District to report its investments at fair value in the balance sheet except for investments in non-participating interest-earning contracts, such as non-negotiable certificates of deposit with redemption terms that do not consider market rates. This type of investment is reported using a cost-based measure, provided that the fair value of the contract is not significantly affected by the impairment of the credit standing of the issuer or other factors.

k. Receivables and Payables

All trade and property tax receivables are shown net of an allowance for uncollectibles. Trade accounts receivable based on agings and estimated charge-off percentages comprise the trade accounts receivable allowance for uncollectibles. The property tax receivable allowance is equal to three percent of the current year property tax levy.

Property taxes are levied in September or October each year on property values assessed as of the same date. Billed taxes become delinquent on January 1 of the following year, at which time the applicable property is subject to lien, and penalties and interest are assessed.

l. Prepaid Items

Payments for general insurance reflect costs that are applicable to future periods and are recorded as prepaid in the government-wide financial statements. In the fund financial statements, the entire payment is treated as a current expenditure even though future periods benefit from the advance payment.

m. Capital Assets and Depreciation

Capital assets include any land, buildings, major park improvements, equipment, and vehicles owned by the District. All capital assets are valued at historical cost, except for donated assets, which are valued at estimated fair market value at the date of donation. At December 31, 2021 the District had no donated assets. In cases where assets are constructed with borrowed money the interest expense paid on the related debt is capitalized as part of the cost of the asset.

It is the District's policy to capitalize purchases of moveable property costing at least \$1,000 and purchases of real property and major park improvements costing at least \$1,500.

All buildings, major park improvements, equipment and vehicles are depreciated using the straight line method of depreciation over the following estimated useful lives:

Assets	Years
Buildings	40
Park Improvements	10 - 30
Equipment	5 - 25
Vehicles	5

NOTES TO THE FINANCIAL STATEMENTS (CONTINUED)

DECEMBER 31, 2021

n. Deferred Outflows and Inflows of Resources

The statement of financial position reports a separate section for deferred outflows and (or) inflows of financial resources. Deferred outflows of resources, represents a consumption of net position that applies to a future period(s) and so will not be recognized as an outflow of resources (expense/expenditure) until then. Deferred inflows of resources represents an acquisition of a net position that applies to a future period(s) and so will not be recognized as an inflow of resources until that time.

All of the District's deferred outflows and inflows of resources on the statement of net position are related to pensions. See pension Note 7.

o. Vacation and Sick Leave

Upon completion of one year of service, all full time employees earn from 10 to 20 days of vacation leave each year depending upon the number of years employed. All full-time employees earn from 5 to 10 days of sick leave each year depending upon when they are hired during the year and the number of years employed. Vacation cannot be carried over from year to year or taken in advance. Sick leave can be accumulated up to a maximum of 100 days. Unused vacation or sick leave is not paid to employees when they terminate. Accordingly, the financial statements do not include any liability for compensated absences. The cost of current leave privileges is recognized as a current year expenditure in the General Fund when the leave is actually used.

p. Transfers and Interfund Loans

Transfers are advances between funds that are not expected to be repaid. In those cases where repayment is expected, the advances are accounted for through the various "due from" and "due to" accounts in the fund financial statements. The "due from" and "due to" accounts are eliminated in the government-wide financial statements.

q. Pension

The District is a participating employer in cost-sharing, multiple-employer defined benefit plan as described in Note 7. For purposes of measuring the net pension liability, deferred outflows of resources and deferred inflows of resources related to pensions, pension expense, information about the fiduciary net position of each of the plans, and additions to/deductions from the plans' fiduciary net position have been determined on the same basis as they are reported by the plans. For this purpose, benefit payments (including refunds of employee contributions) are recognized when due and payable in accordance with the benefit terms. Investments are reported at fair value.

r. Long-Term Obligations

In the government-wide financial statements, long-term debt and other long-term obligations are reported as liabilities in the applicable governmental activities statement of net position.

NOTES TO THE FINANCIAL STATEMENTS (CONTINUED)

DECEMBER 31, 2021

In the fund financial statements, governmental fund types recognize the face amount of debt issued as other financing sources. Premiums received on debt issuances are reported as other financing sources while discounts on debt issuances are reported as other financing uses. Issuance costs, whether or not withheld from the actual debt proceeds received, are reported as debt service expenditures.

s. COVID-19 Pandemic

The COVID-19 outbreak in the United States and globally has caused an economic downturn on a global scale, disrupted global supply chains, and created significant uncertainty, volatility, and disruption across economies and financial markets. Therefore, uncertainty remains regarding the ongoing impact of the COVID-19 outbreak upon the District's financial condition and future results of operations, as well as upon the significant estimates and assumptions that may be utilized in reporting certain assets and liabilities.

t. Use of Estimates

The preparation of financial statements in conformity with generally accepted accounting principles requires management to make estimates and assumptions that affect the reported amounts of assets and liabilities and disclosure of contingent assets and liabilities at the date of the financial statements and the reported amounts of revenues and expenses during the reporting period. Actual results could differ from those estimates, particularly given the significant social and economic disruptions and uncertainties associated with the ongoing COVID-19 pandemic and the COVID-19 control responses, and such differences may be material.

u. Net Position

Net position represents the difference between assets, deferred outflows of resources, liabilities, and deferred inflows of resources. Net position invested in capital assets, consists of capital assets, net of accumulated depreciation, reduced by the outstanding balance of any debt proceeds used for the acquisition, construction, or improvements of those assets. Net position is reported as restricted when there are limitations imposed on its use through external restrictions imposed by creditors, grantors, or laws or regulations of other governments. All other net position is reported as unrestricted.

v. Fund Balance

In accordance with the provisions of Governmental Accounting Standards Board Statement No. 54, the District presents the following classification of fund balances in the governmental fund financial statements:

Nonspendable - Amounts that cannot be spent either because they are in nonspendable form or because they are legally or contractually required to be maintained intact.

Restricted - Amounts that can be spent only for specific purposes because of the state or federal laws, or externally imposed conditions by grantors or creditors.

NOTES TO THE FINANCIAL STATEMENTS (CONTINUED)

DECEMBER 31, 2021

Committed - Amounts that can only be used for specific purposes determined by a formal action of the District. These amounts cannot be used for any other purpose unless the District removes or changes the specified use by taking the same type of action that was employed when the funds were initially committed.

Assigned - Amounts that are designated as committed by the District but are not spendable until a budget resolution is passed.

Unassigned - All amounts not included in other spendable classifications; positive amounts are only in the general fund. The District has not adopted a policy to maintain the general fund's unassigned fund balance above a certain minimum balance.

The details of the fund balances are included in the Balance Sheet - Governmental Funds. Restricted funds are used first as appropriate. Assigned Funds are reduced to the extent that expenditure authority has been budgeted by the District or the Assignment has been changed by the District. Decreases to fund balance first reduce Unassigned Fund balance; in the event that Unassigned becomes zero, then Assigned and Committed Fund Balances are used in that order.

w. Summary Financial Information for 2020

The financial statements include certain prior year summarized information in total. Such information does not include sufficient details to constitute a presentation in conformity with generally accepted accounting principles. Accordingly, such information should be read in conjunction with the District's financial statements for the year ended December 31, 2020, from which the summarized information was derived.

Note 2 - Cash, Cash Equivalents and Investments -

For reporting purposes, cash and cash equivalents include cash, demand deposits, and time certificates of deposit with original maturities of 90 days or less when purchased. If the original maturities of time certificates of deposits exceed three months, they are classified as investments. Under state law the District may deposit funds within a fiscal agent bank organized under the laws of the State of Louisiana, any other state in the union, or under the laws of the United States. Further, the District may invest in time deposits or certificates of deposit of state banks organized under Louisiana law and national banks having principal offices in Louisiana.

As confirmed by the fiscal agents, the District had cash and certificates of deposit with maturities less than 90 days totaling \$297,012 with a carrying amount of \$273,415 and certificates of deposit with maturities over 90 days with a confirmed balance and a carrying amount totaling \$-0- at December 31, 2021. Cash, cash equivalents and certificates of deposits are stated at cost, which approximates market. These deposits must be secured under state law by federal deposit insurance or the pledge of securities owned by the bank. The market value of the pledged securities plus the federal deposit insurance must at all times equal the amount on deposit with the bank. The following is a summary of cash and cash equivalents and certificates of deposit with maturities less than 90 days, and certificates of deposit over 90 days at December 31, 2021:

NOTES TO THE FINANCIAL STATEMENTS (CONTINUED)

DECEMBER 31, 2021

Deposits in Bank Accounts

		Certificates	
	Cash	of Deposit	Total
Book Balance	\$ 273,415	\$ -	\$ 273,415
Bank Balance	\$ 297,012	\$ -	\$ 297,012

Custodial Credit Risk - Deposits. In the case of deposits, this is the risk that in the event of a bank failure, the District's deposits may not be returned to it. To mitigate this risk, state law requires for these deposits (or the resulting bank balances) to be secured by federal deposit insurance or the pledge of securities by the fiscal agent bank. The market value of the pledged securities plus the federal deposit insurance must at all times equal the amount on deposit with the fiscal agent bank. These securities are held in the name of the pledging fiscal agent bank in a holding or custodial bank that is mutually acceptable to both parties. The pledged securities are deemed by Louisiana State Law to be under the control and possession and in the name of the District regardless of its designation by the financial institution in which it is deposited. As of December 31, 2021, none of the District's bank balance of \$297,012 was exposed to custodial credit risk.

Note 3 - Ad Valorem Taxes -

On April 23, 2005, the voters, who live within the boundaries of Recreation District No. 3 of Livingston Parish, Louisiana, passed a 15 mill (\$15 per \$1,000 of assessed valuation) ad valorem tax to provide funds for the operation and maintenance of the public parks located within the District. The tax was effective for a ten year period (2006 - 2015). On November 4, 2014 the voters, who live within the boundaries of Recreation District No. 3 of Livingston Parish, Louisiana, passed a renewal of the levy and collection of the 15 mill ad valorem tax for the purpose of operating and maintaining the District. The tax is effective for a period of ten years, beginning in the year 2015 and ending in the year 2025. In addition to this tax, the District can assess a millage (tax) to provide sufficient funds to pay for the principal and interest on a public improvement bond issue that was approved by the voters who lived in the District during 1991. This millage expired in 2021.

The ad valorem taxes are levied each November 15 on the taxable assessed value listed as of the prior January 1 for all real and business personal property located within the boundaries of Recreation District No. 3. Taxable assessed value represents the appraised value of the property less exemptions allowed by law. The Livingston Parish Assessor periodically determines the appraised values.

As of January 1, 2021, the assessed value of the property located within Recreation District No. 3 of Livingston Parish, Louisiana, was \$208,406,448. For 2021, the District elected to assess 14.13 mills to finance the maintenance and operations of the parks. In addition, management determined that a 0 mill assessment was needed to satisfy the payment of interest on the public improvement bonds. Accordingly, a total of 14.13 mills was assessed for 2021.

NOTES TO THE FINANCIAL STATEMENTS (CONTINUED)

DECEMBER 31, 2021

Taxes are due on November 15, the levy date, and they become delinquent on the following January 1. The taxes are generally collected in December of the current year and January through March of the following year. During late April or May, of the year following the year the tax was levied, the Sheriff's office sends out delinquent notices to the property owners. Soon after the Sheriff has mailed the delinquent notices, he will publish them in the newspaper. After a second publication in the newspaper and at least 30 days from the date of the first publication, the property is advertised for auction. The auction usually takes place in June or July. Properties sold at auction have liens placed on them by their buyers. The Parish will put a lien on any properties not sold at the auction.

Delinquent tax collections are prorated between maintenance and debt service based on the rates adopted by the District for the year the particular levy was assessed. Management has based the allowances for uncollectible ad valorem taxes for the General and Debt Service Funds using historical experience in collecting the taxes and adjusting for allowances of prior years not used by the end of the current year. Historically, approximately 97% of the taxes have been collected. Total taxes assessed and taxes receivable at December 31, 2021, are as follows:

	General Operations	Debt Service	
	14.13 Mills	0.00 Mill	Total
Revenues:	-	***************************************	
2021 Ad Valorem Tax Assessed Add (Less): Current Allowance for	\$ 2,944,784	\$ -	\$ 2,944,784
Uncollectible Taxes Prior Year Collections in Excess of	(88,344)	-	(88,344)
Net Receivable	1,563	19_	1,582
Net Ad Valorem Tax Revenue	\$ 2,858,003	\$ 19	\$ 2,858,022
Receivable:	***************************************	***************************************	
2021 Property Tax Assessed	\$ 2,944,784	\$ -	\$ 2,944,784
Less: Current Year Taxes Collected in 2021 Total Property Taxes Receivable at			
December 31, 2021	2,944,784	-	2,944,784
Less: Allowance for Uncollectible Account Net Property Tax Receivable	ints <u>(88,344</u>)	-	(88,344)
at December 31, 2021	\$ 2,856,440	\$ -	\$ 2,856,440

NOTES TO THE FINANCIAL STATEMENTS (CONTINUED)

DECEMBER 31, 2021

Note 4 - Interfund Receivables and Payables -

From time to time, the District may pay for certain fees with general funds rather than with debt service funds as a matter of convenience. The fund will then reimburse the other fund for amounts advanced on its behalf. As a result, the manner in which cash is spent and received creates short-term interfund loans. A summary of these interfund loans at year-end is as follows:

	Due to	Due from
	Debt Service	General
	<u>Fund</u>	Fund
General Fund	\$ 3,642	\$ -
Debt Service Fund	<u> </u>	3,642
Total	\$ 3,642	\$ 3,642

Note 5 - Changes in Capital Assets -

A summary of changes in capital assets follows:

	Balance December 31, 2020	Additions	Deletions	Balance December 31, 2021
Governmental Activities: Capital Assets not being Depreciated:				
Land	\$ 728,589	s -	s -	\$ 728,589
Construction in Progress				<u>-</u>
Total Capital Assets not				
being Depreciated	728,589	-	-	728,589
Capital Assets being Depreciated:				
Buildings	2,795,583	-	-	2,795,583
Park Improvements	4,332,632	-	-	4,332,632
Vehicles	144,708	-	-	156,409
Equipment and Furniture	1,562,767	<u>11,701</u>		<u>1,562,767</u>
Total Capital Assets being				
Depreciated	8,835,690	11,701	-	8,847,391
Less: Accumulated Depreciation for:				
Buildings	2,101,258	69,443	-	2,170,701
Park Improvements	3,829,041	89,300	-	3,918,341
Vehicles	144,707	696	-	145,403
Equipment and Furniture	<u>1,313,856</u>	41,625		<u>1,355,481</u>
Total Accumulated Depreciation	7,388,862	201,064	-	7,589,926
Total Capital Assets being	***************************************			
Depreciated, Net	1,446,828	(189,363)	-	1,257,465
Total Governmental Activities				
Capital Assets, Net	\$2,175,417	\$ (189,363)	\$ -	\$1,986,054
	3.4			

NOTES TO THE FINANCIAL STATEMENTS (CONTINUED)

DECEMBER 31, 2021

Depreciation expense of \$201,064 was charged to the General Operations function in the Statement of Activities.

Note 6 - Changes in General Long-Term Debt -

The following is a summary of the changes in general long-term debt of the District for the year ended December 31, 2021:

Long-term debt at December 31, 2020	\$100,000
Additions	120)
Repayments	(50,000)
Long-term debt payable at December 31, 2021	\$ 50,000

The long-term debt at year-end, consists of the unpaid principal of public improvement bonds that were originally issued April 1, 1992. At year-end, there were outstanding interest payments totaling \$1,750. The remaining bonds will mature in 2022 at an interest rate of 7.00% percent per annum. The bonds are secured by an ad valorem tax on real and business personal property within Recreation District No. 3 of Livingston Parish.

The annual requirements to amortize the remaining bonds outstanding are as follows:

Year	Yearly P		
Ending	Principal	Interest	Total
2022	\$ 50,000	\$ 1,750	\$ 51,750

Note 7 - Retirement Plan -

The District follows the requirements of GASB Statement 68. Accounting and Financial Reporting for Pensions – an amendment of GASB Statement No. 27 and GASB Statement 71, Pension Transition for Contributions Made Subsequent to the Measurement Date, an amendment to GASB 68. These standards revise and establish new financial reporting requirements for governments that provide their employees with pension benefits. These standards require the District to record its proportionate share of each of the pension plans net pension liability and report the following disclosures:

General Information about the Pension Plan

Parochial Employees Retirement System of Louisiana Plan Description:

Twenty-nine of the District's employees are members of the Parochial Employees' Retirement System (PERS) - Plan "A", a cost-sharing multiple-employer defined benefit plan administered by the Parochial Employees' Retirement System of Louisiana. PERS was established and provided for by R.S. 11:1901 of the Louisiana Revised Statute. The System is composed of two distinct plans, Plan A and Plan B, with separate assets and benefit provisions. PERS issues a publicly available financial report that can be obtained at www.persla.org.

NOTES TO THE FINANCIAL STATEMENTS (CONTINUED)

DECEMBER 31, 2021

Benefits Provided:

The following is a description of the plan and their benefits and is provided for general information purposes only. Participants should refer to the appropriate statutes for more complete information.

1. Retirement

All permanent parish government employees (except those employed by Orleans, Lafourche and East Baton Rouge Parishes) who work at least 28 hours a week shall become members on the date of employment. New employees meeting the age and Social Security criteria have up to 90 days from the date of hire to elect to participate. As of January 1997, elected officials, except coroners, justices of the peace, and parish presidents may no longer join the System. Any member of Plan A can retire providing he/she meets one of the following criteria:

For employees hired prior to January 1, 2007:

- 1 Age 55 with thirty (30) years of creditable service.
- 2 Age 55 with twenty-five (25) years of creditable service.
- 3 Age 60 with a minimum of ten (10) years of creditable service.
- 4 Age 65 with a minimum of seven (7) years of creditable service.

For employees hired after January 1, 2007:

- 1 Age 55 with thirty (30) years of creditable service.
- 2 Age 62 with a minimum of ten (10) years of creditable service.
- 3 Age 67 with a minimum of seven (7) years of creditable service.

Generally, the monthly amount of the retirement allowance for any member of Plan A shall consist of an amount equal to two percent of the members' final average compensation multiplied by his years of creditable service. However, under certain conditions, as outlined in the statutes, the benefits are limited to specified amounts.

2. Survivor Benefits

Upon the death of any member of Plan A with five (5) or more years of service who is not eligible for retirement, the plan provides for benefits for the surviving spouse and minor children, as outlined in the statutes.

Any member of Plan A, who is eligible for normal retirement at time of death, the surviving spouse shall receive an automatic Option 2 benefit, as outlined in the statutes.

NOTES TO THE FINANCIAL STATEMENTS (CONTINUED)

DECEMBER 31, 2021

3. Deferred Retirement Option Plan

Act 338 of 1990 established the Deferred Retirement Option Plan (DROP) for the Retirement System. DROP is an option for that member who is eligible for normal retirement. In lieu of terminating employment and accepting a service retirement, any member of Plan A or B who is eligible to retire may elect to participate in the Deferred Retirement Option Plan (DROP) in which they are enrolled for three years and defer the receipt of benefits. During participation in the plan, employer contributions are payable but employee contributions cease. The monthly retirement benefits that would be payable, had the person elected to cease employment and receive a service retirement allowance, are paid into the DROP Fund. Upon termination of employment prior to or at the end of the specified period of participation, a participant in the DROP may receive, at his option, a lump sum from the account equal to the payments into the account, a true annuity based upon his account balance in that fund, or roll over the fund to an Individual Retirement Account. Interest is accrued on the DROP benefits for the period between the end of DROP participation and the member's retirement date. For individuals who become eligible to participate in the Deferred Retirement Option Plan on or after January 1, 2004, all amounts which remain credited to the individual's subaccount after termination in the Plan will be placed in liquid asset money market investments at the discretion of the board of trustees. These subaccounts may be credited with interest based on money market rates of return or, at the option of the System, the funds may be credited to self-directed subaccounts. The participant in the self-directed portion of this Plan must agree that the benefits payable to the participant are not the obligations of the state or the System, and that any returns and other rights of the Plan are the sole liability and responsibility of the participant and the designated provider to which contributions have been made.

4. Disability Benefits

For Plan A, a member shall be eligible to retire and receive a disability benefit if he/she was hired prior to January 1, 2007, and has at least five years of creditable service or if hired after January 1, 2007, has seven years of creditable service, and is not eligible for normal retirement, and has been officially certified as disabled by the State Medical Disability Board. Upon retirement caused by disability, a member of Plan A shall be paid a disability benefit equal to the lesser of an amount equal to three percent of the member's final average compensation multiplied by his years of service, not to be less than fifteen, or three percent multiplied by years of service assuming continued service to age of sixty.

5. Cost of Living Increases

The Board is authorized to provide a cost of living allowance for those retirees who retired prior to July 1973. The adjustment cannot exceed 2% of the retiree's original benefit for each full calendar year since retirement and may only be granted if sufficient funds are available from investment income in excess of normal requirements. In addition, the Board may provide an additional cost of living increase to all retirees and beneficiaries who are over age sixty-five equal to 2% of the member's benefit paid on October 1, 1977, (or the

NOTES TO THE FINANCIAL STATEMENTS (CONTINUED)

DECEMBER 31, 2021

member's retirement date, if later). Also, the Board may provide a cost of living increase up to 2.5% for retirees 62 and older. (RS 11:1937). Lastly, Act 270 of 2009 provided for further reduced actuarial payments to provide an annual 2.5% cost of living adjustment commencing at age 55.

Contributions:

According to state statute, contributions for all employers are actuarially determined each year. The District's required contribution rate for the period January 1, 2021 to December 31, 2021 was 12.25%. Employees were required to contribute 9.50% of their annual salary for the applicable period. Contributions to PERS from the District were \$144,550 for the year ended December 31, 2021.

According to state statute, PERS also receives ¼ of 1% of ad valorem taxes collected within the respective parishes, except for Orleans and East Baton Rouge parishes. PERS also receives revenue sharing funds each year as appropriated by the Legislature. Tax monies and revenue sharing monies are apportioned between Plan A and Plan B in proportion to the member's compensation. These additional sources of income are used as additional employer contributions and are considered support from non-employer contributing entities. The amount of non-employer contributions recognized as revenue in the government-wide governmental activities statement of activities was \$15,977 for the year ended December 31, 2021.

Pension Assets, Pension Expense, and Deferred Outflows and Deferred Inflows of Resources Related to Pensions

At December 31, 2021, the District reported an asset of \$333,224 for its proportionate share of the net pension asset of PERS. For PERS, the net pension asset was measured as of December 31, 2020 and the total pension asset used to calculate the net pension asset was determined by an actuarial valuation as of that date. The District's proportion of the net pension asset was based on a projection of the District's long-term share of contributions to the pension plans relative to the projected contributions of all participating employers, actuarially determined. At December 31, 2020, the District's proportion was 0.190043% for PERS which was an increase of .011254% from its proportion measured as of December 31, 2019.

For the year ended December 31, 2021, the District recognized pension expense of \$51,860 for PERS.

NOTES TO THE FINANCIAL STATEMENTS (CONTINUED)

DECEMBER 31, 2021

At December 31, 2021, the District reported deferred outflows of resources and deferred inflows of resources related to pensions from the following sources:

	Defer	Deferred Outflows		Deferred Inflows	
	of	Resources	of Resources		
Differences between expected and actual					
experience	\$	81,129	\$	39,772	
Changes in assumptions		109,021		-	
Net difference between projected and actual					
earnings on pension plan investments		-		650,355	
Changes in proportion and differences between	1				
Employer contributions and proportionate					
share of contributions		28,345		97	
Employer contributions subsequent to					
the measurement date		144,550		-	
Total	\$	363,045	\$	690,224	

\$144,550 reported as deferred outflows of resources related to pensions resulting from the District's contributions subsequent to the measurement date will be recognized as a reduction of the net pension liability in the year ended December 31, 2022. Other amounts reported as deferred outflows of resources and deferred inflows of resources related to pensions will be recognized in pension expense as follows:

\$ (126,820)
(36,238)
(202,425)
 (106,246)
\$ (471,729)
\$ \$

Actuarial Assumptions:

A summary of the actuarial methods and assumptions used in determining the total pension liability as of December 31, 2020 for PERS are as follows:

NOTES TO THE FINANCIAL STATEMENTS (CONTINUED)

DECEMBER 31, 2021

	PERS
Inflation	2.40%
Salary increases	4.75% including inflation
Investment rate of return	6.40% (net of investment
	expense, including
	inflation)

For PERS, mortality rates were based on RP-2000 Employee Mortality Table for active members; RP-2000 Healthy Annuitant Mortality Table was selected for healthy annuitants and beneficiaries; and RP-2000 Disabled Lives Mortality Table was selected for disabled annuitants.

For PERS' cost of living adjustments, the present value of future retirement benefits is based on benefits currently being paid by the Systems and includes previously granted cost of living increases. The present values do not include provisions for potential future increase not yet authorized by the Board of Trustees.

For PERS, the long-term expected rate of return on pension plan investments was determined using a triangulation method which integrated the CAPM pricing model (top-down), a treasury yield curve approach (bottom-up) and an equity building-block model (bottom-up). Risk return and correlations are projected on a forward looking basis in equilibrium, in which best-estimates of expected future real rates of return (expected returns, net of pension plan investment expense and inflation) are developed for each major asset class. These rates are combined to produce the long-term expected rate of return by weighting the expected future real rates of return by the target asset allocation percentage and by adding expected inflation of 2.00% and an adjustment for the effect of rebalancing/diversification. The resulting expected long-term rate of return is 7.00% for the year ended December 31, 2020. Best estimates of arithmetic real rates of return for each major asset class included in the System's target asset allocation as of December 31, 2020 are summarized in the following table:

Asset Class	Target Asset Allocation	Long-Term Expected Real Rate of Return
Fixed Income	33.0%	0.86%
Equity	51.0%	3.36%
Alternatives	14.0%	0.67%
Real Assets	2.0%	0.11%
Total	100.0%	5.00%
Inflation		2.00%
Expected Arithmetic Nominal Return		7.00%

NOTES TO THE FINANCIAL STATEMENTS (CONTINUED)

DECEMBER 31, 2021

Discount Rate:

The discount rate used to measure the total pension liability was 6.40% for PERS which is the same from the prior measurement date of December 31, 2019. The projection of cash flows used to determine the discount rate assumed that employee contributions will be made at the current contribution rate and that employer contributions from participating employers and non-employer contributing entities will be made at actuarially determined rates, which are calculated in accordance with relevant statutes and approved by the Board of Trustees and the Public Retirement Systems' Actuarial Committee. Based on those assumptions, the pension plans' fiduciary net position was projected to be available to make all projected future benefit payments of current active and inactive plan members. Therefore, the long-term expected rate of return on pension plan investments was applied to all periods of projected benefit payments to determine the total pension liability.

Sensitivity of the Employer's Proportionate Share of the Net Pension Liability to Changes in the Discount Rate

The following presents the District's proportionate share of the net pension liability calculated using the current discount rate, as well as what the District's proportionate share of the net pension liability would be if it were calculated using a discount rate that is one percentage-point lower or one percentage-point higher than the current rate as of December 31, 2020 for PERS:

	Char	Changes in Discount Rate		
		Current		
	1% Decrease	1% Increase		
	5.40% 6.40%		7.40%	
Net pension liability (asset)	\$ 698,673	\$ (333,224)	\$(1,197,416)	

Pension Plan Fiduciary Net Position

PERS issued a stand-alone audit report on its financial statements for the year ended December 31, 2020. Access to the audit report can be found on the System's website: www.persla.org or on the Office of Louisiana Legislative Auditor's official website: www.lla.state.la.us.

Payables to Pension Plan

There was a no payable to PERS at December 31, 2021.

NOTES TO THE FINANCIAL STATEMENTS (CONTINUED)

DECEMBER 31, 2021

Note 8 - Per Diem Paid Board Members -

Each member of the Board of Commissioners is eligible to receive a per diem allowance of \$100 for attending each regular or special meeting of the board, not to exceed 24 meetings in one calendar year. Per diems paid to the board members for this year were as follows:

	Number of	Amount
Commissioner	<u>Meetings</u>	Received
Julie Dyason-Norris	9	\$ 900
Sharon Elliott	11	1100
Karen Anderson	9	900
Jay Mallet	8	800
Jeffery Wale	8	800
Ryan Harris	11	1100
DJ Ramirez	6	600
Ray Riley, Jr	4	400
Total		\$ 6,600

Note 9 - Income Taxes -

The District is exempt from all Federal and Louisiana income taxes.

Note 10 - Risk Management -

The District is exposed to various risks of loss related to torts; thefts of, damage to, and destruction of assets; errors and omission; injuries to employees; and natural disasters. The District has purchased commercial insurance to cover or reduce the risk of loss that might arise should one of these incidents occur. There have been no significant reductions in coverage from the prior year. No settlements were made during the current fiscal year that exceeded the District's insurance coverage.

The District's management has not purchased commercial insurance or made provision to cover or reduce the risk of loss, as a result of business interruption and certain acts of nature, like flood or earthquakes.

The District also does not carry general liability insurance on the parks and playgrounds because it has been unable to obtain coverage at a cost it considers to be economically justifiable. Accordingly, management has opted to self-insure for this type of risk. The District has not had to settle or pay any claims for incidents where it was uninsured. The District does carry a general liability policy for the Fitness and Aquatics Center, Public buildings, and for any District Sponsored sports events.

NOTES TO THE FINANCIAL STATEMENTS (CONTINUED)

DECEMBER 31, 2021

Note 11 - Committment -

On July 30, 2008, the Board of Commissioners of the District 3 voted to adopt a Resolution requesting for the Parish of Livingston to proceed with a bond issue not to exceed \$9,000,000 through the Louisiana Local Government Environmental Facilities and Community Development Authority in order to provide funds for the District to acquire, design, construct, and develop public parks, playgrounds, and recreational properties and facilities within the District. The Board of Commissioners also voted to authorize entering into a Local Service Agreement between the Parish of Livingston and the District, in accordance with the provisions of Louisiana Revised Statutes 33:1321 - 1337, which provides for financing agreements between On September 23, 2008 the Board voted to authorize the sale of political subdivisions. \$8,635,000 in bonds for the facility expansion and other costs related to the issuance of the debt. These bonds were issued on October 1, 2008 with scheduled maturities through 2038. The bonds were issued in the name of the Livingston Parish Council and are recorded on the books of the Livingston Parish Council. The Livingston Parish Council administered the construction funds as they were spent on the construction of the new recreational facilities. According to the provisions of the Local Service Agreement, the Parish agreed to deposit the proceeds of the bonds into a construction account to enable the District to finance the Projects, fund the reserve fund for the bonds and pay the cost of issuance of the bonds while the District agreed to pay the payment obligations to the Trustee, on behalf of the Parish, in accordance with the debt covenant requirements of the loan from current ad valorem tax revenues. The various projects related to this bond issue were completed during 2011.

On April 14, 2014, the Board of Commissioners of the District 3 voted to adopt a Resolution requesting for the Parish of Livingston to proceed with a bond issue not to exceed \$9,750,000 through the Louisiana Local Government Environmental Facilities and Community Development Authority in order to provide funds to refund all or a portion of the outstanding Revenue Bonds, Series 2008, and to authorize entering into a Local Service Agreement between the Parish of Livingston and the District, in accordance with the provisions of Louisiana Revised Statutes 33:1321 - 1337, which provides for financing agreements between political subdivisions. On June 19, 2014, the Livingston Parish Council issued \$9,195,000 Local Government Environmental Facilities and Community Development Authority Revenue Refunding Bonds (Livingston Parish, Louisiana – North Park Project), Series 2014 for the purpose of refunding a portion of the 2008 Series Bonds maturing in the years 2025-2038 (including all sinking fund payments associated therewith), funding the Reserve Fund for the Bonds, and paying the costs of issuance of the Bonds. The net proceeds of \$8,918,119 were used to purchase U.S. government securities. Those securities were deposited in an irrevocable trust with an escrow agent to provide for all future debt service payments on the 2008 Series bonds. As a result, \$7,140,000 of the 2008 Series Bonds were considered in-substance defeased and the District no longer has a commitment for the defeased portion of 2008 Series Bonds. December 31, 2021, there are no defeased bonds outstanding.

NOTES TO THE FINANCIAL STATEMENTS (CONTINUED)

DECEMBER 31, 2021

For the year ended December 31, 2021, a total of \$647,415 was paid by the District to the Livingston Parish Council for sinking fund payments. As of December 31, 2021, a total of \$10,159,719 is outstanding and due to the Livingston Parish Council and is anticipated to be paid to the trustee on behalf of the Livingston Parish Council by the District by the end of 2038 as provided by the Local Service Agreements.

For the Series 2014 Bonds, the annual requirements of principal and interest and for sinking fund payments from operations per the Local Service Agreements are as follows:

				Annual
				Sinking Fud
Ending_	Principal	Interest	Total	Requirements
2022	\$ 350,000	\$ 297,265	\$ 647,265	\$ 647,140
2023	360,000	286,765	646,765	646,565
2024	370,000	275,965	645,965	645,690
2025	380,000	264,865	644,865	644,515
2026	390,000	253,465	643,465	643,705
2027-2031	2,180,000	1,044,125	3,224,125	3,224,835
2032-2036	2,645,000	581,315	3,226,315	3,225,703
2037-2038	1,215,000	75,235	1,290,235	1,129,031
	\$ 7,890,000	\$ 3,079,000	\$ 10,969,000	10,807,184
Less:				
Contribution	to Debt			
Service Res	serve Fund			(647,465)
Total Remain	ning Commitment			\$ 10,159,719

Note 12 - Schedule of Compensation, Benefits and Other Payments to Agency Head -

In accordance with Louisiana Revised Statute 24:513A, the following is a Schedule of Compensation and Benefits received by Gary Templeton, Recreation District No. 3 Superintendent, who was the acting agency head for the year ended December 31, 2021:

	Gary Templeton
Salary	\$ 79,147
Benefits - Insurance	-
Benefits - Retirement	9,696
Total Compensation	\$ 88,843

NOTES TO THE FINANCIAL STATEMENTS (CONTINUED)

DECEMBER 31, 2021

Note 13 - Current Accounting Pronouncements -

In May 2017, the Governmental Accounting Standards Board issued GASB Statement No 87, Leases. The objective of this Statement is to better meet the information needs of financial statement users by improving accounting and financial reporting for leases by governments. This Statement increases the usefulness of governments' financial statements by requiring recognition of certain lease assets and liabilities for leases that previously were classified as operating leases and recognized as inflows of resources or outflows of resources based on the payment provisions of the contract. It establishes a single model for lease accounting based on the foundational principle that leases are financings of the right to use an underlying asset.

Under this Statement, a lessee is required to recognize a lease liability and an intangible right-to-use lease asset, and a lessor is required to recognize a lease receivable and a deferred inflow of resources, thereby enhancing the relevance and consistency of information about governments' leasing activities.

The requirements of this Statement are effective for reporting periods beginning after June 15, 2021. Earlier application is encouraged. Leases should be recognized and measured using the facts and circumstances that exist at the beginning of the period of implementation (or, if applied to earlier periods, the beginning of the earliest period restated). However, lessors should not restate the assets underlying their existing sales-type or direct financing leases. Any residual assets for those leases become the carrying values of the underlying assets.

Management is currently evaluating the effects of the new GASB pronouncements.

Note 14 - Subsequent Events -

Management has evaluated subsequent events and transactions for potential recognition or disclosures in the financial statements through June 13, 2022, the date which the financial statements were available to be issued.



SCHEDULE OF PROPORTIONATE SHARE OF NET PENSION LIABILITY

FOR THE YEAR ENDED JUNE 30, 2021*

Fiscal Year	Employer's Proportion of the Net Pension (Asset) Liability	Employer's Proportionate Share of the Net Pension (Asset) Liability	Employer's Covered- Employee Payroll	Employer's Proportionate Share of the Net Pension Liability (Asset) as a Percentage of its Covered-Employee Payroll	Plan Fiduciary Net Position as a Percentage of the Total Pension Liability			
Parochial Employees' Retirement System of Louisiana:								
2015	0.13839%	\$ 37,773	\$ 764,665	4.94%	99.15%			
2016	0.14836%	390,534	850,654	45.91%	92.23%			
2017	0.14974%	308,384	888,019	34.73%	94.15%			
2018	0.15184%	(112,702)	934,592	(12.06)%	101.98%			
2019	0.16088%	714,056	989,052	72.20%	88.86%			
2020	0.17879%	8,416	1,133,659	0.74%	99.89%			
2021	0.19004%	(333,224)	1,269,310	(26.25)%	104.00%			

Schedule is intended to show information for 10 years. Additional years will be displayed as they become available.

^{*}The amounts presented were determined as of the calendar year-end that occurred within the fiscal year.

SCHEDULE OF CONTRIBUTIONS

FOR THE YEAR ENDED JUNE 30, 2021*

Contributions in									
			Re	elation to			Er	nployer's	Contributions as
	Coı	ntractually	Cor	ntractually	Cor	ntribution	(Covered	a % of Covered
	R	Required	R	Required		Deficiency		mployee	Employee
Fiscal Year	Cor	ntributions	Cor	ntributions	(I	Excess)]	Payroll	Payroll
Parochial Em	ploye	es' Retirem	ent Sys	tem of Louisi	ana:				
2015	\$	123,345	\$	123,345	\$	-	\$	850,654	14.50%
2016		115,622		115,622		-		888,019	13.02%
2017		116,824		116,824		-		934,592	12.50%
2018		113,741		113,741		-		989,052	11.50%
2019		130,371		130,371		-		1,133,659	11.50%
2020		155,491		155,491		-		1,269,310	12.25%
2021		144,550		144,550		-		1,179,680	12.25%

Schedule is intended to show information for 10 years. Additional years will be displayed as they become available.

^{*}The amounts presented were determined as of the fiscal year.

NOTES TO REQUIRED SUPPLEMENTARY INFORMATION

DECEMBER 31, 2021

Parochial Employees' Retirement System of Louisiana:

Changes in Actuarial Assumptions

There were no changes of benefit assumptions for the year ended December 31, 2020, 2019, 2018, 2017, 2016, and 2015.

Other changes are as follows:

Valuation Date	June 30, 2020	June 30, 2019	June 30, 2018	June 30, 2017	June 30, 2016
Investment Rate of Return	6.40%	6.50%	6.50%	6.75%	7.00%
Inflation Rate	2.30%	2.40%	2.40%	2.50%	2.50%
Projected Salary Increase	4.75%	4.75%	4.75%	5.25%	5.25%
	(2.30%	(2.40%	(2.40%	(2.50%	(2.50%
	Inflation,	Inflation,	Inflation,	Inflation,	Inflation,
	2.45% Merit)	2.35% Merit)	2.35% Merit)	2.75% Merit)	2.75% Merit)

INDEPENDENT AUDITOR'S REPORT ON INTERNAL CONTROL OVER FINANCIAL REPORTING AND ON COMPLIANCE AND OTHER MATTERS BASED ON AN AUDIT OF THE FINANCIAL STATEMENTS PERFORMED IN ACCORDANCE WITH GOVERNMENT AUDITING STANDARDS



2322 Tremont Drive ● Baton Rouge, LA 70809
1254 Del Este Avenue, Suite 1101 ● Denham Springs, LA 70726
650 Poydras Street, Suite 1200 ● New Orleans, LA 70130
Phone: 225.928.4770 ● Fax: 225.926.0945
www.htbcpa.com

INDEPENDENT AUDITOR'S REPORT ON INTERNAL CONTROL OVER FINANCIAL REPORTING AND ON COMPLIANCE AND OTHER MATTERS BASED ON AN AUDIT OF FINANCIAL STATEMENTS PERFORMED IN ACCORDANCE WITH GOVERNMENT AUDITING STANDARDS

To the Board of Commissioners Recreation District No. 3 of Livingston Parish Denham Springs, Louisiana

We have audited, in accordance with the auditing standards generally accepted in the United States of America and the standards applicable to financial audits contained in *Government Auditing Standards* issued by the Comptroller General of the United States, the financial statements of the governmental activities, each major fund, and the budgetary comparison statement of the General Fund of the Recreation District No. 3 of Livingston Parish, (the District) a component unit of the Livingston Parish Council, as of and for the year ended December 31, 2021, and the related notes to the financial statements, which collectively comprise the District's basic financial statements, and have issued our report thereon dated June 13, 2022.

Internal Control Over Financial Reporting

In planning and performing our audit of the financial statements, we considered the District's internal control over financial reporting (internal control) to determine the audit procedures that are appropriate in the circumstances for the purpose of expressing our opinions on the financial statements, but not for the purpose of expressing an opinion on the effectiveness of the District's internal control. Accordingly, we do not express an opinion on the effectiveness of the District's internal control.

A deficiency in internal control exists when the design or operation of a control does not allow management or employees, in the normal course of performing their assigned functions, to prevent, or detect and correct, misstatements on a timely basis. A material weakness is a deficiency, or a combination of deficiencies, in internal control, such that there is a reasonable possibility that a material misstatement of the District's financial statements will not be prevented, or detected and corrected on a timely basis. A significant deficiency is a deficiency, or a combination of deficiencies, in internal control that is less severe than a material weakness, yet important enough to merit attention by those charged with governance.

Our consideration of internal control was for the limited purpose described in the first paragraph of this section and was not designed to identify all deficiencies in internal control that might be material weaknesses or significant deficiencies. Given these limitations, during our audit we did not identify any deficiencies in internal control that we consider to be material weaknesses. However, material weaknesses may exist that have not been identified.

Compliance and Other Matters

As part of obtaining reasonable assurance about whether the District's financial statements are free from material misstatement, we performed tests of its compliance with certain provisions of laws, regulations, contracts, and grant agreements, noncompliance with which could have a direct and material effect on the determination of financial statement amounts. However, providing an opinion on compliance with those provisions was not an objective of our audit and, accordingly, we do not express such an opinion. The results of our tests disclosed no instances of noncompliance or other matters that are required to be reported under *Government Auditing Standards*.

Purpose of this Report

The purpose of this report is solely to describe the scope of our testing of internal control and compliance and the results of that testing, and not to provide an opinion on the effectiveness of the District's internal control or on compliance. This report is an integral part of an audit performed in accordance with *Government Auditing Standards* in considering the District's internal control and compliance. Accordingly, this communication is not suitable for any other purpose; however, under Louisiana Revised Statue 24:513, this report is distributed by the Legislative Auditor as a public document.

Respectfully submitted, Harmis T. Bourgeois, LLP

Denham Springs, Louisiana June 13, 2022

SCHEDULE OF FINDINGS AND RESPONSES

FOR THE YEAR ENDED DECEMBER 31, 2021

Α.	Summary of Auditor's Results			
	Financial Statements			
	Type of auditor's report issued: Unmodified			
	Internal control over financial reporting: • Material weaknesses identified? • Significant deficiencies identified?	Yes Yes	X 	No
	Noncompliance material to financial statements noted?	Yes	X	_ _No
В.	Internal Control Over Financial Reporting			
	None			
C.	Compliance and Other Matters			

None

SUMMARY SCHEDULE OF PRIOR YEAR AUDIT FINDINGS

FOR THE YEAR ENDED DECEMBER 31, 2021

Α.	Internal	Control	Over	Financial	Reporting
	Internal	COHUT	O V CI	1 mantan	TICHALLETIE

None

B. Compliance and Other Matters

None

INDEPENDENT ACCOUNTANT'S REPORT ON APPLYING AGREED-UPON PROCEDURES

DECEMBER 31, 2021



2322 Tremont Drive ● Baton Rouge, LA 70809
1254 Del Este Avenue, Suite 1101 ● Denham Springs, LA 70726
650 Poydras Street, Suite 1200 ● New Orleans, LA 70130
Phone: 225.928.4770 ● Fax: 225.926.0945
www.htbcpa.com

Independent Accountant's Report on Applying Agreed-Upon Procedures

To the Board of Commissioners Recreation District No.3 of Livingston Parish Denham Springs, Louisiana

We have performed the procedures enumerated below, which were agreed to by Recreation District No. 3 of Livingston Parish and the Louisiana Legislative Auditor (LLA) on the control and compliance (C/C) areas identified in the LLA's Statewide Agreed-Upon Procedures (SAUPs) for the fiscal period January 1, 2021 through December 31, 2021. The Authority's management is responsible for those C/C areas identified in the SAUPs.

The District has agreed to and acknowledged that the procedures performed are appropriate to meet the intended purpose of the engagement, which is to perform specified procedures on the C/C areas identified in LLA's SAUPs for the fiscal period January 1, 2021 through December 31, 2021. Additionally, LLA has agreed to and acknowledged that the procedures performed are appropriate for its purposes. This report may not be suitable for any other purpose. The procedures performed may not address all the items of interest to a user of this report and may not meet the needs of all users of this report and, as such, users are responsible for determining whether the procedures performed are appropriate for their purposes.

The procedures and associated exceptions are as follows:

Written Policies and Procedures

- 1. Obtain and inspect the entity's written policies and procedures and observe whether they address each of the following categories and subcategories if applicable to public funds and the entity's operations:
 - a) Budgeting, including preparing, adopting, monitoring, and amending the budget. No exceptions.
 - b) *Purchasing*, including (1) how purchases are initiated; (2) how vendors are added to the vendor list; (3) the preparation and approval process of purchase requisitions and purchase orders; (4) controls to ensure compliance with the Public Bid Law; and (5) documentation required to be maintained for all bids and price quotes. **No exceptions.**
 - c) Disbursements, including processing, reviewing, and approving. No exceptions.

- d) Receipts/Collections, including receiving, recording, and preparing deposits. Also, policies and procedures should include management's actions to determine the completeness of all collections for each type of revenue or agency fund additions (e.g., periodic confirmation with outside parties, reconciliation to utility billing after cutoff procedures, reconciliation of traffic ticket number sequences, agency fund forfeiture monies confirmation). No exceptions.
- e) *Payroll/Personnel*, including (1) payroll processing, (2) reviewing and approving time and attendance records, including leave and overtime worked, and (3) approval process for employee(s) rate of pay or approval and maintenance of pay rate schedules. **No exceptions.**
- f) Contracting, including (1) types of services requiring written contracts, (2) standard terms and conditions, (3) legal review, (4) approval process, and (5) monitoring process. No exceptions.
- g) Credit Cards (and debit cards, fuel cards, P-Cards, if applicable), including (1) how cards are to be controlled, (2) allowable business uses, (3) documentation requirements, (4) required approvers of statements, and (5) monitoring card usage (e.g., determining the reasonableness of fuel card purchases). No exceptions.
- h) *Travel and Expense Reimbursement*, including (1) allowable expenses, (2) dollar thresholds by category of expense, (3) documentation requirements, and (4) required approvers. **No exceptions.**
- i) *Ethics*, including (1) the prohibitions as defined in Louisiana Revised Statute (R.S.) 42:1111-1121, (2) actions to be taken if an ethics violation takes place, (3) system to monitor possible ethics violations, and (4) a requirement that documentation is maintained to demonstrate that all employees and officials were notified of any changes to the entity's ethics policy. No exceptions.
- j) **Debt Service**, including (1) debt issuance approval, (2) continuing disclosure/EMMA reporting requirements, (3) debt reserve requirements, and (4) debt service requirements. **No exceptions.**
- k) Information Technology Disaster Recovery/Business Continuity, including (1) identification of critical data and frequency of data backups, (2) storage of backups in a separate physical location isolated from the network, (3) periodic testing/verification that backups can be restored, (4) use of antivirus software on all systems, (5) timely application of all available system and software patches/updates, and (6) identification of personnel, processes, and tools needed to recover operations after a critical event. No exceptions.
- 1) **Sexual Harassment**, including R.S. 42:342-344 requirements for (1) agency responsibilities and prohibitions, (2) annual employee training, and (3) annual reporting. **No exceptions.**

Board or Finance Committee

- 2. Obtain and inspect the board/finance committee minutes for the fiscal period, as well as the board's enabling legislation, charter, bylaws, or equivalent document in effect during the fiscal period, and:
 - a) Observe that the board/finance committee met with a quorum at least monthly, or on a frequency in accordance with the board's enabling legislation, charter, bylaws, or other equivalent document. **No exceptions.**
 - b) For those entities reporting on the governmental accounting model, observe whether the minutes referenced or included monthly budget-to-actual comparisons on the general fund, quarterly budget-to-actual, at a minimum, on proprietary funds, and semi-annual budget-to-actual, at a minimum, on all special revenue funds. **No exceptions.**

c) For governmental entities, obtain the prior year audit report and observe the unassigned fund balance in the general fund. If the general fund had a negative ending unassigned fund balance in the prior year audit report, observe that the minutes for at least one meeting during the fiscal period referenced or included a formal plan to eliminate the negative unassigned fund balance in the general fund. – No exceptions.

Bank Reconciliations

- 3. Obtain a listing of entity bank accounts for the fiscal period from management and management's representation that the listing is complete. Ask management to identify the entity's main operating account. Select the entity's main operating account and randomly select 4 additional accounts (or all accounts if less than 5). Randomly select one month from the fiscal period, obtain and inspect the corresponding bank statement and reconciliation for each selected account, and observe that:
 - a) Bank reconciliations include evidence that they were prepared within 2 months of the related statement closing date (e.g., initialed and dated or electronically logged); No exceptions.
 - b) Bank reconciliations include evidence that a member of management/board member who does not handle cash, post ledgers, or issue checks has reviewed each bank reconciliation (e.g., initialed and dated, electronically logged); and **No exceptions.**
 - c) Management has documentation reflecting it has researched reconciling items that have been outstanding for more than 12 months from the statement closing date, if applicable. No exceptions.

Collections (excluding electronic funds transfers)

- 4. Obtain a listing of deposit sites for the fiscal period where deposits for cash/checks/money orders (cash) are prepared and management's representation that the listing is complete. Randomly select 5 deposit sites (or all deposit sites if less than 5).
- 5. For each deposit site selected, obtain a listing of collection locations and management's representation that the listing is complete. Randomly select one collection location for each deposit site (i.e., 5 collection locations for 5 deposit sites), obtain and inspect written policies and procedures relating to employee job duties (if no written policies or procedures, inquire of employees about their job duties) at each collection location, and observe that job duties are properly segregated at each collection location such that:
 - a) Employees responsible for cash collections do not share cash drawers/registers. No exceptions.
 - b) Each employee responsible for collecting cash is not responsible for preparing/making bank deposits, unless another employee/official is responsible for reconciling collection documentation (e.g., pre-numbered receipts) to the deposit. **No exceptions.**
 - c) Each employee responsible for collecting cash is not responsible for posting collection entries to the general ledger or subsidiary ledgers, unless another employee/official is responsible for reconciling ledger postings to each other and to the deposit. **No exceptions.**
 - d) The employee(s) responsible for reconciling cash collections to the general ledger and/or subsidiary ledgers, by revenue source and/or agency fund additions, are not responsible for collecting cash, unless another employee/official verifies the reconciliation. **No exceptions.**

- 6. Obtain from management a copy of the bond or insurance policy for theft covering all employees who have access to cash. Observe the bond or insurance policy for theft was enforced during the fiscal period. No exceptions.
- 7. Randomly select two deposit dates for each of the 5 bank accounts selected for procedure #3 under "Bank Reconciliations" above (select the next deposit date chronologically if no deposits were made on the dates randomly selected and randomly select a deposit if multiple deposits are made on the same day). Alternately, the practitioner may use a source document other than bank statements when selecting the deposit dates for testing, such as a cash collection log, daily revenue report, receipt book, etc. Obtain supporting documentation for each of the 10 deposits and:
 - a) Observe that receipts are sequentially pre-numbered. No exceptions.
 - b) Trace sequentially pre-numbered receipts, system reports, and other related collection documentation to the deposit slip. **No exceptions.**
 - c) Trace the deposit slip total to the actual deposit per the bank statement. No exceptions.
 - d) Observe the deposit was made within one business day of receipt at the collection location (within one week if the depository is more than 10 miles from the collection location or the deposit is less than \$100 and the cash is stored securely in a locked safe or drawer). No exceptions.
 - e) Trace the actual deposit per the bank statement to the general ledger. No exceptions.

Non-Payroll Disbursements (excluding card purchases/payments, travel reimbursements, and petty cash purchases)

- 8. Obtain a listing of locations that process payments for the fiscal period and management's representation that the listing is complete. Randomly select 5 locations (or all locations if less than 5). No exceptions.
- 9. For each location selected under #8 above, obtain a listing of those employees involved with non-payroll purchasing and payment functions. Obtain written policies and procedures relating to employee job duties (if the agency has no written policies and procedures, inquire of employees about their job duties), and observe that job duties are properly segregated such that:
 - a) At least two employees are involved in initiating a purchase request, approving a purchase, and placing an order/making the purchase. **No exceptions.**
 - b) At least two employees are involved in processing and approving payments to vendors. **No** exceptions.
 - c) The employee responsible for processing payments is prohibited from adding/modifying vendor files, unless another employee is responsible for periodically reviewing changes to vendor files. No exceptions.
 - d) Either the employee/official responsible for signing checks mails the payment or gives the signed checks to an employee to mail who is not responsible for processing payments. **No exceptions**.
- 10. For each location selected under #8 above, obtain the entity's non-payroll disbursement transaction population (excluding cards and travel reimbursements) and obtain management's representation that the population is complete. Randomly select 5 disbursements for each location, obtain supporting documentation for each transaction, and: No exceptions.

- a) Observe whether the disbursement matched the related original itemized invoice and supporting documentation indicates deliverables included on the invoice were received by the entity. – No exceptions.
- b) Observe whether the disbursement documentation included evidence (e.g., initial/date, electronic logging) of segregation of duties tested under #9, as applicable. **No exceptions.**

Credit Cards/Debit Cards/Fuel Cards/P-Cards

- 11. Obtain from management a listing of all active credit cards, bank debit cards, fuel cards, and P-cards (cards) for the fiscal period, including the card numbers and the names of the persons who maintained possession of the cards. Obtain management's representation that the listing is complete. No exceptions.
- 12. Using the listing prepared by management, randomly select 5 cards (or all cards if less than 5) that were used during the fiscal period. Randomly select one monthly statement or combined statement for each card (for a debit card, randomly select one monthly bank statement), obtain supporting documentation, and:
 - a) Observe whether there is evidence that the monthly statement or combined statement and supporting documentation (e.g., original receipts for credit/debit card purchases, exception reports for excessive fuel card usage) were reviewed and approved, in writing (or electronically approved), by someone other than the authorized card holder. [Note: Requiring such approval may constrain the legal authority of certain public officials (e.g., mayor of a Lawrason Act municipality); these instances should not be reported.] No exceptions.
 - b) Observe that finance charges and late fees were not assessed on the selected statements. **No** exceptions.
- 13. Using the monthly statements or combined statements selected under #12 above, excluding fuel cards, randomly select 10 transactions (or all transactions if less than 10) from each statement, and obtain supporting documentation for the transactions (i.e., each card should have 10 transactions subject to testing). For each transaction, observe it is supported by (1) an original itemized receipt that identifies precisely what was purchased, (2) written documentation of the business/public purpose, and (3) documentation of the individuals participating in meals (for meal charges only). For missing receipts, the practitioner should describe the nature of the transaction and note whether management had a compensating control to address missing receipts, such as a "missing receipt statement" that is subject to increased scrutiny. No exceptions.

Travel and Travel-Related Expense Reimbursements (excluding card transactions)

14. Obtain from management a listing of all travel and travel-related expense reimbursements during the fiscal period and management's representation that the listing or general ledger is complete. Randomly select 5 reimbursements, obtain the related expense reimbursement forms/prepaid expense documentation of each selected reimbursement, as well as the supporting documentation. For each of the 5 reimbursements selected:

Note: There were no travel and travel related expense reimbursements noted in fiscal year 2021.

a) If reimbursed using a per diem, observe the approved reimbursement rate is no more than those rates established either by the State of Louisiana or the U.S. General Services Administration (www.gsa.gov). - See note above.

- b) If reimbursed using actual costs, observe the reimbursement is supported by an original itemized receipt that identifies precisely what was purchased. See note above.
- c) Observe each reimbursement is supported by documentation of the business/public purpose (for meal charges, observe that the documentation includes the names of those individuals participating) and other documentation required by written policy (procedure #1h). See note above.
- d) Observe each reimbursement was reviewed and approved, in writing, by someone other than the person receiving reimbursement. See note above.

Contracts

- 15. Obtain from management a listing of all agreements/contracts for professional services, materials and supplies, leases, and construction activities that were initiated or renewed during the fiscal period. Alternately, the practitioner may use an equivalent selection source, such as an active vendor list. Obtain management's representation that the listing is complete. Randomly select 5 contracts (or all contracts if less than 5) from the listing, excluding the practitioner's contract, and:
 - a) Observe whether the contract was bid in accordance with the Louisiana Public Bid Law (e.g., solicited quotes or bids, advertised), if required by law. No exceptions.
 - b) Observe whether the contract was approved by the governing body/board, if required by policy or law (e.g., Lawrason Act, Home Rule Charter). **No exceptions.**
 - c) If the contract was amended (e.g., change order), observe the original contract terms provided for such an amendment and that amendments were made in compliance with the contract terms (e.g., if approval is required for any amendment, was approval documented). **No exceptions.**
 - d) Randomly select one payment from the fiscal period for each of the 5 contracts, obtain the supporting invoice, agree the invoice to the contract terms, and observe the invoice and related payment agreed to the terms and conditions of the contract. **No exceptions.**

Payroll and Personnel

- 16. Obtain a listing of employees and officials employed during the fiscal period and management's representation that the listing is complete. Randomly select 5 employees or officials, obtain related paid salaries and personnel files, and agree paid salaries to authorized salaries/pay rates in the personnel files. **No exceptions.**
- 17. Randomly select one pay period during the fiscal period. For the 5 employees or officials selected under #16 above, obtain attendance records and leave documentation for the pay period, and:
 - a) Observe all selected employees or officials documented their daily attendance and leave (e.g., vacation, sick, compensatory). (Note: Generally, officials are not eligible to earn leave and do not document their attendance and leave. However, if the official is earning leave according to a policy and/or contract, the official should document his/her daily attendance and leave.) No exceptions.
 - b) Observe whether supervisors approved the attendance and leave of the selected employees or officials. No exceptions.
 - c) Observe any leave accrued or taken during the pay period is reflected in the entity's cumulative leave records. No exceptions.
 - d) Observe the rate paid to the employees or officials agree to the authorized salary/pay rate found within the personnel file. **No exceptions.**

- 18. Obtain a listing of those employees or officials that received termination payments during the fiscal period and management's representation that the list is complete. Randomly select two employees or officials, obtain related documentation of the hours and pay rates used in management's termination payment calculations and the entity's policy on termination payments. Agree the hours to the employee or officials' cumulative leave records, agree the pay rates to the employee or officials' authorized pay rates in the employee or officials' personnel files, and agree the termination payment to entity policy. **No termination payments noted.**
- 19. Obtain management's representation that employer and employee portions of third-party payroll related amounts (e.g., payroll taxes, retirement contributions, health insurance premiums, garnishments, workers' compensation premiums, etc.) have been paid, and any associated forms have been filed, by required deadlines. **No exceptions.**

Ethics

- 20. Using the 5 randomly selected employees/officials from procedure #16 under "Payroll and Personnel" above obtain ethics documentation from management, and:
 - a. Observe whether the documentation demonstrates each employee/official completed one hour of ethics training during the fiscal period. No exceptions.
 - b. Observe whether the entity maintains documentation which demonstrates each employee and official were notified of any changes to the entity's ethics policy during the fiscal period, as applicable. No exceptions.

Debt Service

- 21. Obtain a listing of bonds/notes and other debt instruments issued during the fiscal period and management's representation that the listing is complete. Select all debt instruments on the listing, obtain supporting documentation, and observe State Bond Commission approval was obtained for each debt instrument issued. No debt was issued during the fiscal period.
- 22. Obtain a listing of bonds/notes outstanding at the end of the fiscal period and management's representation that the listing is complete. Randomly select one bond/note, inspect debt covenants, obtain supporting documentation for the reserve balance and payments, and agree actual reserve balances and payments to those required by debt covenants (including contingency funds, short-lived asset funds, or other funds required by the debt covenants). **No exceptions.**

Fraud Notice

- 23. Obtain a listing of misappropriations of public funds and assets during the fiscal period and management's representation that the listing is complete. Select all misappropriations on the listing, obtain supporting documentation, and observe that the entity reported the misappropriation(s) to the legislative auditor and the district attorney of the parish in which the entity is domiciled. There were no misappropriations of public funds nor assets noted during the fiscal period.
- 24. Observe the entity has posted, on its premises and website, the notice required by R.S. 24:523.1 concerning the reporting of misappropriation, fraud, waste, or abuse of public funds. No exceptions.

- 25. Perform the following procedures, verbally discuss the results with management, and report "We performed the procedure and discussed the results with management."
 - a) Obtain and inspect the entity's most recent documentation that it has backed up its critical data (if no written documentation, inquire of personnel responsible for backing up critical data) and observe that such backup occurred within the past week. If backups are stored on a physical medium (e.g., tapes, CDs), observe evidence that backups are encrypted before being transported. We performed the procedure and discussed the results with management.
 - b) Obtain and inspect the entity's most recent documentation that it has tested/verified that its backups can be restored (if no written documentation, inquire of personnel responsible for testing/verifying backup restoration) and observe evidence that the test/verification was successfully performed within the past 3 months. We performed the procedure and discussed the results with management.
 - c) Obtain a listing of the entity's computers currently in use and their related locations, and management's representation that the listing is complete. Randomly select 5 computers and observe while management demonstrates that the selected computers have current and active antivirus software and that the operating system and accounting system software in use are currently supported by the vendor. We performed the procedure and discussed the results with management.

Sexual Harassment

- 26. Using the 5 randomly selected employees/officials from procedure #16 under "Payroll and Personnel" above, obtain sexual harassment training documentation from management, and observe the documentation demonstrates each employee/official completed at least one hour of sexual harassment training during the calendar year. No exceptions.
- 27. Observe the entity has posted its sexual harassment policy and complaint procedure on its website (or in a conspicuous location on the entity's premises if the entity does not have a website). No exceptions.
- 28. Obtain the entity's annual sexual harassment report for the current fiscal period, observe that the report was dated on or before February 1, and observe it includes the applicable requirements of R.S. 42:344: No exceptions.
 - a) Number and percentage of public servants in the agency who have completed the training requirements;
 - b) Number of sexual harassment complaints received by the agency;
 - c) Number of complaints which resulted in a finding that sexual harassment occurred;
 - d) Number of complaints in which the finding of sexual harassment resulted in discipline or corrective action; and
 - e) Amount of time it took to resolve each complaint.

We were engaged by the District to perform this agreed-upon procedures engagement and conducted our engagement in accordance with attestation standards established by the American Institute of Certified Public Accountants and applicable standards of *Government Auditing Standards*. We were not engaged to and did not conduct an examination or review engagement, the objective of which would be the expression of an opinion or conclusion, respectively, on those C/C areas identified in the SAUPs. Accordingly, we do not express such an opinion or conclusion. Had we performed additional procedures, other matters might have come to our attention that would have been reported to you.

We are required to be independent of the District and to meet our other ethical responsibilities, in accordance with the relevant ethical requirements related to our agreed-upon procedures engagement.

The purpose of this report is solely to describe the scope of testing performed on those C/C areas identified in the SAUPs, and the result of that testing, and not to provide an opinion on control or compliance. Accordingly, this report is not suitable for any other purpose. Under Louisiana Revised Statute 24:513, this report is distributed by the LLA as a public document.

Respectfully submitted,

Hannis T. Bourgeois, LLP

Denham Springs, Louisiana June 13, 2022