June 29, 2022

Mr. Michael J. Waguespack, CPA Louisiana Legislative Auditor ereports@lla.la.gov

RE: Franklin Council on Aging's 2021 Audited Financial Statements

Mr. Waguespack:

I am resubmitting the Franklin Council on Aging's 2021 audited financial statements.

I have made the following changes:

- 1. Page 4 The Council as a Whole net position increased \$69,538 due to the increase of accounts receivable from Governor's Office of Elderly Affairs increasing available funding that was received in 2022
- 2. Page 5 Total revenues increased 69,538 due to the increase of accounts receivable from GOEA
- 3. Page 8 Stmt of Net Position; Accounts Receivable and Net Position both increased \$69,538
- 4. Page 9 Stmt of Activities; Changes in Net Position increased \$69,538
- 5. Page 10 Balance Sheet; General Fund Fund Balance increased \$69,538
- Page 11 Statement of Revenues, Expenditures & Changes in Fund Balances; Total transfers decreased \$69,538
- 7. Page 20 Table of Operating Transfers was updated for the increase of \$69,538 in Accounts Receivable from GOEA
- 8. Pages 21, 22 & 24 Each fund changed due to the increase in Accounts Receivable for Title IIIB and Title C2 increasing, respectively. General Fund changed because of the reduction of funds transferred as a result of the increase in Accounts Receivable
- 9. Page 27 Combining Schedule of Revenues, Expenditures and Changes in Fund Balances General Fund; Transfers Out decreased \$69,538 because of the increase in funding in IIIB and C2 funds
- 10. Page 31 Schedule of Federal Expenditures updated for the \$69,538 increase in funding for IIIB and C2 funds

Please let me know if you have any questions or require additional information.

Respecfully,

David M. Hartt, CPA (APAC)

David in Satel

FRANKLIN COUNCIL ON AGING, INC.

Financial Statements For the Year Ended June 30, 2021

FRANKLIN COUNCIL ON AGING, INC. WINNSBORO, LOUISIANA FOR THE YEAR ENDED JUNE 30, 2021 TABLE OF CONTENTS

	Page
Independent Auditor's Report	1-3
Required Supplemental Information (Part A) Management's Discussion and Analysis	4-7
Government-Wide Financial Statements Statement of Net Position Statement of Activities	8
Fund Financial Statements	
Governmental Funds: Balance Sheet	10
Reconciliation of the Governmental Fund Balance Sheet	10
to the Government-Wide Statement of Net Position	10
Statement of Revenues, Expenditures and Changes in	
Fund Balances Reconciliation of the Statement of Revenues, Expenditures	11
and Changes in Fund Balances to the Statement of Activities	11
Notes to Financial Statements 1	2-20
Required Supplemental Information (Part B) Budgetary Comparison Schedules General Fund Title III B – Supportive Services Title C1 – Congregate Meals Title C2 – Home Delivered Meals Notes to Budgetary Comparison Schedules	21 22 23 24 25
SUPPLEMENTAL INFORMATION SCHEDULES REQUIRED BY GOEA	
GENERAL FUNDS	
Combining Balance Sheets	26
Combining Schedule of Revenues, Expenditures and Changes in Fund Balances	27
NONMAJOR SPECIAL REVENUE FUNDS	
Combining Balance Sheet	28
Combining Schedule of Revenues, Expenditures and Changes in Fund Balances	29

FRANKLIN COUNCIL ON AGING, INC. WINNSBORO, LOUISIANA FOR THE YEAR ENDED JUNE 30, 2021

TABLE OF CONTENTS (CONTINUED)

SUPPLEMENTAL INFORMATION SCHEDULES (CONTINUED)

	Page
GENERAL FIXED ASSETS	
Schedule of General Fixed Assets	30
OTHER SUPPLEMENTAL INFORMATION	
Schedule of Expenditures of Federal Awards	31
Notes to Schedule of Expenditures of Federal Awards	32
Independent Auditor's Report on Internal Control Over Financial Reporting and on Compliance and Other Matters Based on an Audit of Financial Statements Performed in Accordance With Government Auditing Standards	33-34
Schedule of Findings And Questioned Costs	
Schedule of Prior Year Findings	37
Schedule of Compensation, Benefits and Other Payments to Agency Head or Chief Executive Officer	38

INDEPENDENT AUDITOR'S REPORT

Board of Directors Franklin Council on Aging, Inc. Winnsboro, Louisiana

Report on the Financial Statements

I have audited the accompanying financial statements of the governmental activities, each major fund and the aggregate remaining fund information of Franklin Council on Aging, Inc., as of and for the year ended June 30, 2021, and the related notes to the financial statements, which collectively comprise the basic financial statements of the Council as listed in the table of contents.

Management's Responsibility for the Financial Statements

Management is responsible for the preparation and fair presentation of these financial statements in accordance with accounting principles generally accepted in the United States of America; this includes the design, implementation and maintenance of internal control relevant to the preparation and fair presentation of financial statements that are free from material misstatement, whether due to fraud or error.

Auditor's Responsibility

My responsibility is to express opinions on these financial statements based on my audit. I conducted my audit in accordance with auditing standards generally accepted in the United States of America and the standards applicable to financial audits contained in *Government Auditing Standards*, issued by the Comptroller General of the United States. Those standards require that I plan and perform the audit to obtain reasonable assurance about whether the financial statements are free of material misstatement.

An audit involves performing procedures to obtain audit evidence about the amounts and disclosures in the financial statements. The procedures selected depend on the auditor's judgment, including the assessment of the risks of material misstatement of the financial statements, whether due to fraud or error. In making those risk assessments, the auditor considers internal control relevant to the entity's preparation and fair presentation of the financial statements in order to design audit procedures that are appropriate in the circumstances, but not for the purpose of expressing an opinion on the effectiveness of the entity's internal control. Accordingly, I express no such opinion. An audit also includes evaluating the appropriateness of accounting policies used and the reasonableness of significant accounting estimates made by management, as well as evaluating the overall presentation of the financial statements.

I believe that the audit evidence I have obtained is sufficient and appropriate to provide a basis for my audit opinions.

Board of Directors Franklin Council on Aging, Inc. Winnsboro, Louisiana Page 2

Opinions

In my opinion, the financial statements referred to above present fairly, in all material respects, the respective financial position of the governmental activities, each major fund and the aggregate remaining fund information for the Franklin Council on Aging, Inc., as of June 30, 2021, and the respective changes in financial position, thereof for the year then ended in conformity with accounting principles generally accepted in the United States of America.

Other Matters

Accounting principles generally accepted in the United States of America require that the management's discussion and analysis and budgetary comparison information on pages 4 through 7 and 21 through 25 be presented to supplement the basic financial statements. Such information, although not a part of the basic financial statements, is required by the Governmental Accounting Standards board, who considers it to be an essential part of financial reporting for placing the basic financial statements in an appropriate operational, economic, or historical context. I have applied certain limited procedures to the required supplementary information in accordance with auditing standards generally accepted in the United States of America, which consisted of inquiries of management about the methods of preparing the information and comparing the information for consistency with management's responses to my inquiries, the basic financial statements, and other knowledge I obtained during the audit of the basic financial statements. I do not express an opinion or provide any assurance on the information because the limited procedures do not provide me with sufficient evidence to express an opinion or provide any assurances.

Other Information

My audit was conducted for the purpose of forming opinions on the financial statements that collectively comprise the Franklin Council on the Aging, Inc. basic financial statements. The supplemental information schedules required by GOEA are presented for purposes of additional analysis and are not a required part of the financial statements. The accompanying schedule of expenditures of federal awards, as required by Title 2 U.S. Code of Federal Regulations (CFR) Part 200, Uniform Administrative Requirements, Cost Principles, and Audit Requirements for Federal Awards, is presented for purposes of additional analysis and is not a required part of the financial statements.

The combining nonmajor fund financial statements, schedule of compensation, benefits and other payments to agency head or chief executive officer and the schedule of expenditures of federal awards are the responsibility of management and were derived from and relate directly to the underlying accounting and other records used to prepare the basic financial statements. Such information is the responsibility of management and was derived from and relates directly to the underlying accounting and other records used to prepare the financial statements. The information has been subjected to the auditing procedures applied in the audit of the basic financial statements and certain additional procedures, including comparing and reconciling such information directly to the underlying accounting and other records used to prepare the basic financial statements or to the basic financial statements themselves, and other additional procedures in accordance with auditing standards generally accepted in the United States of America. In my opinion, the information is fairly stated, in all material respects, in relation to the basic financial statements as a whole.

Board of Directors Franklin Council on Aging, Inc. Winnsboro, Louisiana Page 3

The introductory section has not been subjected to the auditing procedures applied in the audit of the basic financial statements and, accordingly, I do not express an opinion or provide any assurance on it.

Other Reporting Required by Government Auditing Standards

In accordance with *Government Auditing Standards*, I have also issued my report dated October 14, 2021, on my consideration of the Council's internal control over financial reporting and on my tests of its compliance with certain provisions of laws, regulations, contracts and grants agreements and other matters. The purpose of that report is to describe the scope of my testing of internal control over financial reporting and compliance and the results of that testing, and not to provide an opinion on internal control over financial reporting or on compliance. That report is an integral part of an audit performed in accordance with *Governmental Auditing Standards* in considering Franklin Council on Aging's internal control over financial reporting and compliance.

Daniel M. Xart CPA (APAC)

West Monroe, Louisiana October 14, 2021 REQUIRED SUPPLEMENTAL INFORMATION (PART A)

MANAGEMENT'S DISCUSSION AND ANALYSIS

FRANKLIN COUNCIL ON AGING

714 Adams Street Winnsboro, LA 71295

MANAGEMENT'S DISCUSSION AND ANALYSIS

Our discussion and analysis of the Franklin Council on Aging provides an overview of the Council's activities for the year ended June 30, 2021. Please read it in conjunction with the Council's financial statements.

USING THIS ANNUAL REPORT

This annual report consists of a series of financial statements. The Statement of Net Position and the Statement of Activities provide information about the activities of the Council as a whole.

Reporting the Council as a Whole

The Statement of Net Position and the Statement of Activities

These statements include all assets and liabilities using the accrual basis of accounting, which is similar to the accounting used by most private-sector companies. All of the current year's revenues and expenses are taken into account regardless of when cash is received or paid.

These two statements report the Council's net position and changes in them. The Council's net position – the difference between assets and liabilities – measure the Council's financial position. The increase or decrease in the Council's net position are an indicator of whether its financial position is improving or deteriorating.

THE COUNCIL AS A WHOLE

For the years ended June 30, 2021 and 2020:

	06/30/21	06/30/20
Beginning net position	\$566,868	\$554,715
Increase (Decrease) in net position	<u> 17,413</u>	<u>12,153</u>
Ending net position	<u>\$584,281</u>	\$566,868

00/00/00

THE COUNCIL'S FUNDS

The following schedule presents a summary of revenues and expenses for the fiscal year ended June 30, 2021, and the amount and percentage of increases and decreases in relation to the prior year.

		Increase				
			(Decrease)	Percent		
		Percent	From	Increase		
Revenues	June 30, 2021	of Total	June 30, 2020	(Decrease)		
Intergovernmental	\$329,653	60%	\$86,566	36%		
Property Taxes	217,249	39%	\$10,990	5%		
Public Support	3,193	1%	(\$880)	-22%		
Rental Income	0	0%	\$0	0%		
Interest Income	919	0%	(\$3,976)	0%		
Miscellaneous	0	0%	\$0	0%		
Totals	\$551,014	100%	\$92,700	19%		

		Increase				
			(Decrease)	Percent		
		Percent	From	Increase		
Revenues	June 30, 2020	of Total	June 30, 2019	(Decrease)		
Intergovernmental	\$243,087	53%	\$107,573	79%		
Property Taxes	206,259	64%	(3,025)	-1%		
Public Support	4,073	3%	(1,628)	-29%		
Rental Income	0	4%	0	0%		
Interest Income	4,895	0%	1,753	56%		
Miscellaneous	0	3%	0	0%		
Totals	\$458,314	127%	\$104,673	105%		

Revenues for the Council increased for the year ending June 30, 2021 compared to the prior year, mainly due to the increase in state funding and property taxes.

Revenues for the Council increased for the year ending June 30, 2020 compared to the prior year, mainly due to the increase in intergovernmental funding and property taxes.

Expenses	June 30, 2021	Percent of Total	Increase (Decrease) From June 30, 2020	Percent Increase (Decrease)
Total	\$533,601	100%	\$89,500	17%
Expenses	June 30, 2020	Percent of Total	Increase (Decrease) From June 30, 2019	Percent Increase (Decrease)
Total	\$444,101	100%	\$62,414	14%

The Council's expenses increased for the year ending June 30, 2021 because of the increase in meals and transportation costs.

BUDGETARY HIGHLIGHTS

The Council's total revenues in fiscal year 2021 for the General Fund were over the final budget by \$2,363. Only that portion of the property tax expected to be used to cover expenses is budgeted. Actual expenses for the Council for the General Fund were under the final budget by \$77,504. The General Fund is budgeted and used in support of other programs.

CAPITAL ASSET AND DEBT ADMINISTRATION

Capital Assets

At the end of June 30, 2021 and 2020, the Council had \$40,059 and \$56,612 (net of depreciation) invested in capital assets including buildings and improvements, furniture and fixtures, equipment, and vehicles.

	June 30, 2021	June 30, 2020
		
Building Improvements	\$29,874	\$29,874
Furniture & Fixtures	24,298	24,298
Vehicles	131,890	131,890
Accumulated Depreciation	(146,003)	(129,450)
Totals	\$40,059	\$56,612

The Council made no purchases during the year.

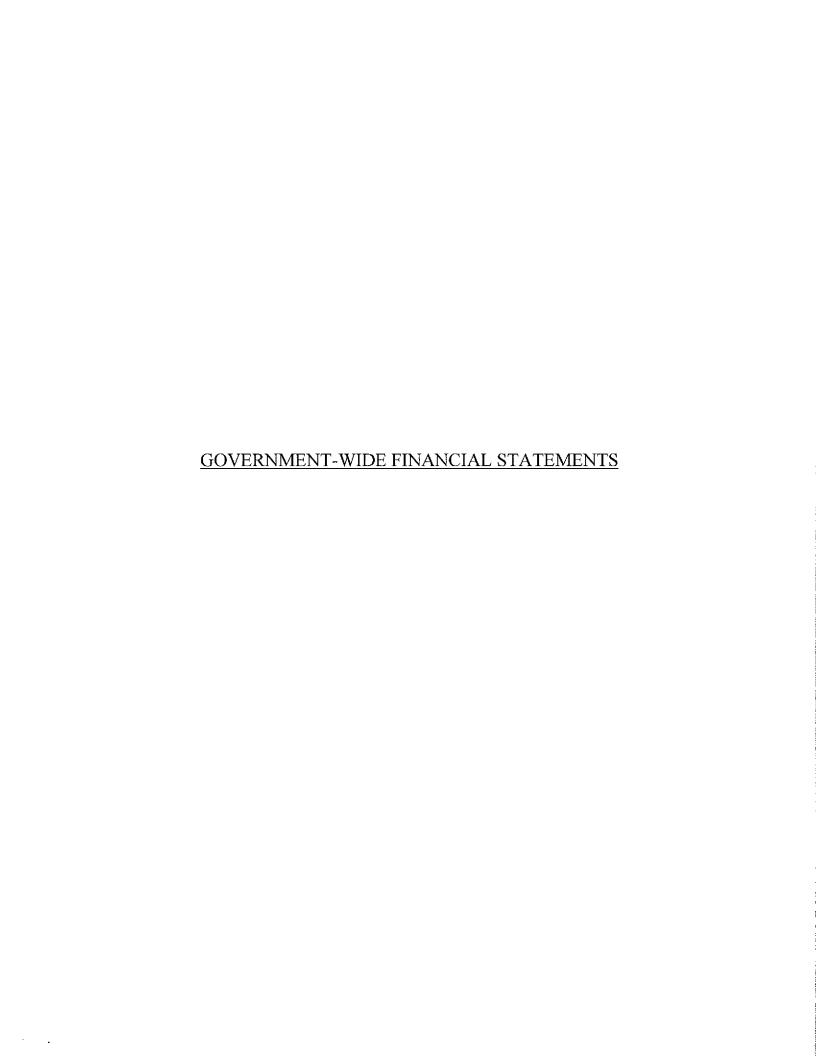
ECONOMIC FACTORS AND NEXT YEAR'S BUDGETS AND REVENUES

The Council's revenues are derived mainly from three sources, United States Department of Health and Human Services Administration on Aging through the Governor's Office of Elderly Affairs which in turn "passes through" the funds to the Council, Property Tax Millage and Public Support. The Council does not anticipate any major increase or decrease in the revenues for the coming year.

CONTACTING THE COUNCIL'S FINANCIAL MANAGEMENT

The financial report is designed to provide our citizens, taxpayers, and creditors with a general overview of the Council's finances and to show the Council's accountability for the money it receives. If you have questions concerning this report or need additional financial information, contact the Franklin Parish Council on Aging, 714 Adams Street Winnsboro, LA 71295.

Kay Thompson Director



FRANKLIN COUNCIL ON AGING, INC. WINNSBORO, LOUISIANA STATEMENT OF NET POSITION JUNE 30, 2021

	Governmental Activities
<u>ASSETS</u>	
Cash	\$ 220,132
Certificates of Deposit	275,414
Accounts Receivable	75,137
Utility Deposits	100
Capital Assets:	
Depreciable	40,059
TOTAL ASSETS	610,842
<u>LIABILITIES</u>	
Accounts Payable	6,979
Accrued Expenses	12,421
Noncurrent Liabilities	
Compensated Absenses	7,161
TOTAL LIABILITIES	26,561
NET POSITION	
Net Investment in Capital Assets	40,059
Unrestricted, Utility Assistance	-
Unrestricted, Unreserved	544,222
TOTAL NET POSITION	\$ 584,281

The accompanying notes are an integral part of this financial statement.

FRANKLIN COUNCIL ON AGING, INC. WINNSBORO, LOUISIANA STATEMENT OF ACTIVITIES FOR THE YEAR ENDED JUNE 30, 2021

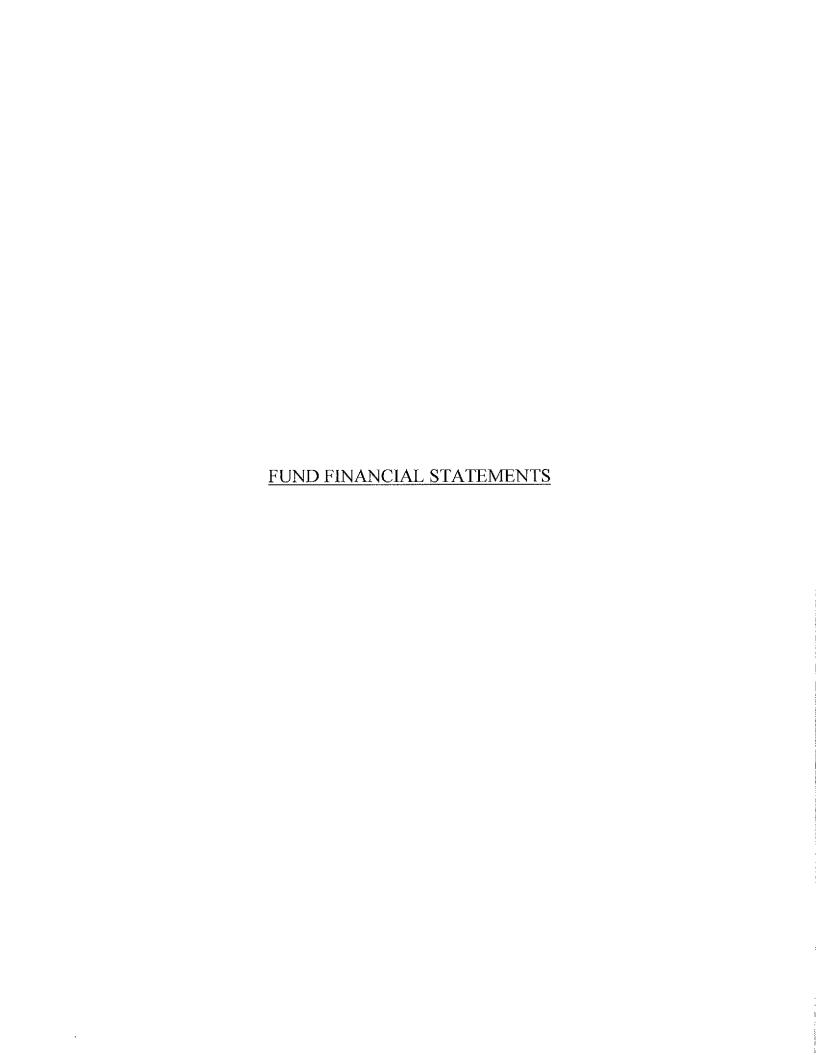
		Direct Expenses		Indirect Expenses
Function/Program Activities	<u></u>		-	
Governmental Activities:				
Health, Welfare and Social Services:				
Supportive Services:				
Homemaker	\$	13,116	\$	16,327
Information and Assistance		6,292		8,360
Outreach		199		255
Transportation		61,333		67,821
Other Services		7,083		6,600
Nutrition Services:				
Congregate Meals		-		-
Home Delivered Meals		141,717		118,114
Utility Assistance		-		-
Disease Prevention and Health Promotion		-		-
National Family Caregiver Support		167		411
Senior Activities		59,396		-
Administration		26,410		-
		·		
Total Governmental Activities	\$	315,713	\$	217,888

Program Revenues Operating Charges for Grants and Services Contributions		Ca Gran	apital nts and ributions	Rev C No Go	(Expense) renue and hanges in et Position vernmental Activities	
\$ <u>-</u>	\$	62,012 4,877	\$	- -	\$	32,569 (9,775)
-		2,471 15,391		-		2,017 (113,763)
-		5,252		-		(8,431)
- -		46,440 49,020		-		46,440 (210,811)
-		-		-		-
-		300		-		(278)
		- 3,193		-		(59,396) (23,217)
\$ -	\$	188,956	\$	-		(344,645)

General Revenues:

Grants and Contributions not Restricted					
to Specific Programs		143,890			
Property Taxes		217,249			
Interest Income		919			
Miscellaneous		-			
Total General Revenues		362,058			
Changes in Net Position		17,413			
Net Position - Beginning		566,868			
Net Position - Ending	\$	584,281			

The accompanying notes are an integral part of this financial statement.



FRANKLIN COUNCIL ON AGING, INC. WINNSBORO, LOUISIANA

BALANCE SHEET GOVERNMENTAL FUNDS

JUNE 30, 2021

	General Fund		Title III B Supportive Services		Title C-1 Congregate Meals		Home	itle C-2 e Delivered Meals
ASSETS								
Cash and Cash Equivalents Certificates of Deposits Accounts Receivable Utility Deposits Due From Other Funds TOTAL ASSETS	\$	220,132 275,414 - 100 68,576 564,222	\$	28,697	\$		\$	46,415
LIABILITIES AND FUND BALANCE								
LIABILITIES Accounts Payable Other Accrued Expenses Due To Other Funds Total Liabilities	\$	418 12,421 - 12,839	\$	1,600 - 27,097 28,697	\$	•	\$	4,958 - 41,457 46,415
FUND BALANCE Fund Balance Restricted for: Utilites Assistance Unassigned Total Fund Balance		551,383 551,383				-		-
TOTAL LIABILITIES AND FUND BALANCE	\$	564,222	\$	28,697	\$	-	\$	46,415

FRANKLIN COUNCIL ON AGING, INC. WINNSBORO. LOUISIANA RECONCILIATION OF TOTAL GOVERNMENTAL FUND BALANCES TO NET POSITION OF GOVERNMENTAL ACTIVITIES JUNE 30, 2021

Nonmajor Governmental G Funds		Go	Total vernmental Funds	\$	551,383	
				Amounts reported for governmental		
				activities in the statement of net position are		
\$	-	\$	220,132	different because:		
	<u>.</u>		275,414			
	25		75,137			
	-		100	Capital assets used in governmental		
			68,576	activities are not financial resources and		40.070
ø	25	ď	(20.250	therefore are not reported in the funds.		40,059
<u>\$</u>	25	\$	639,359	r		
				Long-term liabilities are not due and		
				payable in the current period and therefore are not reported in the funds.		(7,161)
				are not reported in the funds,		(7,101)
\$	3	ø	6.070	Net Position of Governmental Activities	e.	504 701
Ф	3	\$	6,979	Net Position of Governmental Activities		584,281
	22		12,421			
		_	68,576			
	25		87,976			
	-		551 292			
			551,383 551,383			
			171,202			
\$	25	\$	639,359			

FRANKLIN COUNCIL ON AGING, INC WINNSBORO, LOUISIANA

STATEMENT OF REVENUES, EXPENDITURES AND CHANGES IN FUND BALANCES GOVERNMENTAL FUNDS FOR THE YEAR ENDED JUNE 30, 2021

	General Fund		Title III B Supportive Services		Title C-1 Congregate Meals		Title C-2 Home Delivered Meals	
REVENUES								
Intergovernmental	\$	143,890	\$	90,003	\$	46,440	\$	49,020
Property Taxes		217,249		-		_		-
Public Support		2,395		157		-		641
Interest Income		919		-		-		-
BCBLA Founation Grant		_		-		_		-
Total Revenues		364,453		90,160		46,440		49,661
EXPENDITURES								
Current:								
Salaries		29,421		129,109		-		140,918
Fringe		2,283		10,153		-		11,126
Travel		1,181		5,145		-		11,039
Operating Services		-		32,044		-		36,238
Operating Supplies		13,282		10,935		-		10,429
Other Costs		23,805		-		-		50,081
Capital Outlay		568		-		=		-
Utility Assistance				_				-
Total Expenditures		70,540		187,386				259,831
EXCESS (DEFICIENCY) OF REVENUES OVER EXPENDITURES		293,913		(97,226)		46,440		(210,170)
OTHER FINANCING SOURCES (USES)								
Operating Transfers - In		36,146		120,479		_		210,170
Operating Transfers - Out		(297,380)		(23,253)		(46,440)		
Total Other Financing Sources					***************************************			
(Uses)		(261,234)		97,226		(46,440)		210,170
EXCESS (DEFICIENCY) OF REVENUES AND OTHER FINANCING SOURCES OVER EXPENDITURES AND		00.5						
OTHER FINANCING USES		32,679		-		-		
FUND BALANCE AT BEGINNING								
<u>OF YEAR</u>		518,704		-		-		<u> </u>
FUND BALANCE AT END OF YEAR		551,383	\$	-	\$	-	\$	~

FRANKLIN COUNCIL ON AGING, INC. WINNSBORO, LOUISIANA RECONCILIATION OF THE STATEMENT OF REVENUES, EXPENDITURES AND CHANGES IN FUND BALANCES OF GOVERNMENTAL FUNDS TO THE STATEMENT OF ACTIVITIES FOR THE YEAR ENDED JUNE 30, 2021

Nonmajor Governmental Funds		Total Governmental Funds		Governmental					
\$	300	\$	329,653	Amounts reported for governmental activities					
	-		217,249	in the statement of activities are different					
	-		3,193	because:					
	-		919	Governmental funds report capital outlays as					
<u> </u>	_		<u> </u>	expenditures while governmental activities					
	300		551,014	report depreciation expense to allocate those					
				expenditures over the life of the assets:					
				Capital asset purchases capitalized		-			
				Depreciation expense		(16,553)			
	404		299,852			(16,553)			
	32		23,594						
	10		17,375	Some expenses reported in the statement of activities					
	110		68,392	do not require the use of current financial					
	22		34,668	resources and therefore are not reported as		1 207			
	-		73,886	expenditures in governmental funds		1,287			
	-		568						
	578		518,335	Change in Net Position in Governmental Activities	\$	17,413			
	(278)		32,679						
	- 278		366,795 (366,795)						
	278	_							
	-		32,679						
			518,704						
\$		\$	551,383						

The accompanying notes are an integral part of this financial statement.

Note 1- Summary of Significant Accounting Policies

The financial statements of the Franklin Council on Aging, Inc. have been prepared in accordance with generally accepted accounting principles (GAAP) as applied to governmental units. The Governmental Accounting Standards Board (GASB) is the accepted standard-setting body for establishing governmental accounting and financial reporting principles. These statements have also incorporated any applicable requirements set forth by *Audits of State and Local Governments*, the industry audit guide issued by the American Institute of Certified Public Accountants; Subsection VI-Annual Financial Reporting, accounting manual for Governor's Office of Elderly Affairs contractors, and the *Louisiana Governmental Audit Guide*. The more significant of the Council's accounting policies are described below. In October 2019, oversight of the Council was turned over to CENLA Area Agency on Aging, Inc. from North Delta Regional Planning and Development District.

A. Reporting Entity

In 1964, the State of Louisiana passed Act 456 that authorized the charter of voluntary councils on aging for the welfare of the aging people in their representative parishes. Charters are issued by the Louisiana Secretary of State upon approval by the Governor's Office of Elderly Affairs. The Franklin Council on Aging, Inc. is a non-profit, quasi-public, corporation which must comply with the policies and regulations established by the Governor's Office of Elderly Affairs, the state agency which provides the Council with most of its revenues. The Council also receives revenues from other federal, state, and local government agencies that may impose certain restrictions upon how the Council can use the money that they have provided.

The primary function of the Franklin Council on Aging, Inc. is to improve the quality of life for the parish's elderly and to provide services to the elderly as well as coordinate and monitor the services of other local agencies serving the aging people of the parish. Such services include providing meals, nutritional education, information and referral services, legal assistance, homemaker services, operating senior centers, and transportation. A Board of Directors, consisting of 15 voluntary members who serve three-year terms governs the Council.

The Council is not a component unit of another primary government nor does it have any component units that are related to it. Therefore, the Council has presented its financial statements as a separate special purpose government.

B. Financial Reporting

The Council follows the provisions of the Governmental Accounting Standards Board Statement, Nos. 34, Basic Financial Statements — and Management's Discussion and Analysis — for State and Local Governments (Statement 34), 37, Basic Financial Statements — and Management's Discussion and Analysis — for State and Local Governments: Omnibus (Statement 37), and 38, Certain Financial Statement Note Disclosures (Statement 38), which establish the financial reporting standards for all state and local governmental entities.

Note 1- Summary of Significant Accounting Policies (continued)

B. Financial Reporting (continued)

The accompanying government-wide financial statements have been prepared using the economic resources measurement focus and the accrual basis of accounting and reflect transactions of behalf of the Council. The Council accounts for its funds as governmental funds.

Governmental fund financial statements are reported using the current financial resources measurement focus and the modified accrual basis of accounting. Revenues are recognized as soon as they are both measurable and available. Revenues are considered to be available when they are collected within the current period or soon enough thereafter to pay liabilities of the current period. Expenditures generally are recorded when a liability is incurred, as under accrual accounting. However, debt service expenditures are recorded only when payment is due.

Office of Elderly Affairs funds are used to account for the proceeds of specific revenue sources that are legally restricted to expenditures for specific purposes. Most of the Council's special revenue funds are provided by GOEA. The Title III funds are provided by the United States Department of Health and Human Services Administration on Aging through the Governor's Office of Elderly Affairs which in turn "passes through" the funds to the Council.

The Council reports the following major governmental funds:

General Fund

The General Fund is the general operating fund of the Council. It is used to account for all financial resources except those required to be accounted for in another fund. These discretionary funds are accounted for and reported according to the source (federal, state, or local) from which they are derived. The following types of programs comprise the Council's General Fund:

Local Funds

Local funds are received from various local sources; such funds not being restricted to any special use.

PCOA (ACT 735) Funds

PCOA (Act 735) funds are appropriated for the Governor's Office of Elderly Affairs by the Louisiana Legislature for remittance to the Council on Aging. The Council may use these "Act 735" funds at its discretion provided the program is benefiting people who are at least 60.

Note 1- Summary of Significant Accounting Policies (continued)

B. Financial Reporting (continued)

Senior Center Fund

This program provides community service centers at which older persons receive supportive services and participate in activities which foster their independence, enhance their dignity and encourage their involvement in and with the community.

Supplemental Senior Center Fund

The Louisiana Legislature appropriated additional money for various Councils on Aging through the state to be used to supplement the primary state grant for senior centers. Franklin Council on Aging, Inc. was one of the parish councils to receive a supplemental grant.

Title III-B Supportive Services Fund

This program provides access services, in-home services, community services, legal assistance and transportation for the elderly.

Title III C-1 Congregate Meals Fund

These funds are used to provide nutritional congregate meals to the elderly in strategically located centers.

Title III C-2 Home Delivered Meals Fund

These funds are used to provide nutritional meals to home-bound older persons.

The remaining nonmajor funds are as follows:

Title III-E National Family Caregiver Support

To assist in providing multifaceted systems of support services for family caregivers and grandparents or older individuals who are relative caregivers.

Utility Assistance Fund

The Utility Assistance fund is used to account for the administration of programs that are sponsored by local utility companies. The companies collect contributions from service customers and remit the funds to the parish Councils on Aging to provide assistance to the elderly for the payment of their utility bills.

Note 1- Summary of Significant Accounting Policies (continued)

C. Compensated Absences

Employees of the Franklin Council on Aging, Inc. carn from 10 to 21 days of annual leave each year with 30 days allowed to be carried over to next year, depending on their length of service and the employee's working status (full-time or part-time). Employees are compensated upon termination of employment for accrued annual leave up to 30 days. Employees earn up to 12 days of sick leave each year, and can accumulate up to 60 days, depending upon whether the employee is on a part-time or full-time status. Employees are not paid for accrued sick leave at termination and no accrual has been made.

D. Estimates

The preparation of financial statements in conformity with generally accepted accounting principles requires management to make estimates and assumptions that affect certain reported amounts and disclosures. Accordingly, actual results could differ from those estimates.

E. Funding Policies and Sources of Funds

The Council receives its monies through various methods of funding. NSIP program funds are provided through the Louisiana Governor's Office of Elderly Affairs to help offset raw food cost in Title III C-1 and C-2 programs. This program is funded under the units of service provided method. The Senior Center program and State Allocation (PCOA) and Supplemental Senior Center funds are received as a monthly allocation of the total budget (grant) in advance of the actual expenditure. The Title III-B, C-1, C-2, and E programs are funded based on actual operating cost incurred. The Council encourages and receives contributions from clients to help offset the costs of the Title III-B, C-1, and C-2 programs. Utility assistance funds are also provided by the Louisiana Association of Council on Aging to the Council under the Helping Hands and Heating Help Energy programs.

E. <u>Funding Policies and Sources of Funds</u> (continued)

All of the above mentioned funds, including any other miscellaneous income, are recorded as revenue when the cash is received because the Council cannot predict the timing and amount of receipt.

F. Fund Equity

GASB Statement No. 54 establishes standards for five fund balance classifications that comprise a hierarchy based primarily on the extent to which a government is bound to observe constraints imposed upon the use of resources reported in government funds. The nonspendable fund balance classification includes amounts that cannot be spent because they are either (a) not in spendable form — prepaid items or inventories; or (b) legally or contractually required to be maintained intact.

The spendable portion of the fund balance comprises the remaining four classifications: restricted, committed, assigned and unassigned.

Note 1- Summary of Significant Accounting Policies (continued)

F. Fund Equity

Restricted Fund Balance – This classification reflects the constraints imposed on resources either (a) externally by creditors, grantors, contributors, or laws or regulations of other governments; or (b) imposed by law through constitutional provisions or enabling legislation.

Committed Fund Balance – These amounts can only be used for specific purposes pursuant to constraints imposed by formal resolutions or ordinances of the Council's board of directors – the Council's highest level of decision making authority. Those committed amounts cannot be used for any other purpose unless the board of directors remove the specified use by taking the same type of action imposing the commitment. This classification also includes contractual obligations to the extent that existing resources in the fund have been specifically committed for use in satisfying those contractual requirements.

Assigned Fund Balance – This classification reflects the amounts constrained by the Council's "intent" to be used for specific purposes, but are neither restricted nor committed. The board of directors and management has the authority to assign amounts to be used for specific purposes. Assigned fund balances include all remaining amounts (except negative balances) that are reported in governmental funds, other than the general fund, that are not classified as nonspendable and are neither restricted nor committed.

Unassigned Fund Balance – This fund balance is the residual classification for the general fund. It is also used to report negative fund balances in other governmental funds.

When both restricted and unrestricted resources are available for use, it is the council's policy is to use externally restricted resources first, then unrestricted resources – committed, assigned and unassigned – in order as needed.

Note 2 - Cash and Certificates of Deposit

Custodial Credit Risk - Deposits

The custodial credit risk is the risk that in the event of a bank failure, the Council's deposits may not be returned to it. The Council's policy to ensure there is no exposure to this risk is to require each financial institution to pledge its own securities to cover any amount in excess of Federal Depository Insurance Coverage. Louisiana Revised Statute 39:1229 imposes a statutory requirement on the custodial bank to advertise and sell the pledged securities within 10 days of being notified by the Council that the fiscal agent bank has failed to pay deposited funds upon demand. Accordingly, the Council had no custodial risk related to its deposits at June 30, 2021.

At June 30, 2021, the Council has cash and cash equivalents (book balances net of overdrafts) in the amount of \$220,132.

Note 2 - Cash and Certificates of Deposit

These deposits are stated at cost, which approximates market. Under state law, these deposits (or the resulting bank balances) must be secured by federal deposit insurance or the pledge of securities owned by the fiscal agent bank. The market value of the pledged securities plus the federal deposit insurance must at all times equal the amount on deposit with the fiscal agent.

These securities are held in the name of the pledging fiscal agent bank in a holding or custodial bank that is mutually acceptable by both parties. The following is a schedule of the Council's cash and certificates of deposit at June 30, 2021. Differences between Council balances and the bank balances arise because of the net effect of deposits in transit and outstanding checks.

	Council <u>Balances</u>	Bank <u>Balances</u>
Cash on Deposit Certificates of Deposit	\$ 220,132 275,414	\$ 220,179 <u>275,414</u>
TOTAL	<u>\$ 495,546</u>	<u>\$ 495,593</u>

The Council's deposits are under collateralized as follows:

FDIC Insured Deposits	\$	250,000
Uninsured Deposits:		
Collateralized	_	.
Total Deposits	\$	250,000

Note 3 - Receivables

The Council had \$5,599 in accounts receivable at June 30, 2021.

Note 4 - Fixed Assets

Fixed asset activity for the year ended June 30, 2021 is as follows:

Balance <u>July 1, 2020</u>		<u>Addi</u>	tions	<u>Dele</u>	etions	Balance June 30, 2021		
Depreciable Assets:								
Building Improvement	\$ 29,874	\$	-	\$	-	\$	29,874	
Vehicles	131,890		-		-		131,890	
Machinery &								
Equipment	24,298					_	24,298	
Totals at Historical Cost	186,062		-		-		186,062	

Less Accumulated Depreciation

For:				
Building Improvement	(23,501)	(771)	-	(24,272)
Vehicles	(79,301)	(15,337)	-	(94,638)
Machinery &				
Equipment	(26,648)	(445)		(27,093)
Total Accumulated				
Depreciation	<u>(129,450</u>)	<u>(16,553</u>)		(146,003)
Fixed Assets, Net	<u>\$ 56,612</u>	<u>\$(_16,553)</u>	<u>\$ -</u>	<u>\$ 40,059</u>

Depreciation was charged to Administration activities of the Council for \$16,553.

Note 5- Long-Term Debt

				Amounts Due
	Beginning			Ending Within
	Balance	<u>Additions</u>	Reductions	Balance One Year
Governmental Activities:				
Other Liabilities:				
Accrued Vacation	\$ 8,448	\$ -	\$ 1,287	\$ 7,161 \$ 7,161

Payment of compensated absences is dependent upon many factors; therefore, the timing of future payments is not readily determinable.

Note 6 - In-Kind Contributions

The Council received various in-kind contributions during the year. These in-kind contributions have not been recorded in the financial statements as revenues, nor has the expenditure related to the use of the in-kind been recorded.

The primary in-kind contributions consisted of free rent and utilities for the senior center and meal sites, and wages and fringe benefits for volunteer workers.

Note 7 - Board of Directors' Compensation

The Board of Directors is a voluntary board; therefore, no compensation has been paid to any member. However, board members are reimbursed for out-of-town travel expenses incurred in accordance with the Council's regular personnel policy.

Note 8 - Income Tax Status

The Council, a non-profit corporation is exempt from federal income taxation under Section 501 (c) (3) of the Internal Revenue Code. Accordingly, no provision for income taxes has been made; however, should the organization engage in activities unrelated to its exempt purpose, taxable income could result. The organization had no unrelated business income for the year ended June 30, 2021. The earliest income tax year that is subject to examination is 2017.

Note 9 - Litigation and Claims

There was no litigation pending against the Council at June 30, 2021, nor is the Council aware of any unasserted claims.

Note 10- Federal Award Programs

The Council receives revenues from various federal and state grant programs that are subject to final review and approval as to the allowability of expenditures by the respective grantor agencies. These programs are audited in accordance with the Single Audit Act Amendment of 1996 and the audit requirements of Title 2 U.S. Code of Federal Regulations Part 200, Uniform Administrative Requirements, Cost Principles, and Audit Requirements for Federal Awards (Uniform Guidance). Any settlements or expenses arising out of a final review are recognized in the period agreed upon by the agency and the Council. Also, it is management's opinion that any audits by the grantor agencies would not produce disallowed program costs and liabilities to such an extent that they would materially affect the Council's financial position.

Note 11-Economic Dependency

The Council receives the majority of its revenue from funds provided through grants administered by the Louisiana Governor's Office of Elderly Affairs. The grant amounts are appropriated each year by the federal and state governments. If significant budget cuts are made at the federal and/or state level, the amount of the funds the Council receives could be reduced significantly and have an adverse impact on its operations. Management is not aware of any actions that will adversely affect the amount of funds the Council will receive in the next fiscal year.

Note 12-Related Party Transactions

There were no related party transactions during the year.

Note 13-Risk Management

The Council is exposed to various risks of loss related to torts; thefts of, damage to, and destruction of assets; errors and omissions; injuries to employees; and natural disasters. The council has purchased commercial insurance to cover or reduce the risk of loss that might arise should one of these incidents occur. No settlements were made during the year that exceeded the Council's insurance coverage.

Note 14-Interfund Transfers

Operating transfers in and out are listed by fund for 2021:

	Funds Transferred Out										
Funds	Supplementa	d Senior	Title III	Title III Title III	General						
Transferred In	Senior Cente	<u>Center</u>	<u>C1</u>	<u>C2</u> <u>B</u>	<u>Fund</u>	<u>PCOA</u>	Total In				
Title IIIB - Supportive Services	\$ -	\$ -	\$ -	- \$ -	\$ 70,479	\$ 50,000	\$ 120,479				
Title III C-1	-	_	-		_	_	_				
Title III C-2	-	-	46,440	- 23,253	90,477	50,000	210,170				
General Fund	-	-	-		9,727	-	9,727				
Title III E	-	_	-		278	-	278				
Senior Center	10,913	-		_	<u>15,506</u>	***	26,419				
Total Out	\$ 10,913	<u>\$</u>	<u>\$46,440</u>	<u>\$ -</u> \$23,253	\$186,467 <u>\$</u>	\$100,000	<u>\$ 366,795</u>				

Note 15-Property Tax Revenue

During 2001, Franklin Parish passed a 2.07 mill property tax to help support the Council's activities and services. The revenue for the year ended June 30, 2021 was \$217,249. The Franklin Parish Sheriff's Department issues a check to the Council on a monthly basis based on the taxes collected by Tax Assessor's Office.

Note 16-Council on Aging Building

The Council was appropriated \$200,000 in 2001 to purchase and renovate a new facility. The Council's attorney as well as the Town of Winnsboro's attorney determined that based on an opinion from the State Attorney General that the Council was not allowed to own the building purchased with State funds. The Council purchased the building from the bank, which held the mortgage, and then sold the building to the Town of Winnsboro. The Council then paid the Town of Winnsboro \$140,000 as an up front payment for a 99-year lease. The \$140,000 was all that the Council received from the original appropriation. There will be no payments due on the lease over the course of the term.

Note 17 -Subsequent Events

Subsequent events have been evaluated through October 14, 2021, which the day the financial statements were available to be issued, and it has been determined that no significant events have occurred for disclosure.

REQUIRED SUPPLEMENTAL INFORMATION (PART B) BUDGETARY COMPARISON SCHEDULES

FRANKLIN COUNCIL ON AGING, INC. WINNSBORO, LOUISIANA BUDGETARY COMPARISON SCHEDULE - GENERAL FUND FOR THE YEAR ENDED JUNE 30, 2021

		Budgeted	Amo	ounts	Actual		ance With al Budget Over
	<u>Original</u>			Final	 Amounts	(Under)	
Revenues							
Intergovernmental	\$	143,890	\$	143,890	\$ 143,890	\$	-
Property Taxes		206,000		215,000	217,249		2,249
Public Support		2,000		2,800	2,395		(405)
Interest Income		1,500		400	919		519
Miscellaneous		-			-		-
Total Revenues	•	353,390		362,090	 364,453		2,363
Expenditures							
Salaries		62,385		78,651	29,421		49,230
Fringe Benefits		4,970		6,294	2,283		4,011
Travel		930		1,676	1,181		495
Operating Services		-		19,487	-		19,487
Operating Supplies		17,102		19,487	13,282		6,205
Other Costs		20,936		22,449	23,805		(1,356)
Capital Outlay					568		(568)
Total Expenditures		43,938		148,044	 70,540		77,504
Excess (Deficiency) of Revenues							
Over Expenditures		309,452		214,046	293,913		79,867
Other Financing Sources (Uses)							
Transfers Out		(237,029)		(247,521)	 (261,234)		(13,713)
Net Change in Fund Balance		72,423		(33,475)	32,679		66,154
Fund Balance at Beginning of Year		518,704		518,704	518,704		
FUND BALANCE AT END OF YEAR	\$	591,127	\$	485,229	\$ 551,383	\$	66,154

FRANKLIN COUNCIL ON AGING, INC. WINNSBORO, LOUISIANA BUDGETARY COMPARISON SCHEDULE TITLE III B - SUPPORTIVE SERVICES FOR THE YEAR ENDED JUNE 30, 2021

	Budgeted Amounts					Actual		iance With al Budget Over
	(Original		Final	Amounts		(Under)	
Revenues							***************************************	<u> </u>
Intergovernmental	\$	66,880	\$	43,627	\$	90,003	\$	46,376
Public Support		50		100		157		57
Total Revenues		66,930		43,727	-	90,160		46,433
Expenditures								
Salaries		118,844		69,689		129,109		(59,420)
Fringe		9,469		5,577		10,153		(4,576)
Travel		3,239		4,509		5,145		(636)
Operating Services		43,000		25,614		32,044		(6,430)
Operating Supplies		10,750		8,090		10,935		(2,845)
Other Costs		400		_		-		-
Capital Outlay		-		-		-		-
Total Expenditures		185,702		113,479		187,386		(73,907)
Excess (Deficiency) of Revenues								
Over Expenditures		(118,772)		(69,752)		(97,226)		(27,474)
Other Financing Sources (Uses)								
Transfers In		118,772		69,752		97,226		27,474
Net Change in Fund Balance		-		-		-		_
Fund Balance at Beginning of Year		-				-		***
FUND BALANCE AT END OF YEAR	\$	-	\$	-	\$	-	_\$	<u> </u>

The accompanying notes are an integral part of this financial statement.

FRANKLIN COUNCIL ON AGING, INC. WINNSBORO, LOUISIANA BUDGETARY COMPARISON SCHEDULE TITLE CI - CONGREGATE MEALS FOR THE YEAR ENDED JUNE 30, 2021

		Budgeted	Amo	unts		Actual	Fina	ance With al Budget Over
	(Original		Final	A	Amounts	(Under)	
Revenues							<u> </u>	
Intergovernmental	\$	55,728	\$	55,728	\$	46,440	\$	(9,288)
Public Support		1,400				-		-
Total Revenues	<u> </u>	57,128		55,728		46,440		(9,288)
Expenditures								
Salaries		59,728		-		-		-
Fringe		4,759		-		-		-
Travel		921		-		-		-
Operating Services		25,340		-		-		=
Operating Supplies		4,658		_		-		-
Other Costs		64,350		-		-		-
Capital Outlay		-		-		-		-
Total Expenditures		159,756						-
Excess (Deficiency) of Revenues								
Over Expenditures		(102,628)		55,728		46,440		(9,288)
Other Financing Sources (Uses)								
Transfers In		102,628		(55,728)		(46,440)		9,288
Net Change in Fund Balance		-		-		-		-
Fund Balance at Beginning of Year				-				-
FUND BALANCE AT END OF YEAR	\$		\$		\$		\$	-

FRANKLIN COUNCIL ON AGING, INC. WINNSBORO, LOUISIANA BUDGETARY COMPARISON SCHEDULE TITLE C2 - HOME DELIVERED MEALS FOR THE YEAR ENDED JUNE 30, 2021

	Budgeted Amounts			Actual		Variance With Final Budget Over		
	Original		<u>Final</u>		Amounts		(Under)	
Revenues								
Intergovernmental	\$	96,893	\$	120,146	\$	49,020	\$	(71,126)
Public Support		750		500		641		141
Total Revenues		97,643		120,646		49,661		(70,985)
Expenditures								
Salaries		73,479		134,878		140,918		(6,040)
Fringe		5,854		10,794		11,126		(332)
Travel		9,707		11,109		11,039		70
Operating Services		20,355		41,009		36,238		4,771
Operating Supplies		5,245		10,849		10,429		420
Other Costs		56,112		170,900		50,081		120,819
Capital Outlay		-		-		_		-
Total Expenditures		170,752		379,539		259,831		119,708
Excess (Deficiency) of Revenues Over Expenditures		(73,109)		(258,893)		(210,170)		48,723
Other Financing Sources (Uses) Transfers In		73,109		258,893		210,170		(48,723)
Net Change in Fund Balance		-		-		-		-
Fund Balance at Beginning of Year		-		_				
FUND BALANCE AT END OF YEAR	\$	-	\$		\$	-	\$	_

FRANKLIN COUNCIL ON AGING, INC. WINNSBORO, LOUISIANA NOTES TO BUDGETARY COMPARISON SCHEDULES FOR THE YEAR ENDED JUNE 30, 2021

The Council follows these procedures in establishing the budgetary data reflected in these financial statements:

The Governor's Office of Elderly Affairs (GOEA) notifies the Council each year as to the funding levels for each program's grant award.

The Executive Director prepares a proposed budget based on the funding levels provided by GOEA and then submits the budget to the Board of Directors for approval.

The Board of Directors reviews and adopts the budget before June 30th of the current year for the next year.

The adopted budget is forwarded to the Governor's Office of Elderly Affairs for final approval.

All budgetary appropriations lapse at the end of each fiscal year (June 30).

The budget is prepared on a modified accrual basis, consistent with the basis of accounting, for comparability of budgeted and actual revenues and expenditures.

Actual amounts are compared to budgeted amounts periodically during the fiscal year as a management control device.

The Council may transfer funds between line items as often as required, but must obtain prior approval for the Governor's Office of Elderly Affairs for funds received under grants from this state agency.

Expenditures cannot legally exceed appropriations on an individual level.

Amounts were not budgeted for revenues and expenses for the utility assistance fund because they were not legally required and the amount of revenues to be received under this program could not be determined.

 $\frac{\text{SUPPLEMENTAL INFORMATION SCHEDULES REQUIRED BY}}{\text{GOEA}}$

FRANKLIN COUNCIL ON AGING, INC. WINNSBORO, LOUISIANA

GENERAL FUNDS COMBINING BALANCE SHEETS JUNE 30, 2021

	Programs of the General Fund											
			PCOA Senior		Supp. Senior				Total			
		Local	_(A	et 735)	C	enter	C	enter	M	IPPA	Ge	neral Fund
<u>ASSETS</u>												
Cash & Cash Equivalents	\$	219,755	\$	-	\$	377	\$	-	\$	-	\$	220,132
Certificates of Deposit		275,414		-		-		-		-		275,414
Accounts Receivable		· -		-		-		-		_		-
Utility Deposits		100		-		_		_		_		100
Due From Other Funds		68,576		-		-		-		-		68,576
TOTAL ASSETS	\$	563,845	\$	_	\$	377	\$	_	\$	_	\$	564,222
LIABILITIES AND FUND BALANCE												
<u>LIABILITIES</u>												
Accounts Payable	\$	41	\$	-	\$	377	\$	-	\$	-	\$	418
Other Accrued Expenses		12,421		-		-		-		-		12,421
Due To Other Funds		-		-		-		-		-		-
		12,462		-		377		-		-		12,839
Unassigned		551,383		-		-				_		551,383
. TOTAL LIABILITIES AND												
FUND BALANCE	\$	563,845	\$	-	\$	377	\$		\$	-	\$	564,222

FRANKLIN COUNCIL, ON AGING, INC. WINNSBORO, LOUISIANA

GENERAL FUNDS COMBINING SCHEDULE OF REVENUES, EXPENDITURES AND CHANGES IN FUND BALANCES

FOR THE YEAR ENDED JUNE 30, 2021

Programs of the General Fund Supp. Senior Total **PCOA** Senior Center MIPPA General Fund (Act 735) Center Local Revenues 32,977 10,913 \$ \$ 143,890 Intergovernmental \$ 100,000 Property Taxes 217,249 217,249 2,395 Public Support 2,395 919 Interest Income 919 Miscellaneous Total Revenues 220,563 100,000 32,977 10,913 364,453 Expenditures Salaries 29,421 29,421 Fringe Benefits 2,283 2,283 Travel 1,181 1,181 Operating Supplies 13,282 13,282 Operating Services 11,144 12,661 23,805 568 Capital Outlay 568 Total Expenditures 11,144 59,396 70,540 Excess of Revenues Over Expenditures 10,913 293,913 209,419 100,000 (26,419)Other Financing Sources (Uses) Operating Transfers In 36,146 9,727 26,419 Operating Transfers Out (100,000)(10,913)(297,380)(186,467)Total Other Financing Sources (Uses) (176,740)(100,000)26,419 (10,913) (261,234)Excess of Revenues and Other Financing Sources Over Expenditures and Other Financing Uses 32,679 32,679 Fund Balance at Beginning of Year 518,704 518,704 FUND BALANCE AT END OF YEAR 551,383

FRANKLIN COUNCIL ON AGING, INC. WINNSBORO, LOUISIANA

NONMAJOR SPECIAL REVENUE FUNDS COMBINING BALANCE SHEET JUNE 30, 2021


ASSETS	Title III E Caregiver		Utilities Assistance		Total Nonmajor Special Revenue Funds	
ADDLID						
Cash & Cash Equivalents Receivables	\$	- 25	\$	-	\$	25
TOTAL ASSETS	\$	25	\$	-	\$	25
LIABILITIES AND FUND BALANCES						
LIABILITIES						
Accounts Payable	\$	3	\$	-	\$	3
Due To Other Funds		22				22
Total Liabilities		25		-		25
Fund Balances:						
Restricted for:						
Utilities Assistance		-	-	-	-	
TOTAL LIABILITIES AND						
FUND BALANCES	\$	25	\$	-	\$	25

FRANKLIN COUNCIL ON AGING, INC. WINNSBORO, LOUISIANA

NONMAJOR SPECIAL REVENUE FUNDS COMBINING SCHEDULE OF REVENUES, EXPENDITURES AND CHANGES IN FUND BALANCES

FOR THE YEAR ENDED JUNE 30, 2021

		e III E egiver	Utilities Assistance		Non Special	otal major Revenue nds
REVENUES						
Intergovernmental:						
CENLA Area Agency						
on Aging	\$	300	\$	-	\$	300
State Contract		-		-		-
Public Support:						
LA Association of Councils on Aging		-		-		-
Client Contributions						-
Total Public Support				-		-
Total Revenues		300		-		300
EXPENDITURES						
Current:						
Salaries		404		-		404
Fringe		32		_		32
Travel		10		_		10
Operating Services		110		-		110
Operating Supplies		22		_		22
Other Costs		_		_		-
Total Current Expenditures		578	***************************************	-		578
Capital Outay		_		_		_
Utility Assistance		_		_		_
Total Expenditures	***************************************	578		-		578
EXCESS OF REVENUES						
OVER EXPENDITURES		(278)				(278)
OVER EXPENDITURES		(270)		-		(270)
OTHER FINANCING USES						
Operating Transfers - In		-		-		-
Operating Transfers - Out		278				278
Total Other Financing Uses		278		-		278
EXCESS (DEFICIENCY) OF REVENUES AND						
OTHER FINANCING SOURCES OVER						
EXPENDITURES AND OTHER						
FINANCING USES		-		-		-
FUND BALANCES AT BEGINNING OF						
YEAR				-	***************************************	
TIND BULLNIGES AT END OF VEAR	Φ.		Φ.		.	
FUND BALANCES AT END OF YEAR	\$		\$		\$	-



FRANKLIN COUNCIL ON AGING, INC. WINNSBORO, LOUISIANA

SCHEDULE OF GENERAL FIXED ASSETS

JUNE 30, 2021 AND 2020

GENERAL FIXED ASSETS	Balance June 30, 2020 Additions Deletions		Balance June 30, 2021				
Building Improvements	\$	29,874	\$ -	\$	-	\$	29,874
Vehicles		131,890	-		-		131,890
Office Furniture and Equipment		24,298	 		-		24,298
TOTAL GENERAL FIXED ASSETS	\$	186,062	\$ -	\$	-		186,062
INVESTMENT IN GENERAL FIXED ASSET							
Property Acquired Prior to July 1, 1985 *	\$	-	\$ -	\$	-	\$	-
Property Acquired After July 1, 1985							
With Funds From:							
Act 735 PCOA		18,843	-		-		18,843
General Fund		99,325	=		-		99,325
Title III- D Preventive Health		10	-		-		10
Title III- C-1		442	-		-		442
Title III- C-2		227	-		-		227
Title III- B Supportive Services		15,657	-		-		15,657
Title III- E Caregiver		14	-		-		14
Senior Center		14	-		-		14
Act 55 PCOA		8,831	-		-		8,831
Department of Transportation Sec. 5310 E&D		42,699	 	-		_	42,699
TOTAL INVESTMENT IN GENERAL							
FIXED ASSETS	\$	186,062	\$ 	\$		\$	186,062

^{*} Records reflecting sources from which assets were acquired were not maintained prior to July 1, 1985.



FRANKLIN COUNCIL ON AGING INC. WINNSBORO, LOUISIANA

SCHEDULE OF EXPENDITURES OF FEDERAL AWARDS

FOR THE YEAR ENDED JUNE 30, 2021

Federal Grants/Pass Through Grantor/Program Title	Federal CFDA Number	rogram or Revenue ard Amount Recognized		Expenditures		
U.S. Department of Health & Human Services -						
Administration on Aging:						
Passed Through Governor's Office of						
Elderly Affairs:						
Aging Cluster of Special Programs for the Aging:						
Title III, Part B - Supportive Services	93.044	\$ 90,003	\$	90,003	\$	90,003
Title III, Part C - Congregate Meals	93.045	46,440		46,440		46,440
Title III, Part C - Home Delivered Meals	93.045	49,020		49,020		49,020
Title III, Part E - National Family Caregiver		•				
Support	93.052	 300		300		300
Total of Aging Cluster		 185,763		185,763		185,763
TOTAL FEDERAL AWARDS		 185,763	\$	185,763	\$	185,763

INDEPENDENT AUDITOR'S REPORT ON INTERNAL CONTROL OVER FINANCIAL REPORTING AND ON COMPLIANCE AND OTHER MATTERS BASED ON AN AUDIT OF FINANCIAL STATEMENTS PERFORMED IN ACCORDANCE WITH GOVERNMENT AUDITING STANDARDS

To the Board of Directors Franklin Council on Aging, Inc. Winnsboro, Louisiana

I have audited, in accordance with the auditing standards generally accepted in the United States of America and the standards applicable to financial audits contained in *Government Auditing Standards* issued by the Comptroller General of the United States, the financial statements of the governmental activities, each major fund and the aggregate remaining fund information of the Franklin Council on Aging, Inc. as of and for the year ended June 30, 2021, and the related notes to the financial statements, which collectively comprise the Franklin Council on Aging Inc.'s basic financial statements and have issued my report thereon dated October 14, 2021.

Internal Control Over Financial Reporting

In planning and performing my audit of the financial statements, I considered the Franklin Council on Aging, Inc.'s internal control over financial reporting (internal control) to determine the audit procedures that are appropriate in the circumstances for the purpose of expressing my opinions on the financial statements, but not for the purpose of expressing an opinion on the effectiveness of the Franklin Council on Aging, Inc.'s internal control. Accordingly, I do not express an opinion on the effectiveness of the Franklin Council on Aging, Inc.'s internal control.

A deficiency in internal control exists when the design or operation of a control does not allow management or employees, in the normal course of performing their assigned functions, to prevent, or detect and correct misstatements on a timely basis. A material weakness is a deficiency, or combination of deficiencies, in internal control such that there is a reasonable possibility that a material misstatement of the Council's financial statements will not be prevented, or detected and corrected on a timely basis. A significant deficiency is deficiency, or a combination of deficiencies, in internal control that is less severe than a material weakness, yet important enough to merit attention by those charged with governance.

My consideration of internal control over financial reporting was for the limited purpose described in the first paragraph of this section and was not designed to identify all deficiencies in internal control over financial reporting that might be material weaknesses or significant deficiencies. Given these limitations, during my audit I did not identify any deficiencies in internal control that I consider to be material weaknesses. However, material weaknesses may exist that have not been identified.

To the Board of Directors Franklin Council on Aging, Inc. Page 2

Compliance and Other Matters

As part of obtaining reasonable assurance about whether the Council's financial statements are free of material misstatement, I performed tests of its compliance with certain provisions of laws, regulations, contracts, and grant agreements, noncompliance with which could have a direct and material effect on the determination of financial statement amounts. However, providing an opinion on compliance with those provisions was not an objective of my audit, and accordingly, I do not express such an opinion. The results of my tests disclosed an instance of noncompliance or other matters that are required to be reported under *Government Auditing Standards* and which is described in the accompanying schedule of findings and questioned costs as item 2021-1.

Franklin Council on Aging's Response to Finding

Franklin Council on Aging's response to the finding in our audit is described in the accompanying schedule of findings and questioned costs. The Council's response was not subjected to the auditing procedures applied in the audit of the financial statements and, accordingly, I express no opinion on it.

Purpose of this Report

The purpose of this report is solely to describe the scope of my testing of internal control and compliance and the results of that testing, and not to provide an opinion on the effectiveness of the entity's internal control or on compliance. This report is an integral part of an audit performed in accordance with *Government Auditing Standards* in considering the Council's internal control and compliance. Accordingly, this communication is not suitable for any other purpose. The purpose of this report is for the information of management, the Governor's Office of Elderly Affairs and the Legislative Auditor and is not intended to be or should not be used by anyone other than these specified parties. Under Louisiana Revised Statute 24:513, this report is to be distributed by the Legislative Auditor as a public document.

Davil M. Hartl. CPA (APAC)

West Monroe, Louisiana October 14, 2021

FRANKLIN COUNCIL ON AGING, INC SCHEDULE OF FINDINGS AND QUESTIONED COSTS FOR THE YEAR ENDED JUNE 30, 2021

To the Board of Directors Franklin Council on Aging, Inc. Winnsboro, Louisiana

I have audited the financial statements of the Franklin Council on Aging, Inc. as of and for the year ended June 30, 2021, and have my report thereon dated October 14, 2021. I conducted my audit in accordance with auditing standards generally accepted in the United States of America and the standards applicable to financial audits contained in *Government Auditing Standards*, issued by the Comptroller General of the United States. My audit of the financial statements as of June 30, 2021, resulted in an unqualified opinion.

Section I- Summary of Auditor's Results

A.	Report on Internal Control and Compliance Material to the Financial Statements								
	Internal Control Material Weakness Significant Deficiencies not considered to be Material Weaknesses	yes <u>_X_</u> no _ <u> yes</u> no							
	Compliance Compliance Material to Financial Statements	yes_X no							
В.	Federal Awards								
	Material Weakness Identified Significant Deficiencies not considered to be Material Weaknesses	yesX_no yesX_no							
	Type of Opinion on Compliance For Major Programs (N Unqualified Qualified Disclaimer Adverse	No Major Programs)							
	Arc their findings required to be reported in accordance Federal Regulations Part 200, Uniform Administra Principles, and Audit Requirements for Federal Awar N/A	tive Requirements, Cos.							
C.	Identification of Major Programs: N/A								
	Name of Federal Program (or cluster) CFDA Number(s)								
	Dollar threshold used to distinguish between Type A an	d Type B Programs. N/A							
	Is the auditee a "low-risk" auditee, as defined by the Un	iform Guidance? N/A							

FRANKLIN COUNCIL ON AGING, INC SCHEDULE OF FINDINGS AND QUESTIONED COSTS FOR THE YEAR ENDED JUNE 30, 2021

Section II- Financial Statement Findings

2021-1 Bank Deposits Undercollateralized

Condition:

At June 30, 2021, one of the financial institutions that the Council keeps funds on deposit, let the amount of pledged securities lapse that were insuring the deposits on hand above the FDIC limit of \$250,000. The bank recognized this lapse subsequent to year end and pledged the proper amount of securities to cover the funds.

Criteria:

Louisiana Revised Statute 39:1225 requires each government to insure its cash balances from loss against custodial credit risk. A certain amount of a government's eash is insured from custodial credit risk through FDIC insurance. Often, however, a government's eash balances exceed the amount covered by FDIC insurance. When that occurs, state law requires that the government have an agreement with the bank for the bank to insure these excess balances from loss by pledging securities as collateral equal to or exceeding the amount of the excess balances. The bank may hold these securities themselves or give them to a third party to hold for them. If the bank fails, state law requires the financial institution holding these securities to advertise and sell the pledged securities within ten days of being notified by the government that the bank has failed to pay deposited funds upon request.

Recommendation:

I recommend that the Council check their pledged security statement every month so any shortfall in pledged securities can be adjusted immediately.

Response:

The Council has already discussed this issue with our bank and we are assured that they will do their best to not let this happen again in the future.

Section III- Federal Award Findings and Question Costs- N/A

FRANKLIN COUNCIL ON AGING, INC. SCHEDULE OF PRIOR YEAR FINDINGS FOR THE YEAR ENDED JUNE 30, 2021

Section I- Internal Control and Compliance Material to the Financial Statements

No matters were reported.

Section II- <u>Internal Control and Compliance Material to Federal Awards</u>

This section is not applicable for this entity.

Section III- Management Letter

No management letter was issued.

FRANKLIN COUNCIL ON AGING, INC. SCHEDULE OF COMPENSATION, BENEFITS AND OTHER PAYMENTS TO AGENCY HEAD OR CHIEF EXECUTIVE OFFICER FOR THE YEAR ENDED JUNE 30, 2021

	Di	ecutive rector hompson
Purpose		
Salary	\$	55,845
Reimbursements		55,845 4,943
Total	\$	60,788