Financial Statement

Terrebonne Council on Aging, Inc. Houma, Louisiana

June 30, 2024





Financial Statement

Terrebonne Council on Aging, Inc. Houma, Louisiana

June 30, 2024

TABLE OF CONTENTS

Terrebonne Council on Aging, Inc. Houma, Louisiana

June 30, 2024

	<u>Exhibits</u>	Page Numbers
Principal Officials		
Financial Section		
Independent Auditor's Report		1 - 4
Management's Discussion and Analysis		5 - 12
Basic Financial Statements:		
Government-Wide Financial Statements:		
Statement of Net Position	A	13
Statement of Activities	В	14
Fund Financial Statements:		
Fund Balance Sheet - Governmental Funds	C	15
Reconciliation of the Governmental Funds Balance Sheet to the Statement of Net Position	D	16
Statement of Revenues, Expenditures, and Changes in Fund Balances - Governmental Funds	E	17
Reconciliation of the Statement of Revenues, Expenditures, and Changes in Fund Balances of Governmental Funds	r	10
to the Statement of Activities	F	18
Notes to Financial Statements	G	19 - 50

TABLE OF CONTENTS (Continued)

	<u>Exhibits</u>	Page <u>Numbers</u>
Required Supplementary Information Section		
Budgetary Comparison Schedule - General Fund	Н	51
Budgetary Comparison Schedule - Title III B - Supportive Services Fund	I	52
Budgetary Comparison Schedule - Title III C-2 - Home Delivered Meals Fund	J	53
Budgetary Comparison Schedule - Rural Transportation Fund	K	54
Note to Required Supplementary Information Budgetary Reporting	L	55 - 56
Schedule of Changes in the Council's Total OPEB Liability and Related Ratios	M	57
Supplementary Information Section	Schedules	
Balance Sheet - Governmental Fund - General Fund Programs	1	58
Statement of Revenues, Expenditures, and Changes in Fund Balance - Governmental Fund - General Fund Programs	2	59
Combining Balance Sheet - Nonmajor Governmental Funds	3	60 - 61
Combining Statement of Revenues, Expenditures, and Changes in Fund Balances - Nonmajor Governmental Funds	4	62 - 63
Schedule of Compensation, Benefits, and Other Payments		
to Agency Head or Chief Executive Officer	5	64
to Agency Head or Chief Executive Officer Comparative Statement of Capital Assets and Changes in Capital Assets	5	64 65

TABLE OF CONTENTS (Continued)

	Schedules	Page Numbers
	~~~~~~~~	1 (1) 1 1 1 1 1 1 1 1 1
Special Reports of Certified Public Accountants		
Independent Auditor's Report on Internal Control Over Financial Reporting and on Compliance and Other Matters Based on an Audit of Financial Statements Performed in Accordance with Government Auditing Standards		68 - 69
Independent Auditor's Report on Compliance for Each Major Program and on Internal Control Over Compliance Required by the Uniform Guidance		70 - 72
Schedule of Expenditures of Federal Awards	8	73 - 74
Notes to Schedule of Expenditures of Federal Awards		75
Schedule of Findings and Questioned Costs		76 - 77
Reports by Management		
Schedule of Prior Year Findings and Questioned Costs		78
Management's Corrective Action Plan		79
Statewide Agreed-Upon Procedures		
Independent Accountant's Report on Applying Agreed-Upon Procedures		80 - 81
Schedule of Procedures and Associated Findings of the Statewide Agreed-Upon Procedures	9	82 - 98

PRINCIPAL OFFICIALS

Terrebonne Council on Aging, Inc.

Houma, Louisiana

June 30, 2024

BOARD OF DIRECTORS

	Term
	<u>Expiration Date</u>
Michael Boquet, Chairman	December 31, 2024
Jerome Boykin, Vice Chairman	December 31, 2024
Carla Chaisson, Secretary	December 31, 2024
Melvin Malbrough, Treasurer	December 31, 2026
Larry Daigle	December 31, 2025
Cyrus J. Pitre	December 31, 2026
Kurt Charpentier	December 31, 2026
Roland Aucoin	December 31, 2024
Dave Kane	December 31, 2025
Jean LeBoeuf	December 31, 2025
John Silver	December 31, 2026





INDEPENDENT AUDITOR'S REPORT

To the Board of Directors,

Terrebonne Council on Aging, Inc.,

Houma, Louisiana.

Opinions

We have audited the accompanying financial statements of the governmental activities and General Fund of Terrebonne Council on Aging, Inc. (the "Council"), a component unit of the Terrebonne Parish Consolidated Government, State of Louisiana, as of and for the year ended June 30, 2024, and the related notes to the financial statements, which collectively comprise the Council's basic financial statements as listed in the table of contents.

In our opinion, the financial statements referred to above present fairly, in all material respects, the respective financial position of the governmental activities, the discretely presented component unit, and the General Fund of the Council as of June 30, 2024 and the respective changes in net position for the year then ended in accordance with accounting principles generally accepted in the United States of America.

Basis for Opinions

We conducted our audit in accordance with auditing standards generally accepted in the United States of America and the standards applicable to financial audits contained in *Government Auditing Standards*, issued by the Comptroller General of the United States. Our responsibilities under those standards are further described in the Auditor's Responsibilities for the Audit of the Financial Statements section of our report. We are required to be independent of the Council and to meet our other ethical responsibilities, in accordance with the relevant ethical requirements related to our audit. We believe that the audit evidence we have obtained is sufficient and appropriate to provide a basis for our audit opinions.

Responsibilities of Management for the Financial Statements

Management is responsible for the preparation and fair presentation of the financial statements in accordance with accounting principles generally accepted in the United States of America, and for the design, implementation, and maintenance of internal control relevant to the preparation and fair presentation of the financial statements that are free from material misstatement, whether due to fraud or error.

In preparing the financial statements, management is required to evaluate whether there are conditions or events considered in the aggregate, that raise substantial doubt about the Council's ability to continue as a going concern for the twelve months beyond the financial statement date, including any currently know information that may raise substantial doubt shortly thereafter.

Auditor's Responsibilities for the Audit of the Financial Statements

Our objectives are to obtain reasonable assurance about whether the financial statements as a whole are free from material misstatement, whether due to fraud or error, and to issue an auditor's report that includes our opinion. Reasonable assurance is a high level of assurance but is not absolute assurance and therefore is not a guarantee that an audit conducted in accordance with generally accepted auditing standards and *Government Auditing Standards* will always detect a material misstatement when it exists. The risk of not detecting a material misstatement resulting from fraud is higher than for one resulting from error, as fraud may involve collusion, forgery, intentional omissions, misrepresentations, or the override of internal control. Misstatements are considered material if there is a substantial likelihood that, individually or in the aggregate, they would influence the judgment made by a reasonable user based on the financial statements.

In performing an audit in accordance with generally accepted auditing standards and Government Auditing Standards, we:

- Exercise professional judgment and maintain professional skepticism throughout the audit.
- Identify and assess the risks of material misstatement of the financial statements, whether due to fraud or error, and design and perform audit procedures responsive to those risks. Such procedures include examining, on a test basis, evidence regarding the amounts and disclosures in the financial statements.
- Obtain an understanding of internal control relevant to the audit in order to design audit procedures that are appropriate in the circumstances, but not for the purpose of expressing an opinion on the effectiveness of the Council's internal control. Accordingly, no such opinion is expressed.
- Evaluate the appropriateness of accounting policies used and the reasonableness of significant accounting estimates made by management, as well as evaluate the overall presentation of the financial statements.
- Conclude whether, in our judgment, there are conditions or events, considered in the aggregate, that raise substantial doubt about the Council's ability to continue as a going concern for a reasonable period of time.

We are required to communicate with those charged with governance regarding, among other matters, the planned scope and timing of the audit, significant audit findings, and certain internal control related matters that we identified during the audit.

Required Supplementary Information

Accounting principles generally accepted in the United States of American require that Management's Discussion and Analysis, Budgetary Comparison Schedules and the Schedule of Changes in the Council's Total OPEB Liability and Related Ratios on pages 5 through 12, 51 through 57, respectively, be presented to supplement the basic financial statements. Such information is the responsibility of management and, although not a part of the basic financial statements, is required by the Governmental Accounting Standards Board who considers it to be an economic, or historical context. We have applied certain limited procedures to the required supplementary information in accordance with auditing standards generally accepted in the United States of America, which consisted of inquires of management about the methods of preparing the information and comparing the information for consistency with management's responses to our inquiries, the basic financial statements, and other knowledge we obtained during our audit of the basic financial statements. We do not express an opinion or provide any assurance on the information because the limited procedures do not provide us with sufficient evidence to express an opinion or provide any assurance.

Supplementary Information

Our audit was conducted for the purpose of forming opinions on the financial statements that collectively comprise the Council's basic financial statements. The accompanying supplementary information on pages 58 through 67 is presented for purposes of additional analysis and is not a required part of the financial statements. The accompanying Schedule of Expenditures of Federal Awards, Schedule 8, is presented for the purposes of additional analysis as required by the U.S. Code of Federal Regulations Part 200, Uniform Administrative Requirements, Cost Principles, and Audit Requirements for Federal Awards (Uniform Guidance) and is also not a required part of the basic financial statements. The accompanying financial information listed in the supplementary information section, except for the information contained in Schedule 7, and the Schedule of Expenditures of Federal Awards, are the responsibility of management and was derived from and relates directly to the underlying accounting and other records used to prepare the basic financial statements. This information has been subjected to the auditing procedures applied in the audit of the basic financial statements and certain additional procedures, including comparing and reconciling such information directly to the underlying accounting and other records used to prepare the financial statements or to the basic financial statements themselves, and other additional procedures in accordance with auditing standards generally accepted in the United States of America. In our opinion, the information is fairly stated in all material respects in relation to the basic financial statements as a whole.

The listing of Principal Officials and the accompanying Schedule 7, Units of Service, has not been subjected to the auditing procedures applied in the audit of the basic financial statements and, accordingly, we do not express an opinion or provide assurance on it.

Other Reporting Required by Government Auditing Standards

In accordance with *Government Auditing Standards*, we have also issued our report dated December 19, 2024 on our consideration of Terrebonne Council on Aging, Inc.'s internal control over financial reporting and our tests of its compliance with certain provisions of laws, regulations, contracts and grants agreements and other matters. The purpose of that report is to describe the scope of our testing of internal control over financial reporting and compliance and the results of that testing, and not to provide an opinion on the effectiveness of the Council's internal control over financial reporting or on compliance. That report is an integral part of an audit performed in accordance with *Government Auditing Standards* in considering the Council's internal control over financial reporting and compliance.

Certified Public Accountants.

Bourgeois Bennett, L.L.C.

Houma, Louisiana, December 19, 2024.

MANAGEMENT'S DISCUSSION AND ANALYSIS

Terrebonne Council on Aging, Inc.

Houma, Louisiana

June 30, 2024

Management's Discussion and Analysis of the Terrebonne Council on Aging, Inc.'s (the "Council") financial performance presents a narrative overview and analysis of the Council's financial activities for the year ended June 30, 2024. This document focuses on the current year's activities, resulting changes, and currently known facts. Please read this document in conjunction with the basic financial statements, which follow this section.

FINANCIAL HIGHLIGHTS

The Council's assets exceeded its liabilities at the close of fiscal year 2024 by \$18,566,351 (net position), which represents a 2.67% increase from last fiscal year.

The Council's revenue increased \$3,864,806 (or 64.59%) primarily as a result of increases in funding related to grants and contributions from the Terrebonne Parish Consolidated Government.

The Council's expenses increased by \$1,573,624 (or 20.19%) due to increases in personal services, other costs, and capital expenditures.

OVERVIEW OF THE FINANCIAL STATEMENTS

This discussion and analysis is intended to serve as an introduction to the Council's basic financial statements. The Council's annual report consists of five parts: (1) management's discussion and analysis (this section), (2) basic financial statements, (3) required supplementary information, (4) the optional section that presents combining statements for the General Fund and non-major governmental funds and other supplementary information, and (5) various governmental compliance reports and schedules by certified public accountants and management.

The basic financial statements include two kinds of statements that present different views of the Council:

OVERVIEW OF THE FINANCIAL STATEMENTS (Continued)

Government-Wide Financial Statements

The government-wide financial statements (Exhibits A and B) are designed to provide readers with a broad overview of the Council's finances, in a manner similar to a private sector business. The Statement of Net Position presents information on all of the Council's assets, and liabilities with the difference reported as net position. Over time, increases or decreases in net position may serve as a useful indicator of whether the financial position of the Council is improving or deteriorating. The Statement of Activities presents information showing how the Council's net position changed during each fiscal year. All changes in net position are reported as soon as the underlying event giving rise to the change occurs regardless of the timing of related cash flows. Thus, revenues and expenses are reported in this statement for some items that will only result in cash flows in future fiscal periods. The governmental activity of the Council is health and welfare, which is comprised of various programs for senior citizens that include various supportive services, nutritional services, utility assistance, and respite.

Fund Financial Statements

A fund is a grouping of related accounts that is used to maintain control over resources that have been segregated for specific activities or objectives. All of the funds of the Council are governmental funds.

Governmental Funds

Governmental funds are used to account for essentially the same functions reported as governmental activities in the government-wide financial statements. However, unlike the government-wide financial statements, governmental fund financial statements focus on near-term inflows and outflows of spendable resources, as well as on balances of spendable resources available at the end of the fiscal year. Because the focus of governmental funds is narrower than that of the government-wide financial statements, it is useful to compare the information presented for governmental funds with similar information presented for governmental activities in the government-wide financial statements. Both the Governmental Fund Balance Sheet and the Governmental Fund Statement of Revenues, Expenditures, and Changes in Fund Balances provide a reconciliation to facilitate this comparison between governmental funds and governmental activities (Exhibits D and F).

The Council has presented the General Fund, Title III B - Supportive Services Fund, Title III C-2 - Home Delivered Meals Fund and Rural Transportation Fund as major funds (Exhibits C and E). All non-major governmental funds are presented in one column, titled other governmental funds. Combining financial statements of the non-major funds can be found in the combining fund statements that follow the basic financial statements (Schedules 3 and 4).

OVERVIEW OF THE FINANCIAL STATEMENTS (Continued)

Notes to the Financial Statements

The notes provide additional information that is essential to a full understanding of the data provided in the government-wide and fund financial statements. The notes to the financial statements can be found in Exhibit G of this report.

Other Information

In addition to the basic financial statements and accompanying notes, this report also presents certain required supplementary information that further explains and supports the information in the financial statements. The Governmental Accounting Standards Board (GASB) Statement No. 34 requires budgetary comparison schedules for the General Fund and each major special revenue fund that has a legally adopted budget (GASB Required Supplementary Information: Exhibits H, I, J, and K). GASB Statement No. 75 requires a schedule of changes in the Council's total OPEB liability (Exhibit M).

The Council has a section of supplementary information. The Governor's Office of Elderly Affairs (GOEA) has required the Council to present combining statements that provide details about non-major governmental funds and details about capital assets and the changes in capital assets. This information will be used by GOEA to verify the accuracy of information submitted to them during the year and to help monitor certain compliance requirements set forth in the grants that it has with the Council (Schedules 3, 4, and 6). GOEA also requires the Council to present combining schedules of its General Fund Programs (Schedules 1 and 2), and a comparative schedule of Units of Service (Schedule 7). Louisiana state law requires the Schedule of Compensation Benefits, and Other Payments to Agency Head or Chief Executive Officer, (Schedule 5).

The Uniform Guidance requires a Schedule of Expenditures of Federal Awards (Schedule 8). This schedule presents required information about the Council's federally funded programs in a manner that can facilitate financial and compliance analysis by the agencies that have granted Federal money to the Council.

GOVERNMENT-WIDE FINANCIAL ANALYSIS

As noted earlier, net position may serve over time as a useful indicator of the Council's financial position. As of June 30, 2024, assets exceeded liabilities by \$18,566,351. A large portion of the Council's net position (53.56%) reflects its investment in capital assets (e.g., land; intangible assets; buildings and leasehold improvements; office furniture, fixtures and equipment; vehicles, machinery and equipment). Consequently, these assets are not available for future spending.

GOVERNMENT-WIDE FINANCIAL ANALYSIS (Continued)

Condensed Statements of Net Position

	June 30,					Dollar	
		2024		2023		Change	
Current and other assets	\$	8,365,057	\$	8,380,524	\$	(15,467)	
Capital assets		9,943,764		9,236,632		707,132	
Other long term assets		5,500,000		5,500,000		-	
Deferred outflow of resources		763,746		1,119,074		(355,328)	
Total assets and deferred outflows of resources		24,572,567		24,236,230		336,337	
Long-term liabilities outstanding		3,657,885		3,521,425		136,460	
Other liabilities		1,403,171		1,398,757		4,414	
Deferred inflows of resources		945,160		1,231,680		(286,520)	
Total liabilities and deferred inflows of resources		6,006,216		6,151,862		(145,646)	
Net position:							
Net investment in capital assets		9,943,764		9,236,632		707,132	
Unrestricted		8,622,587		8,847,736		(225,149)	
Total net position	\$	18,566,351	\$	18,084,368	\$	481,983	

Capital assets increased due to the purchase of a facility in Montegut, the completion of various facility improvement projects, purchase of new vans, and various machinery and equipment. The Council experienced fluctuations in deferred outflows of resources, \$355,328, and deferred inflows of resources, \$286,520 as a result of changes in actuarial valuations related to GASB Statement No. 75, "Accounting and Financial Reporting by Employers for Postemployment Benefits other than Pension". Total OPEB liability as of June 30, 2024 was \$3,530,589 which was an increase of \$105,003 from fiscal year 2023.

Governmental Activities

Governmental activities increased the Council's net position by \$481,983. Key elements of the increase are as follows:

GOVERNMENT-WIDE FINANCIAL ANALYSIS (Continued)

Governmental Activities (Continued)

Condensed Changes in Net Position

				Total
	June	20,	Dollar	Percent
	2024	2023	Change	Change
Revenues:				
Program revenues:				
Charges for services	\$ 64,096	\$ 129,949	\$ (65,853)	-50.68%
Operating grants and contributions	1,583,839	1,709,852	(126,013)	-7.37%
Capital grants and contributions	358,086	-	358,086	100.00%
General revenues:				
Grants and contributions not				
restricted to specific programs	7,402,134	3,915,832	3,486,302	89.03%
Unrestricted investment earnings	395,914	84,539	311,375	368.32%
Insurance proceeds	-	143,731	(143,731)	-100.00%
Gain on sale of assets	10,091	-	10,091	100.00%
Miscellaneous	34,594	45	34,549	76775.56%
Total revenues	9,848,754	5,983,948	3,864,806	64.59%
Expenses:				
Health and welfare	9,366,771	7,793,147	1,573,624	20.19%
Increase (decrease) in net position	481,983	(1,809,199)	2,291,182	-126.64%
Net position, beginning of year	18,084,368	19,893,567	(1,809,199)	-9.09%
. , , , , ,	, , ,			
Net position end of year	\$18,566,351	\$18,084,368	\$ 481,983	2.67%

Overall, revenues increased by approximately \$3,865,000. Capital grants and contributions increased \$358,086 due to vans being received from the Department of Transportation during fiscal year 2024 and none during the fiscal year 2023. Grants and contributions not restricted to specific programs increased \$3,486,302 due to an increased budget approved between the Council and Terrebonne Parish Consolidated Government (the "Parish") in accordance with the Cooperative Endeavor Agreement dated June 14, 2021.

Program expenses increased by approximately \$1,574,000. Salaries increased \$586,853 as a result of pay increases throughout the year and other costs increases \$703,669 due to increases in services offered and clients served.

FINANCIAL ANALYSIS OF THE GOVERNMENT'S FUNDS

As noted earlier, the Council uses fund accounting to ensure and demonstrate compliance with finance-related legal requirements.

FINANCIAL ANALYSIS OF THE GOVERNMENT'S FUNDS (Continued)

Governmental Funds

The focus of the Council's governmental funds is to provide information on near-term inflows, outflows, and balances of spendable resources. Such information is useful in assessing the Council's financing requirements. In particular, fund balance may serve as a useful measure of the Council's net resources available for spending at the end of the fiscal year. As of the end of the current fiscal year, the Council's governmental funds reported combined ending fund balances of \$6,961,886, a decrease of \$19,881 in comparison with the prior year. The Council's total General Fund balance decreased by \$12,470 during the current fiscal year, and the combined decrease in fund balance for all other governmental funds was \$7,411. The unassigned fund balance component of the General Fund was \$270,225 (Exhibit C) and is available for spending at the Council's discretion. The remainder of the General Fund's fund balance of \$6,509,388 is comprised of \$183,691 of non-spendable resources, \$2,150,000 of committed resources and \$4,175,697 of assigned resources. The \$182,273 fund balance of all other governmental funds is assigned to special projects.

Budgetary Highlights

The budget was amended once during the year. The primary reason for amending the budget was to prevent compliance violations under the Council's grants from GOEA due to unanticipated changes in revenue and expenditures. The major differences between the original General Fund budget and the final amended budget were as follows:

Revenues

- Intergovernmental revenues decreased by \$135,000 to reflect anticipated funding to be received from the Parish.
- Interest revenues increased by \$50,000 to reflect the anticipated increase in revenue to be received from an increase in interest rates.

Expenditures

- Salaries and fringe benefits increased \$192,657 and \$40,879 respectively to reflect anticipated increases in salaries as a result of pay adjustments during the fiscal year.
- Operating services increased \$240,202 to reflect the anticipated increase in services offered by the Council and the number of clients served.
- Capital outlay decreased \$305,000 to reflect anticipated reduced spending on capital expenditures.

The major differences in the original and final budgets of other major funds include:

• Title III B Supportive Services revenues were increased by \$225,078 and expenditures were decreased by \$228,010 primarily due to the increases in intergovernmental funds received and decreases in salaries allocated to this program.

FINANCIAL ANALYSIS OF THE GOVERNMENT'S FUNDS (Continued)

Budgetary Highlights (Continued)

- Title III C Home Delivered Meals Fund revenues were increased by \$129,395 to reflect an increase in intergovernmental revenue and expenditures increased by \$18,360 to reflect an increase in services and costs.
- Rural Transportation Fund decreased total revenue and total expenditures by \$119,010 and \$166,980, respectively due to a decrease in reimbursement rate from the grant program.

Required supplementary information budgetary comparison schedules were prepared for the General Fund and each major special revenue fund (Exhibits H, I, J, and K).

CAPITAL ASSETS

Capital Assets

The Council's investment in capital assets for its governmental activities as of June 30, 2024, amounts to \$9,943,764 (net of accumulated depreciation). This investment in capital assets includes land; intangible assets; buildings and leasehold improvements; office furniture, fixtures and equipment; and vehicles, machinery and equipment.

	2024	2023
Land	\$ 1,694,456	\$ 1,694,456
	6,899,244	6,798,305
Buildings and leasehold improvements	, ,	, ,
Office furniture, fixtures, and equipment	293,806	263,087
Vehicles, machinery, and equipment	1,056,258	480,784
Totals	\$ 9,943,764	\$ 9,236,632

Major capital asset events during the current fiscal year included the following:

- Purchase of new facility in Montegut.
- Building improvements to various facilities.
- Purchase of new vans.
- Purchase of various computer equipment.

Additional information on the Council's capital assets can be found in Note 7, Exhibit G of this report.

ECONOMIC FACTORS AND NEXT YEAR'S BUDGET AND RATES

The Council receives most of its funding from Federal and State agencies and a grant of local ad valorem taxes. Because of this, the source of income for the Council is rather steady. However some of the Council's grants and contracts are contingent upon the level of service provided by the Council, and therefore, revenues from grants may vary from year to year. The GOEA has approved the Council's budget for fiscal year ending June 30, 2025. The Board of Directors considered the following factors and indicators when setting next year's budget. These factors and indicators include:

- Consideration of funding to be received from GOEA.
- Grants of ad valorem tax proceeds budgeted represents the estimated amount of the November 2024 assessment, which the Council will receive, for the most part, in the first quarter of 2025.
- Interest revenues have been budgeted with anticipation of an increase in interest rates.
- Salaries and benefits are based on the number of employees needed to perform necessary services and the related benefits and any related cost of living adjustments.
- Services the Council will provide along with estimated service cost.
- Estimate of operating supplies needed to perform necessary services.
- Detail plan of equipment needed to be purchased.
- Detail plan of capital projects required to provide services.

REQUESTS FOR INFORMATION

This financial report is designed to provide a general overview of the Council's finances for all those with an interest in the Council's finances. Questions concerning any of the information provided in this report or requests for additional financial information should be addressed to Board of Directors of the Terrebonne Council on Aging, Inc., 955 W. Tunnel Blvd., Houma, LA 70360.

STATEMENT OF NET POSITION

Terrebonne Council on Aging, Inc. Houma, Louisiana

June 30, 2024

	Primary Government	Component Unit
Assets Cash Investments Contracts receivable Other receivable Other current assets Advances to component unit Restricted deposits Capital assets: Non-depreciable Depreciable, net of accumulated depreciation Other long-term assets	\$ 4,440,202 3,610,897 111,030 19,237 - 183,691 - 1,694,456 8,249,308 5,500,000	\$ 247,273
Total assets Deferred Outflow of Resources	23,808,821	5,144,233
Total assets and deferred outflows of resources	24,572,567	
Liabilities Accounts payable and accrued expenses Advances from funding agencies Non-current liabilities - due in more than one year	1,403,171 - 3,657,885	1,358,439 50,673
Total liabilities	5,061,056	1,409,112
Deferred Inflows of Resources Total liabilities and deferred inflows of resources	945,160 6,006,216	
Net Position Net investment in capital assets Restricted for - other purposes Unrestricted Total net position	9,943,764 - 8,622,587 \$ 18,566,351	2,575,540 1,159,581 \$ 3,735,121
Town net position	ψ 10,500,551	Ψ 5,155,121

See notes to financial statements.

STATEMENT OF ACTIVITIES

Terrebonne Council on Aging, Inc.

Houma, Louisiana

For the year ended June 30, 2024

				Program Reven	nues	Net (Expense) Revenue and Changes in Net Assets	Component Unit
			Charges	Operating	Capital	Total	
Functions/Programs	Direct Expenses	Indirect Expenses	For Services	Grants and Contributions	Grants and Contributions	Governmental Activities	
Governmental activities:							
Health, welfare, and social services: Supportive services:							
Personal care	\$ 261,240	\$ -	\$ -	\$ 100	\$ -	\$ (261,140)	
Other services	1,631	1,388	-	-	-	(3,019)	
Homemaker	339,855	552,580	-	226,244	-	(666,191)	
Information and assistance	419,769	49,233	-	66,848	-	(402,154)	
Legal assistance	· -	-	-	-	-	-	
Material aid	269,905	27,614	-	10,000	-	(287,519)	
Outreach	57,499	-	-	-	-	(57,499)	
Transportation	1,580,745	118,534	-	314,453	358,086	(1,026,740)	
Wellness	248,679	10,376	-	10,250	_	(248,805)	
Recreation	199,149	-	-	25,077	-	(174,072)	
Nutrition services:							
Congregate meals	759,286	261,874	8	199,728	-	(821,424)	
Home delivered meals	2,178,078	631,241	-	290,000	-	(2,519,319)	
Elderly housing	86,785	45,930	64,088	-	-	(68,627)	
Utility assistance	140,784	-	-	1,375	-	(139,409)	
Respite	449,676	-	-	-	-	(449,676)	
Medication management	27,191	-	-	75,887	-	48,696	
Medicare improvement MIPP	2,237	2,082	-	27,990	-	23,671	
Administration	2,344,262	(1,700,852)		335,887		(307,523)	
Total governmental activities	\$ 9,366,771	\$ -	\$64,096	\$ 1,583,839	\$ 358,086	(7,360,750)	
Component unit:							
Elderly housing	\$ 576,016				\$ 3,136,909		\$ 2,560,893
General revenues: Grants and contributions not restricted to Unrestricted investment earnings Gain of sale of assets Miscellaneous	specific programs					7,402,134 395,914 10,091 34,594	
Total general revenues						7,842,733	
Change in net position						481,983	2,560,893
Net position:						101,703	2,200,023
Net position: Beginning of year						18,084,368	1,174,228
End of year						\$ 18,566,351	\$ 3,735,121
See notes to financial statements.							

FUND BALANCE SHEET -GOVERNMENTAL FUNDS

Terrebonne Council on Aging, Inc.

Houma, Louisiana

June 30, 2024

	General Fund	Title III B - Supportive Services Fund	Title III C-2 - Home Delivered Meals Fund	Rural Transportation Fund	Other Governmental Funds	Total Governmental Funds
Assets						
Cash	\$ 4,435,912	\$ -	\$ -	\$ -	\$ 4,290	\$ 4,440,202
Investments	3,610,897	- -	· -	-	-	3,610,897
Contracts receivable	-	_	-	75,929	35,101	111,030
Other receivables	1,262	_	-	· -	17,975	19,237
Due from other funds	63,427	96,517	76,266	-	160,612	396,822
Advances to component unit	183,691					183,691
Total assets	\$ 8,295,189	\$ 96,517	\$ 76,266	\$ 75,929	\$ 217,978	\$ 8,761,879
Liabilities						
Accounts payable and accrued expenditures	\$ 1,182,181	\$ 96,517	\$ 76,266	\$ 12,502	\$ 35,705	\$ 1,403,171
Due to other funds	333,395	-	-	63,427	-	396,822
Total liabilities	1,515,576	96,517	76,266	75,929	35,705	1,799,993
Total natimics	1,313,370	70,517	70,200	13,727	33,703	1,777,773
Fund Balances						
Nonspendable:	102 (01					102 (01
Advances to component unit	183,691	-	-	-	-	183,691
Committed:	150.000					150.000
Litigation	150,000	-	-	-	-	150,000
St. George Property Development	2,000,000	-	-	-	-	2,000,000
Assigned: Retiree health insurance	2 520 590					2 520 590
	3,530,589 491,682	-	-	-	-	3,530,589 491,682
Subsequent year's expenditures	127,296	-	-	-	-	127,296
Compensated absences Special projects	26,130	-	-	-	182,273	208,403
1 1 5	270,225	-	-	-	162,273	270,225
Unassigned	270,223					270,223
Total fund balances	6,779,613				182,273	6,961,886
Total liabilities, deferred inflow						
of resources and fund balances	\$ 8,295,189	\$ 96,517	\$ 76,266	\$ 75,929	\$ 217,978	\$ 8,761,879

See notes to financial statements.

RECONCILIATION OF THE GOVERNMENTAL FUNDS BALANCE SHEET TO THE STATEMENT OF NET POSITION

Terrebonne Council on Aging, Inc.

Houma, Louisiana

June 30, 2024

Fund Balances - Governmental Funds		\$ 6,961,886
Amounts reported for governmental activities in the Statement of Net Position are different because:		
Capital assets and other long-term assets used in governmental activities are not financial resources and, therefore, are not reported in the governmental funds:		
Governmental capital assets Less accumulated depreciation	\$ 15,088,357 (5,144,593)	9,943,764
Other long-term assets		5,500,000
Deferred outflows of resources used in governmental activities are not financial resources and, therefore, are not reported in governmental funds.		763,746
Non-current liabilities are not due and payable in the current period and therefore are not reported in the funds:		
Postemployment benefit obligations Compensated absences payable	 (3,530,589) (127,296)	(3,657,885)
Deferred inflows of resources are not due and payable in the current period and, therefore, are not reported in governmental funds.		(945,160)
Net Position of Governmental Activities		\$ 18,566,351

See notes to financial statements.

$\frac{\text{STATEMENT OF REVENUES, EXPENDITURES, AND CHANGES IN FUND BALANCES}}{\text{\underline{GOVERNMENTAL FUNDS}}}$

Terrebonne Council on Aging, Inc.

Houma, Louisiana

For the year ended June 30, 2024

	General Fund	Title III B - Supportive Services Fund	Title III C-2 - Home Delivered Meals Fund	Rural Transportation Fund	Other Governmental Funds	Total Governmental Funds
Revenues						
Intergovernmental:						
State of Louisiana:				•		
Governor's Office of Elderly Affairs	\$ 100,000	\$ 393,124	\$ 328,446	\$ -	\$ 436,903	\$ 1,258,473
Department of Transportation and Development	358,086	-	-	305,333	1 275	663,419
Terrebonne Parish Consolidated Government TCOA Elderly Housing, Inc.	7,300,000 64,088	-	-	-	1,375	7,301,375 64,088
Charges for services	04,088	-	-	2,207	-	2,207
Interest income	395,914	-	_	2,207	-	395,914
Public support:	373,717	_	_	_	_	373,714
Contributions	3,202	4,159	52,476	_	32,898	92,735
Miscellaneous:	3,202	.,107	52,		32,070	,,,,,,
Program income	-	-	-	-	8,527	8,527
Other	34,612			2,854	14,459	51,925
Total revenues	8,255,902	397,283	380,922	310,394	494,162	9,838,663
Expenditures						
Current:						
Health and welfare:						
Salaries	478,002	952,962	1,112,451	339,076	613,043	3,495,534
Fringe	162,659	213,472	230,255	68,609	148,017	823,012
Travel	4,240	15,609	3,709	666	6,069	30,293
Operating services	607,965	166,694	531,153	77,952	287,322	1,671,086
Operating supplies	74,463	42,575	202,254	26,130	97,790	443,212
Other costs	670,563	794,725	526 402	-	96,801	1,562,089
Meals	1 100 425	-	526,403	-	132,056	658,459
Capital outlay	1,180,425				4,525	1,184,950
Total expenditures	3,178,317	2,186,037	2,606,225	512,433	1,385,623	9,868,635
Excess (deficiency) of revenues over expenditures	5,077,585	(1,788,754)	(2,225,303)	(202,039)	(891,461)	(29,972)
1	3,077,505	(1,700,751)	(2,223,303)	(202,037)	(0)1,101)	(25,572)
Other Financing Sources (Uses)						
Sale of surplus equipment	10,091	. =00 ==.		400.00		10,091
Operating transfers in	10,813	1,788,754	2,225,303	196,367	900,535	5,121,772
Operating transfers out	(5,110,959)				(10,813)	(5,121,772)
Total other financing sources (uses)	(5,090,055)	1,788,754	2,225,303	196,367	889,722	10,091
Net Change in Fund Balances	(12,470)	-	-	(5,672)	(1,739)	(19,881)
Fund Balances						
Beginning of year	6,792,083			5,672	184,012	6,981,767
End of year	\$ 6,779,613	\$ -	\$ -	\$ -	\$ 182,273	\$ 6,961,886
See notes to financial statements.	_	_	_	_	_	_

RECONCILIATION OF THE STATEMENT OF REVENUES, EXPENDITURES, AND CHANGES IN FUND BALANCES OF GOVERNMENTAL FUNDS TO THE STATEMENT OF ACTIVITIES

Terrebonne Council on Aging, Inc.

Houma, Louisiana

For the year ended June 30, 2024

Net Change in Fund Balances - Total Governmental Funds		\$ (19,881)
Amounts reported for governmental activities in the Statement of Activities are different because:		
Governmental funds report capital outlays as expenditures. However, in the Statement of Activities, the cost of those assets is allocated over their estimated useful lives as depreciation expense. This is the amount by which depreciation exceeded capital outlays in the current period:		
Capital outlay	\$ 1,184,950	707.00 0
Depreciation expense	(477,711)	707,239
The net effect of various miscellaneous transactions involving capital assets, such as sales, trade-ins, donations and impairments, is to decrease net position. Loss on disposition of capital assets		(107)
Some expenses reported in the Statement of Activities do not require the use of current financial resources and, therefore, are not reported as expenditures in the governmental funds.		
Increase in postemployment expenses	(173,811)	
Increase in compensated absences	(31,457)	(205,268)
Change in Net Position of Governmental Activities		\$ 481,983

See notes to financial statements.

NOTES TO FINANCIAL STATEMENTS

Terrebonne Council on Aging, Inc.

Houma, Louisiana

June 30, 2024

Note 1 - PURPOSE OF THE COUNCIL ON AGING AND SUMMARY OF SIGNIFICANT ACCOUNTING POLICIES

The accounting and reporting policies of Terrebonne Council on Aging, Inc. (the "Council") conform to accounting principles generally accepted in the United States of America (GAAP) as applicable to governmental units. The Governmental Accounting Standards Board (GASB) is the accepted standard-setting body for establishing governmental accounting and financial reporting principles. The following is a summary of certain significant accounting policies:

a) Purpose of the Council on Aging

The purpose of the Council is to collect facts and statistics and make special studies of conditions pertaining to the employment, financial status, recreation, social adjustment, mental and physical health or other conditions affecting the welfare of the aging people in Terrebonne Parish ("Terrebonne"); to keep abreast of the latest developments in these fields of activity throughout Louisiana and the United States; to interpret its findings to the citizens of Terrebonne; to provide for a mutual exchange of ideas and information on the parish and state level; to conduct public meetings to make recommendations for needed improvements and additional resources; to promote the welfare of aging people when requested to do so; to coordinate and monitor services of other local agencies serving the aging people of Terrebonne; and to assist and cooperate with the Governor's Office of Elderly Affairs (GOEA), other departments of state and local government serving the elderly; and to make recommendations relevant to the planning and delivery of services to the elderly of Terrebonne.

Specific services provided by the Council to the elderly residents of Terrebonne include providing congregate and home delivered meals, nutritional education, personal care, information and assistance, outreach, material aid, home repairs, utility assistance, homemakers, recreation, legal assistance, disease prevention, health promotion and transportation.

b) Reporting Entity

In 1964, the State of Louisiana passed Act 456 authorizing the charter of a voluntary council on aging for the welfare of the aging people in each parish of Louisiana. In 1979, the Louisiana Legislature created the GOEA (LA R.S.46:931) with the specific intention that GOEA administer and coordinate social services and programs for the elderly population of Louisiana through sixty-four parish voluntary councils on aging. However, before a council on aging can begin operations in a specific parish, its application for a charter must receive approval from GOEA pursuant to LA R.S. 46:1602. The functions of each council on aging in Louisiana must comply with the objectives of state laws and are governed by policies and regulations established by GOEA. The Council was created on April 28, 1965, under Act No. 456 of 1964. On September 10, 1975, the Council was incorporated under the provisions of Title 12, Chapter 2 of the Louisiana Revised Statutes of 1950 to operate as a quasi-public, non-profit organization.

A board of directors, consisting of 11 voluntary members, who serve three-year terms, governs the Council. Board members are elected by the general membership of the Council during its annual meeting. There can be no appointed board member at any given time.

GASB No. 14, "The Financial Reporting Entity", GASB No. 39, "Determining Whether Certain Organizations Are Component Units-an amendment of GASB Statement No. 14", and GASB No. 61, "The Financial Reporting Entity: Omnibus and amendment of GASB Statements No. 14 and No. 34" established the criterion for determining which component units should be considered part of the Council for financial reporting purposes. The basic criteria are as follows:

- 1. Legal status of the potential component unit including the right to incur its own debt, levy its own taxes and charges, expropriate property in its own name, sue and be sued, and the right to buy, sell and lease property in its own name.
- 2. Whether the governing authority appoints a majority of the board members of the potential component unit.
- 3. Fiscal interdependency between the Council and the potential component unit.
- 4. Imposition of will by the Council on the potential component unit.
- 5. Financial benefit/burden relationship between the Council and the potential component unit.

b) Reporting Entity (Continued)

The basic financial statements include the TCOA Elderly Housing, Inc. who is considered to be a component unit of the Council based upon the above criteria.

It has also been determined based upon the above criteria that the Council is a component unit of the Terrebonne Parish Consolidated Government (the "Parish") and will be included in its comprehensive financial report for the year ending December 31, 2024.

c) Basis of Presentation

The Council's basic financial statements consist of government-wide financial statements on all activities of the Council and its component unit, which are designed to report the Council as a whole entity, and fund financial statements, which report individual major governmental funds and combined nonmajor governmental funds.

Both the government-wide and fund financial statements categorize primary activities as either "governmental" or "business" type. The Council's functions and programs have all been categorized as "governmental" activities. The Council does not have any business-type activities, fiduciary funds, or any component units that are fiduciary in nature. Accordingly, the government-wide financial statements do not include any of these activities or funds.

Government-Wide Financial Statements

The government-wide financial statements include the Statement of Net Position and the Statement of Activities for all activities of the Council. As a general rule, the effect of interfund activity has been removed from these statements. The government-wide presentation focuses primarily on the sustainability of the Council as an entity and the change in aggregate financial position resulting from the activities of the fiscal period. Governmental activities of the Council generally are supported by intergovernmental revenues.

c) Basis of Presentation (Continued)

The Statement of Activities demonstrates the degree to which the direct expenses of a given function or segment is offset by program revenues. Direct expenses are those that are clearly identifiable with a specific function or segment. The Council allocates its indirect costs among various functions and programs in accordance with the Uniform Guidance. The Statement of Activities shows this allocation in a separate column labeled "indirect expenses". In addition, GOEA provides grant funds, included in operating grants and contributions, to help the Council pay for a portion of its indirect costs. As a result, total governmental activities reported by function or program contain the indirect costs in excess of the GOEA funds. Other program revenues include: (1) charges to customers or applicants who purchase, use or directly benefit from goods, services or privileges provided by a given function, and (2) grants and contributions that are restricted to meeting the operational or capital requirements of a particular function. Other items not properly included among program revenues are reported as general revenues.

Fund Financial Statements

The fund financial statements present the major funds in governmental categories and non-major funds by category or fund type summarized into a single column.

The daily accounts and operations of the Council are organized on the basis of funds and account groups, each of which is considered a separate accounting entity. The operations of each fund are accounted for with a separate set of self-balancing accounts that comprise its assets, liabilities, equity, revenues and expenditures.

Government resources are allocated to and accounted for in individual funds based upon the purpose for which they are to be spent and the means by which spending activities are controlled. The various funds of the Council are grouped into generic fund types and fund categories as follows:

Governmental Activities Presented as Governmental Funds in the Fund Financial Statements

General Fund - The General Fund is the general operating fund of the Council. It is used to account for and report all financial resources except those that are required to be accounted for and reported in another fund. The General Fund is always a major fund.

Special Revenue Funds - Special revenue funds are used to account for and report the proceeds of specific revenue sources (other than major capital projects) that are legally restricted or committed to expenditures for specified purposes. Title III B - Supportive Services Fund, Title III C-2 - Home Delivered Meals Fund and the Rural Transportation Fund are special revenue funds reported as major funds.

c) Basis of Presentation (Continued)

Governmental Activities Presented as Governmental Funds in the Fund Financial Statements (Continued)

Capital Projects Fund - A Capital Projects Fund is used to account for and report financial resources that are restricted, committed or assigned to expenditure for capital outlay including the acquisition or construction of major capital facilities. The Capital Projects Fund is reported as a nonmajor fund.

The following programs comprise the Council's General Fund:

Ad Valorem Tax Monies - Monies are derived from a 7.50 mill parish wide ad valorem tax received through grants from the Parish.

Act 735 Monies - Monies are received from GOEA as stated in the Legislative Act 735. The Council may use these funds at its discretion in any program provided the program is benefiting people who are at least 60 years old. The money received in this fund during the year was transferred to the Title III B-Supportive Services Fund to provide additional funds to pay for its program expenditures.

The following funds are the funds which comprise the Council's special revenue funds:

Title III B - Supportive Services Fund - Monies are received from GOEA which are used to provide various units of supportive social services to the elderly. Specific supportive services provided during the fiscal year are information and assistance, personal care, outreach, homemakers, recreation, transportation, legal, material aid, visiting, telephone and wellness. GOEA has established the criteria for defining a qualifying unit of service for each Title III program.

Title III C - Area Agency Administration Fund - Monies are received from GOEA and are used to account for a portion of the indirect costs of administrating the Council's programs and helps pay for the costs of administering the Council's special programs for the elderly. The amount of money is not enough to pay for all the indirect costs. As a result, the Council will allocate its indirect costs to this fund first. Once the GOEA funds are completely used, any indirect costs, in excess of the funds provided by GOEA, are distributed to other funds and programs using a formula based on the percentage each program's direct costs bear to direct costs for all programs.

c) Basis of Presentation (Continued)

Governmental Activities Presented as Governmental Funds in the Fund Financial Statements (Continued)

Title III C-1 - Congregate Meals Fund - Monies are received from GOEA and are used to provide nutritional congregate meals to the elderly at meal sites located throughout Terrebonne Parish.

Title III C-2 - Home Delivered Meals Fund - Monies are received from GOEA and are used to provide nutritional meals to homebound older persons.

Title III D - Preventive Health Fund - Monies in this fund are received from GOEA and are used for disease prevention and health promotion activities.

Title III E - National Family Caregiver Program Fund - Monies in this fund are received from GOEA and are used to provide relief to family members who are the primary caregiver to an ill and/or bedridden senior individual.

Title III C - Expanding the Public Health Fund - Monies in this fund are received from GOEA and are used to provide funding to recruit, hire and train public health workers to respond to COVID-19 and prepare for future public health challenges.

Helping Hands Fund - Donated monies are received from the utility customers of the Terrebonne Parish Consolidated Government, South Louisiana Electric Cooperation Association and Trans LA Gas Company. Donations also flow through the Louisiana Association of Councils on Aging. These monies provide home energy assistance subsidy to low-income elderly and handicap persons.

No Wrong Door Service - Monies are received from GOEA and are used to conduct and complete "No Wrong Door" surveys in the Council's jurisdiction.

Enhanced Mobility of Seniors and Individuals with Disabilities Small Urban - This program provides formula funding to states for the purpose of assisting private nonprofit groups in meeting the transportation needs of older adults and people with disabilities when the transportation service provided is unavailable, insufficient, or inappropriate to meeting these needs. The program aims to improve mobility for seniors and individuals with disabilities by removing barriers to transportation service and expanding transportation mobility options. This program supports transportation services planned, designed, and carried out to meet the special transportation needs of seniors and individuals with disabilities.

c) Basis of Presentation (Continued)

Governmental Activities Presented as Governmental Funds in the Fund Financial Statements (Continued)

Senior RX Fund - Monies in this fund are received from GOEA and are used to link eligible seniors with assistance for obtaining their prescription medications. This program does not give seniors their prescription medications but will assist in the completion of applications to drug companies for free medicines or drug discount cards.

Special Fund - Monies are generated through special projects and donations. This fund is used for social, charitable, and athletic events scheduled for the elderly throughout the year.

Rural Transportation Fund - This program is to expand transportation services by providing Demand Response Public Transportation to rural communities. All eligible rural residents may access this system for a fare of \$1.00 for a one-way trip. Residents are not limited to just doctors and government facilities as our other transportation programs. They may ride for work purposes, shopping, and visiting as well as doctors and government facilities. They can also access the Terrebonne Parish Transit System for additional transportation needs.

Medicare Improvement for Patients and Providers Act - The Council receives funds from the GOEA to provide outreach to eligible Medicare beneficiaries regarding the benefits available under Title XVIII of the Social Security Act, including the Medicare prescription drug benefit under Part D of Title XVII of the Social Security Act and under the Medicare Savings Program, and to coordinate efforts to inform older Americans about benefits available under Federal and state programs.

Schriever Senior Center Fund - Monies are generated through special projects and donations. The purpose of this fund is to provide various supplies and costs associated with providing a community service center at which the elderly people of Schriever can receive supportive social services and participate in activities which foster their independence, enhance their dignity and encourage their involvement in and with the community of Schriever.

d) Component Unit Disclosure

The component unit column and rows in the Government-Wide Statement of Net Position and Statement of Activities include the financial data of the Council's component unit for their fiscal year end of December 31, 2023. It is reported in a separate column to emphasize that it is legally separate from the Council. TCOA Elderly Housing, Inc. (the "Corporation") is a subsidiary of the Council. Board members for the Corporation are elected by the general membership of the Corporation. The Corporation's purpose is the construction and management of housing facilities to serve the elderly and elderly handicapped. As of June 30, 2024, the Council has advanced \$183,691 to the Corporation for which it anticipates reimbursement from future funds.

e) Measurement Focus and Basis of Accounting

Measurement focus is a term used to describe "which" transactions are recorded within the various financial statements. Basis of accounting refers to "when" transactions are recorded regardless of the measurement focus applied.

Government-Wide Financial Statements

The government-wide financial statements are reported using the economic resources measurement focus and the accrual basis of accounting. Revenues are recorded when earned and expenses are recorded when a liability is incurred, regardless of the timing of related cash flows.

Fund Financial Statements

All governmental funds are accounted for using a current financial resources measurement focus. With this measurement focus, only current assets and current liabilities generally are included on the balance sheet. Operating statements of these funds present increases (revenues and other financing sources) and decreases (expenditures and other uses) in net current position. Governmental funds are maintained on the modified accrual basis of accounting. Governmental fund revenues resulting from exchange transactions are recognized in the fiscal year in which the exchange takes place and meets the government's availability criteria (susceptible to accrual). Available means that the resources will be collected within the current fiscal year or are expected to be collected soon enough thereafter to be used to pay liabilities of the current fiscal year. The Council's definition of available means expected to be received within sixty days of the end of the fiscal year.

e) Measurement Focus and Basis of Accounting (Continued)

Expenditures are recognized in the accounting period in which the related fund liability is incurred, if measurable, except for the following: (1) principal and interest on long-term debt are recorded when due, and (2) accumulated unpaid vacation pay and other postemployment benefits are recorded as expenditures in the governmental fund type when paid with expendable available financial resources. Allocations of cost such as depreciation are not recognized in the governmental funds.

f) Use of Estimates

The preparation of financial statements in conformity with accounting principles generally accepted in the United States of America requires management to make estimates and assumptions that affect certain reported amounts and disclosures. Accordingly, actual results could differ from those estimates.

g) Accounts Receivable

The financial statements for the Council contain no allowance for bad debts. Uncollectible receivables are recognized as bad debts at the time information becomes available which would indicate the uncollectibility of the particular receivable. These amounts are not considered to be material in relation to the financial position or operations of the funds of the Council.

h) Cash and Investments

Cash includes petty cash, amounts in demand deposits, interest bearing demand deposits, and certificates of deposit with maturities of three months or less.

Investments consists of certificates of deposit with maturities of more than three months.

i) Capital Assets

The accounting treatment over property, plant and equipment (capital assets) depends on whether the assets are reported in the government-wide or fund financial statements.

i) Capital Assets (Continued)

Government-Wide Financial Statements

In the government-wide financial statements, fixed assets are accounted for as capital assets. Capital assets purchased or acquired with an original cost of \$1,000 or more are valued at historical cost or estimated historical cost if actual cost is unavailable, except for donated capital assets which are recorded at their estimated fair value at the date of donation. Additions, improvements and other capital outlays that significantly extend the useful life of an asset are capitalized. Other costs incurred for repairs and maintenance are expensed as incurred.

Depreciation of all exhaustible capital assets is recorded as an allocated expense in the Statement of Activities, with accumulated depreciation reflected in the Statement of Net Position. Depreciation is provided over the assets' estimated useful lives using the straight-line method of depreciation. The range of estimated useful lives by type of asset is as follows:

Buildings and leasehold improvements	10 - 40 years
Office furniture, fixtures, and equipment	5 - 12 years
Vehicles, machinery, and equipment	5 - 20 years

Fund Financial Statements

In the fund financial statements, capital assets used in governmental fund operations are accounted for as capital outlay expenditures of the governmental fund upon acquisition.

j) Non-Current Liabilities

The accounting treatment of non-current liabilities depends on whether they are reported in the government-wide or fund financial statements.

Government-Wide Financial Statements

All non-current liabilities to be repaid from governmental resources are reported as liabilities in the government-wide statements. The long-term obligations consist of accumulated unpaid vacation and other postemployment benefits.

Fund Financial Statements

Non-current liabilities for governmental funds are not reported as liabilities in the fund financial statements.

k) Accumulated Vacation, Compensatory Time, and Sick Leave

The Council's policies regarding vacation and sick leave permit employees to accumulate earned but unused vacation and sick leave. The liability for compensated absences is recorded as a long-term obligation in the government-wide statements. In the fund financial statements, governmental funds report only the compensated absence liability payable from expendable available financial resources.

Employees of the Council shall be entitled to vacation with pay and shall accrue vacation time in the following manner:

First year through third year	One week
Fourth year through sixth year	Two weeks
Seventh year through ninth year	Three weeks
Ten years or more	Four weeks

Employees may not accumulate and carry forward vacation time beyond the year earned unless approval is given by the Executive Director. Also, the Executive Director's carryover must be approved by the Board Chairman. Accumulated vacation leave is due to the employee at the time of termination of employment. Although sick leave accumulates and is available for employees when needed, it does not vest nor is it payable at termination of employment.

Beginning in March 2023, the Council allowed non-exempt employees to earn compensatory leave time for time worked above their normal schedule in a work week. Compensatory leave time is earned at the straight rate of pay up to 40 hours per week or at one and one-half rate of pay for hours worked over 40 hours per week. Prior approval from a supervisor must be obtained before overtime is worked. Upon an employee's separation or termination from the Council, all unused compensatory leave earned but not taken shall be paid at regular rate of pay.

1) Income Taxes

The Council is a non-profit organization and is exempt from income taxes under Section 501(c)(3) of the Internal Revenue Code. Therefore, no provisions for income taxes have been made.

Accounting standards provide detailed guidance for financial statement recognition, measurement, and disclosures of uncertain tax positions recognized in an entity's financial statements. It requires an entity to recognize financial statement impact of a tax position when it is more likely than not that the position will be sustained upon examination. Tax years ended June 30, 2021 and later remain subject to examination by the taxing authorities. As of June 30, 2024 management of the Council believes that it has no uncertain tax positions that qualify for either recognition or disclosure in the financial statements.

m) Interfund Transactions

In the fund financial statements, interfund activity is reported as either loans or transfers. Loans between funds are reported as interfund receivables (due from) and payables (due to) as appropriate. Transfers represent a permanent reallocation of resources between funds. In other words, they are not expected to be paid. For reporting purposes, all interfund transactions between individual governmental funds have been eliminated in the government-wide financial statements.

n) Related Party Transactions

There were no related party transactions during the fiscal year.

o) Allocation of Indirect Expenses

The Council reports all direct expenses by function and programs of functions in the Statement of Activities. Direct expenses are those that are clearly identifiable with functions or programs. Indirect expenses are recorded as direct expenses of the Administration function. The Administration function is allocated using a formula that is based primarily on the relationship the direct cost of all programs. GOEA provides funds to partially subsidize the Council's Administration function within certain programs. There are some programs that cannot absorb any indirect cost allocation according to their grant or contract limitations.

p) Equity

Government-Wide Statements

Equity is classified as net assets and displayed in three components:

- a. Net investment in capital assets Consists of capital assets including restricted capital assets, net of accumulated depreciation and reduced by the outstanding balances of any bonds, mortgages, notes or other borrowings that are attributable to the acquisition, construction or improvement of those assets. As of June 30, 2024, the Council did not report any borrowings.
- b. Restricted net position Consists of assets less liabilities and deferred inflows of resources (net position) with constraints placed on the use either by (1) external groups such as creditors, grantors, contributions or laws or regulations of other governments; or (2) law through constitutional provisions or enabling legislation.
- c. Unrestricted net position All other net position that do not meet the definition of "restricted" or "net investment in capital assets".

p) Equity (Continued)

Government-Wide Statements (Continued)

When both restricted and unrestricted resources are available for use, it is the Council's policy to use restricted resources first, then unrestricted resources as they are needed except for nutrition services. When providing nutrition services, revenues earned by the Council under its Nutrition Services Incentive Program (NSIP) contract with GOEA can only be used to pay for the raw food component of each meal that is bought and served to a person eligible to receive a meal under one of the nutrition programs. The Council's management has discretion as to how and when to use NSIP revenues when paying for nutrition program costs.

Component Unit Restricted Net Position

The component unit received a \$4,082,400 capital advance from HUD for the construction of a multifamily residual housing facility. The construction of the facility along with the cost of land improvements was capitalized as a fixed asset and therefore the temporary restriction is lifted as the building and land improvements depreciate over its useful life. As of December 31, 2023, \$1,506,860 of total cost has been depreciated and therefore is included in unrestricted net position.

Fund Financial Statements

Governmental fund equity is classified as fund balance. The following classifications describe the relative strength of the spending constraints placed on the purpose for which resources can be used:

- Nonspendable This classification includes amounts that cannot be spent because they are either (a) not in spendable form or (b) legally or contractually required to be maintained intact. Management has classified prepaid expenditures, receivables anticipated to be collected after one year and deposits as being nonspendable as these items are not expected to be converted to cash. As of June 30, 2024, the Council had \$183,691 of nonspendable funds.
- **Restricted** This classification includes amounts for which constraints have been placed on the use of resources are either:
 - Externally imposed by creditors (such as through debt covenants), grantors, contributors, or laws or regulations of other governments; or
 - Imposed by law through constitutional provisions or enabling legislation.

p) Equity (Continued)

Fund Financial Statements (Continued)

As of June 30, 2024, the Council has classified no restricted fund balance.

- Committed This classification includes amounts that can only be used for specific purposes pursuant to constraints imposed by formal action (resolution) of the Council's Board of Directors, which is the Council's highest level of decision-making authority. These amounts cannot be used for any other purpose unless the Board of Directors removes or changes the specified use by taking the same type of action that was employed when the funds were initially committed. This classification also includes contractual obligations to the extent that existing resources have been specifically committed for use in satisfying those contractual requirements. The Council has committed \$150,000 for possible litigation and \$2,000,000 for the development of the St. George property as of June 30, 2024.
- Assigned This classification includes spendable amounts that are reported in governmental funds other than the General Fund, that are neither restricted nor committed, and amounts in the General Fund that are intended to be used for a specific purpose. The intent of an assigned fund balance should be expressed by either the Council's Board of Directors, or a subordinate high-level body, such as a finance committee, or an official, such as the executive director, that has the authority to assign amounts to be used for specific purposes. The Council's management assigned funds for the purposes of retiree health insurance, subsequent year's expenditures (budget deficit), compensated absences, and various special purposes, as of June 30, 2024 in the amounts of \$3,530,589, \$491,682, \$127,296, and \$208,403, respectively.
- Unassigned This classification is the residual fund balance for the General Fund. It also represents fund balance that has not been assigned to other funds and that has not been restricted, committed, or assigned to specific purposes within the General Fund.

When fund balance resources are available for a specific purpose in multiple classifications, the Council would use the most restrictive funds first in the following order: restricted, committed, assigned, and unassigned as they are needed. However, it reserves the right to selectively spend unassigned resources first and to defer the use of the other classified funds.

q) New GASB Statements

During the year ended June 30, 2024, the Council implemented the following GASB Statements:

Statement No. 99, "Omnibus 2022" provides objectives to enhance comparability in accounting and financial reporting and to improve the consistency of authoritative literature by addressing practice issues that have been identified during implementation and application of certain GASB Statements and accounting and financial report for financial guarantees. This Statement did not affect the Council's financial statements.

Statement No. 100, "Accounting Changes and Error Corrections - An Amendment of GASB Statement No. 62" provides guidance to enhance accounting and financial reporting requirements for accounting changes and error corrections to provide more understandable, reliable, relevant, consistent, and comparable information for making decisions or assessing accountability. This Statement did not affect the Council's financial statements.

The GASB has issued the following Statements which will become effective in future years as shown below:

Statement No. 101, "Compensated Absences" provides guidance to better meet the information needs of financial statement users by updating the recognition and measurement guidance for compensated absences. That objective is achieved by aligning the recognition and measurement guidance under a unified model and by amending certain previously required disclosures. The requirements of this Statement are effective for fiscal years beginning after December 15, 2023, and all reporting periods thereafter. Earlier application is encouraged. Management has yet to determine the effect of this Statement on the financial statements.

Statement No. 102, "Certain Risk Disclosures" defines concentrations and constraints. The Statement also requires governments to assess whether a concentration or constraint makes the primary government reporting unit or other reporting units that report a liability for revenue debt vulnerable to the risk of a substantial impact and whether an event or events associated with a concentration or constraint that could cause the substantial impact have occurred, have begun to occur, or are more likely than not to begin to occur within 12 months of the date the financial statements are issued. Additional disclosures are to be included if reporting criteria is

q) New GASB Statements (Continued)

met which will provide users of government financial statements with essential information about risks related to a government's vulnerabilities due to certain concentrations or constraints. The requirements of this Statement are effective for fiscal years beginning after June 15, 2024, and all reporting periods thereafter. Management has yet to determine the effect of this Statement on the financial statements.

Statement No. 103, "Financial Reporting Model Improvements" provides guidance to improve key components of the financial reporting model to enhance its effectiveness in providing information that is essential for decision making and assessing a government's accountability. The Statement establishes new or modifies existing requirements related to Management's Discussion and Analysis (MD&A), unusual infrequent items, presentation of proprietary fund statement of revenues, expenses, and changes in fund net position, information about major component units in basic financial statements, and budgetary comparison information. The requirements of this Statement are effective for fiscal years beginning after June 15, 2025, and all reporting periods thereafter. Management has yet to determine the effect of this Statement on the financial statements.

Statement No. 104, "Disclosure of Certain Capital Assets" provides guidance on the requirements of certain types of capital assets disclosed separately in the capital assets note disclosures required by Statement 34. Lease assets recognized in accordance with Statement No. 87, *Leases*, and intangible right-to-use assets recognized in accordance with Statement No. 94, Public-Private and Public-Public Partnerships and Availability Payment Arrangements, should be disclosed separately by major class of underlying asset in the capital as-sets note disclosures. Subscription assets recognized in accordance with Statement No. 96, Subscription-Based Information Technology Arrangements, also should be separately disclosed. In addition, this Statement requires intangible assets other than those three types to be disclosed separately by major class. This Statement also requires additional disclosures for capital assets held for sale. A capital asset is a capital asset held for sale if (a) the government has decided to pursue the sale of the capital asset and (b) it is probable that the sale will be finalized within one year of the financial statement date. Governments should consider relevant factors to evaluate the likelihood of the capital asset being sold within the established time frame. This Statement requires that capital assets held for sale be evaluated each reporting period. Governments should disclose (1) the ending balance of capital assets held for sale, with separate disclosure for historical cost and accumulated depreciation by major class of asset, and (2) the carrying amount of debt for which the capital assets held for sale are pledged as collateral for each major class of asset. The requirements

q) New GASB Statements (Continued)

of this Statement are effective for fiscal years beginning after June 15, 2025, and all reporting periods thereafter. Management has yet to determine the effect of this Statement on the financial statements.

r) Subsequent Events

Management evaluates events occurring subsequent to the date of financial statements in determining the accounting for and disclosure of transactions and events that effect the financial statements. Subsequent events have been evaluated through December 19, 2024, which is the date the financial statements were available to be issued.

Note 2 - FUNDING POLICIES

The Council receives federal and state funding on a reimbursement basis for services performed. Funding from the GOEA is received on a reimbursement basis. In addition, the Council performs transportation services using Department of Transportation funding passed through the Parish.

The Council receives grants from the Parish from a 7.5 mill parish-wide ad valorem tax for the purpose of operating and maintaining programs for elderly and disabled people of Terrebonne Parish. Funding from the Parish is included in intergovernmental revenue and amounted to \$7,301,375. The funding from the Parish is subject to the terms of a Cooperative Endeavor Agreement (CEA) dated June 14, 2021 which allocated the tax proceeds to the Council pursuant to approval of the Council's budget by the Parish Council. The CEA is effective until the expiration of the millage proposition in 2029.

Note 3 - DEPOSITS AND INVESTMENTS

Louisiana state law allows all political subdivisions to invest excess funds in obligations of the United States or other federally insured investments, certificates of deposit of any bank domiciled or having a branch office in the State of Louisiana, guaranteed investments contracts and investment grade (A-1/P-1) commercial paper of domestic corporations.

Note 3 - DEPOSITS AND INVESTMENTS (Continued)

Bank Deposits

The Council is a quasi-governmental entity which is not required to comply with Louisiana laws relating to collateralization of cash and investments. As a matter of policy, the Council however, obtains collateralization for cash at financial institutions which is in excess of the Federal Deposit Insurance Corporation (FDIC) insurance. Acceptable collateralization includes FDIC insurance, securities purchased and pledged to the political subdivision and letters of credit with the Federal Home Loan Bank pledged to the political subdivision.

Obligations of the United States, the State of Louisiana and certain political subdivisions are allowed as security for deposits. Obligations furnished as security must be held by the political subdivision or with an unaffiliated bank or with a trust company for the account of the political subdivision.

The year end balances of deposits are as follows:

	Bank Balances	Reported Amount
Cash Certificates of deposit	\$ 4,628,398 	\$ 4,438,099 3,610,897
Totals	\$ 8,239,295	\$ 8,048,996

Custodial credit risk is the risk that in the event of a bank failure, the Council's deposits may not be returned to it. The Council has a written policy for custodial credit risk. As of June 30, 2024, \$7,063,672 of the Council's bank balance of \$8,239,295 was exposed to custodial credit risk. These deposits were uninsured and collateralized with letters of credit held by the federal home loan bank and are deemed to be held in the Council's name by state statues.

As of June 30, 2024, cash and certificates of deposits were adequately collateralized in accordance with the Council's policy, similar to state law. The GASB, which promulgates the standards for accounting and financial reporting for state and local governments, considers these securities subject to custodial credit risk. Even though the deposits are considered subject to custodial credit risk under the provisions of GASB Statement No. 40, Louisiana Revised Statute 39:1229 imposes a statutory requirement on the custodial bank to draw down upon the pledged securities Letters of Credit or sell the pledged securities within ten days of being notified by the depositor that the fiscal agent has failed to pay deposited funds upon demand.

Note 3 - DEPOSITS AND INVESTMENTS (Continued)

Bank Deposits (Continued)

A reconciliation of deposits and investments as shown on the Statement of Net Position is as follows:

Cash on hand Reported amount of deposits	\$ 2,103 8,048,996
Total	
Total	\$8,051,099
Classified as:	
Cash	\$4,440,202
Investments	3,610,897
Total	\$8,051,099

Component Unit Cash and Investments

In addition to the unrestrictive cash accounts, the Component Unit maintains several restricted bank accounts and certificates of deposit at a bank located in South Louisiana. Accounts are insured by the FDIC up to \$250,000. As of December 31, 2023, the Component Unit's uninsured deposits totaled approximately \$139,000.

Note 4 - CONTRACTS RECEIVABLE

Contracts receivable as of June 30, 2024 and 2023 consisted of reimbursements for expenditures incurred under the following programs:

	2024	2023
State of Louisiana - Governor's Office of Elderly Affairs Terrebonne Parish Consolidated Government -	\$ 35,101	\$ 35,101
Rural Transportation Program	75,929	71,867
Totals	\$111,030	\$106,968

D.1...

Note 5 - ADVANCE TO COMPONENT UNIT

The Council advanced Corporation's startup funds for design and construction of the housing project operated by the component unit. The advance does not bear interest, is unsecured and is not anticipated to be collected during the next fiscal year. As of June 30, 2024, the balance of advanced funds were \$183,691. During the year ended June 30, 2024, the Council made advances totaling \$50,699. Repayments of \$90,318 were received within the year.

Note 6 - RESTRICTED DEPOSITS

The component unit is required to set aside amounts for the replacement of property and other project expenditures approved by HUD. HUD-restricted deposits are held in separate accounts and generally are not available for operating purposes. As of December 31, 2023, the component unit had \$180,321 deposited in separate accounts.

Note 7 - CHANGES IN CAPITAL ASSETS

Capital asset activity for the year ended June 30, 2024 was as follows:

	Balance July 1, 2023	Additions	Deletions	Balance June 30, 2024
Capital assets not being depreciated: Land	\$ 1,694,456	\$ -	\$ -	\$ 1,694,456
Capital assets being depreciated: Intangible assets Buildings and leasehold improvements Office furniture, fixtures, and equipment Vehicles, machinery, and equipment	10,500 9,746,130 680,452 2,110,751	447,091 57,827 680,032	(2,087) (41,816) (294,979)	10,500 10,191,134 696,463 2,495,804
Total capital assets being depreciated	12,547,833	1,184,950	(338,882)	13,393,901
Less accumulated depreciation for: Intangible assets Building and leasehold improvements Office furniture, fixtures, and equipment Vehicles, machinery, and equipment	(10,500) (2,947,825) (417,365) (1,629,967)	(335,911) (37,242) (104,558)	(8,154) 51,950 294,979	(10,500) (3,291,890) (402,657) (1,439,546)
Total accumulated depreciation	(5,005,657)	(477,711)	338,775	(5,144,593)
Total capital assets being depreciated, net	7,542,176	707,239	(107)	8,249,308
Total capital asset, net	\$ 9,236,632	\$ 707,239	\$ (107)	\$ 9,943,764

Note 7 - CHANGES IN CAPITAL ASSETS (Continued)

Depreciation was charged to governmental activities as follows:

Administration	\$272,376
Nutrition services:	
Congregate meals	124,085
Home delivered meals	624
Supportive services:	
Transportation	21,354
Recreation	20,571
Wellness	30,988
Material aid	7,368
Other	345
Total	\$477,711

Component Unit Capital Assets

The component unit's capital asset activity for the year ended December 31, 2023 was as follows:

	Beginning	Additions/	Ending
	Balance	Disposals	Balance
Land	\$ 1,300,000	\$ -	\$ 1,300,000
Land improvements	934,587	-	934,587
Building	4,391,913	-	4,391,913
Furniture and equipment	22,957		22,957
Totals	6,649,457	-	6,649,457
Accumulated depreciation	(1,826,631)	(143,135)	(1,969,766)
Net book value	\$4,822,826	\$ (143,135)	\$4,679,691

Note 8 - OTHER LONG-TERM ASSETS

Other long-term assets, reported in the government-wide financial statements consists of the Council's share of the Project.

The Project is a 103 unit senior housing complex on the site of the former Houma Elementary School, a historic site owned by the Parish. The Project was developed and is operated by Renaissance Neighborhood Development Corporation (RNDC), a subsidiary of Volunteers of America. Under the terms of a Memorandum of Agreement (the "agreement") between RNDC and the Council, the Council will work with RNDC by providing residential referral services and supportive services for a 21 unit set aside for individuals with physical and emotional impairments. The agreement, effective March 31, 2017, will automatically renew for annual periods on each anniversary date, unless RNDC has given notice not to extend 30 days prior to expiration.

The Council's participation in the Project is evidenced by a February 2016, 50 years, 0% interest, \$5,500,000 promissory note (the "Note") due from the Project. Under terms of the Note, the Project shall pay the Parish principal and unpaid interest, if any, annually for a period of 50 years from surplus cash. On the date 50 years from the effective of a Ground Lease between the Parish and the Project (December 22, 2015), all unpaid principal and interest on the Note shall be due and payable to the Parish from surplus cash.

Note 9 - ACCOUNTS PAYABLE AND ACCRUED EXPENDITURES

Accounts payable and accrued expenditures as of June 30, 2024 consisted of the following:

	Vendors	Salaries and Benefits	Total Payables
Governmental activities:			
General Fund	\$ 1,145,111	\$ 37,070	\$ 1,182,181
Title III B - Supportive			
Services Fund	63,519	32,998	96,517
Title III C-2 - Home Delivered	•	, and the second	, in the second
Meals Fund	49,525	26,741	76,266
Rural Transportation Fund	1,261	11,241	12,502
Non-major Funds	18,651	17,054	35,705
Total accounts payable and	\$1,278,067	¢ 125 104	¢ 1 402 171
accrued expenditures	\$ 1,2/8,00/	\$125,104	\$1,403,171

The component unit's accounts payable consists of money owed to the Council and tenants' deposits as of December 31, 2023.

Note 10 - DUE TO/FROM OTHER FUNDS

Due to/from other funds are listed by fund for the year ended June 30, 2024:

	Receivable	Payable
General Fund:		
Title III B-Supportive Services Fund	\$ -	\$ 96,517
Title III C- Home Delivered Meals Fund	-	76,266
Rural Transportation Fund	63,427	-
Non-major Funds		160,612
m . 1	62.427	222 205
Totals	63,427	333,395
Title III B-Supportive Services Fund:		
General Fund	96,517	-
Title III C- Home Delivered Meals Fund:		
General Fund	76,266	-
Rural Transportation Fund:		
General Fund	-	63,427
Non-major Funds:		
General Fund	160,612	
Grand totals	\$396,822	\$396,822

The balances above resulted from the time lag between the dates that (1) interfund goods and services are provided or reimbursable expenditures occur, (2) transactions are recorded in the accounting system, and (3) payments between funds are made.

Note 11 - LONG-TERM OBLIGATIONS

Long-term obligations consist of accumulated unpaid vacation and other postemployment benefit obligations. The following is a summary of the changes in long-term obligations of the Council for the year ended June 30, 2024:

	Payable July 1,	Obliga	tions	Payable June 30,
	2023	Retired	Generated	2024
Compensated absences Other postemployment	\$ 95,839	\$ (108,849)	\$140,306	\$ 127,296
obligations	3,425,586		105,003	3,530,589
	\$ 3,521,425	\$ (108,849)	\$245,309	\$3,657,885

Note 11 - LONG-TERM OBLIGATIONS (Continued)

Compensated absences are described in Note 1k.

Other postemployment obligations are described in Note 14.

Note 12 - INTERFUND TRANSFERS

Operating transfers in and out are listed by fund for the year ended June 30, 2024:

	Operating Transfers	
	In	Out
General Fund: Title III B-Supportive Services Fund Title III C-Home Delivered Meals Fund	\$ -	\$ 1,788,754 2,225,303
Rural Non-major Funds	10,813	196,367 900,535
Totals	10,813	5,110,959
Title III B-Supportive Services Fund: General Fund	1,788,754	
Title III C-Home Delivered Meals Fund: General Fund	2,225,303	
Rural: General Fund	196,367	
Non-major Funds: General Fund	900,535	10,813
Grand totals	\$ 5,121,772	\$5,121,772

Transfers are used to (a) move revenues from the fund that statute or budget requires to collect them to the fund that statute or budget requires to expend them and to (b) use unrestricted revenues collected in the General Fund and certain Special Revenue Funds to finance various programs and projects accounted for in other funds in accordance with budgetary authorizations.

Note 13 - RISK MANAGEMENT

The Council is exposed to various risks of loss related to workers' compensation; torts; thefts of, damage to and destruction of assets; errors and omissions; natural disasters; and group health benefits for which the Council carries commercial insurance and also participates in the Parish's risk management program for group health insurance and workers' compensation. No settlements were made during the year that exceeded the Council's insurance coverage. The Council's premiums for group health insurance are based on a fixed rate per employee. The Parish handles all claims filed against the Council for which it has insurance coverage under the Parish.

The Parish is self-insured for the first \$175,000 of each claim relating to group health insurance. The aggregate deductible for all group claims related to group health insurance for the year ended December 31, 2023 was \$14,308,716. The Parish is covered under an insurance contract for the excess liability on individual claims. There is no lifetime maximum claims limit for covered employees. Coverage for group health claims in excess of the above limits are to be funded first by assets of the Parish's group health internal service fund, \$2,117,304 as of December 31, 2023, then secondly by the Council. For workers' compensation, the Parish is self-insured for the first \$850,000. For liability in excess thereof, the Parish is covered under an insurance contract for claims up to \$25,000,000. Under the workers' compensation policy, employer's liability insurance limits are \$1,000,000. As of June 30, 2024 the Council had no claims in excess of the coverage limits. For the year ended June 30, 2024, total premiums paid to the Parish for group health insurance amounted to \$523,461, including the employees' portion of \$149,984, and \$43,241 for workers' compensation.

Note 14 - POSTEMPLOYMENT HEALTHCARE BENEFITS

Effective July 1, 2014 the Council began providing postemployment medical, dental and life insurance benefits on behalf of its eligible retirees.

Plan Description

The Council administers a single employer defined benefit healthcare plan (the "Plan"). The Plan provides for the payment of medical, dental and life insurance premiums for eligible employees, retirees and their spouses as approved by the Board of Directors. Employees hired before January 1, 2013 shall be eligible to participate in the Plan approved by the Board of Directors under the following vesting schedule: 1 to 16 years of service, 60.25% of total employee premium; 17 to 20 years of service, 60.25% plus 4.00% per year; 21 to 25 years or more of service, 76.25% plus 4.75% per year after year 20, after 25 years, 100%. For all employees hired after December 31, 2012, the Plan shall be available to eligible retiring employees with a minimum of 30 years of full time service requirements, employees must have participated in the group insurance coverage for a minimum of five continuous years immediately prior to retirement. Employees who do not elect coverage at retirement are not allowed to rejoin the program at a later date.

Employee Covered by Benefit Terms

As of June 30, 2024, the following employees were covered by the benefit terms:

Inactive employees currently receiving	
benefits payments	7
Inactive employees entitled to but not	
not yet receiving benefit payments	-
Active employees	35
Total	42

Total OPEB Liability

The Council's total OPEB liability of \$3,530,589 was measured as of June 30, 2024, and was determined by an actuarial valuation as of June 30, 2023.

Actuarial Assumptions and Other Inputs

The total OPEB liability in June 30, 2024 was determined using the actuarial assumptions and other inputs on the following page, applied to all periods included in the measurement, unless otherwise specified:

Measurement Date	June 30, 2024
Actuarial Valuation Date	June 30, 2023
Inflation	3.00%
Salary Increases, Include Inflation	3.00%
Discount Rate	3.97%
Healthcare Cost Trend Rates	Medical - 5.75% in year one decreasing in decrements of 0.25% per year until 5.00% through year four.
	Dental - 3.25% in year one decreasing in decrements of 0.25% per year until 2.50% through year four.

Actuarial Assumptions and Other Inputs (Continued)

Retirees' Share of Benefit-Related Costs

For retirees hired before January 1, 2013, the Council will subsidize the retiree benefit-related costs based on years of service beginning at 60.25% with 16 years of service and increases 4.00% per year through 20 years of service then increasing 4.75% per year in years of service 21 through 25 where upon the subsidy will not exceed 100% after 25 years of service.

For retirees with 30 years of service hired after December 31, 2012, the Council will subsidize 100% of the retiree benefit-related costs.

For spouses, the Council will subsidize an additional 75% of the amount subsidized for single only coverage.

The discount rate was based on June 30, 2024 Fidelity General Obligation AA 20-Year Yield.

Mortality rates for active employees were based on the PubG.H-2010 Employee morality table, Generational with Projection Scale MP-2021 for males or females, as appropriate.

Mortality rates for retirees/disables employees were based on the PubG.H-2010 Healthy Retiree mortality table, Generational with Projection Scale MP-2021 for males or females, as appropriate.

Changes in Total OPEB Liability

	Total OPEB Liability
Balance at June 30, 2023	\$ 3,425,586
Changes for the year:	
Service cost	109,048
Interest	135,052
Difference between expected	
and actual experience	(8,845)
Changes in assumptions/inputs	(59,217)
Benefit payments	(71,035)
Net changes	105,003
Balance at June 30, 2024	\$3,530,589

Sensitivity to the Total OPEB Liability to Change in the Discount Rate

The following presents the total OPEB liability of the Council, as well as what the Council's total OPEB liability would be if it were calculated using a discount rate that is 1% lower or higher than the current discount rate.

		Current	
	1.0%	Discount	1.0%
	Decrease	Rate	Increase
	2.97%	3.97%	4.97%
		_	-
Total OPEB Liability	\$ 4,248,870	\$ 3,530,589	\$ 2,982,749

Sensitivity of the Total OPEB Liability to Changes in the Health Cost Trend Rates

The following presents the total OPEB liability of the Council, as well as what the Council's total OPEB liability would be if it were calculated using a Health Cost Trend Rate that is 1% lower (4.75% medical and 2.25% dental) or higher (6.75% medical and 4.25% dental) than the current healthcare cost trend rates.

		Current	
		Healthcare	
	1.0%	Cost Trend	1.0%
	Decrease	Rate	Increase
Total OPEB Liability	\$ 2,924,706	\$ 3,530,589	\$ 4,354,292

OPEB Expense and Deferred Outflows of Resources and Deferred Inflows of Resources Related to OPEB

For the year ended June 30, 2024, the Council recognized total OPEB expense of \$244,846. As of June 30, 2024, the Council reported deferred outflows of resources and deferred inflows of resources related to OPEB from the following sources:

	Deferred	Deferred
	Outflows	Inflows
	of Resources	of Resources
Difference between expected and		
actual experience	\$608,150	\$ (283,801)
Changes in assumptions/inputs	155,596	(661,359)
Totals	<u>\$763,746</u>	\$ (945,160)

Amounts reported as deferred outflows or resources and deferred inflows of resources related to OPEB will be recognized in OPEB expense as follows:

Year Ending	
December 31,	Amount
	·
2025	\$ (74,067)
2026	(74,065)
2027	(16,929)
2028	(14,983)
2029	(1,370)
Total	\$ (181,414)

Note 15 - THRIFT PLAN

The Council established a Thrift Plan for Employees, under Internal Revenue Code Section 403 (b), for its employees, who normally work 20 or more hours per week, as of January 1, 2002. The Thrift Plan is administered by the Council.

Benefit terms, including contribution requirements, for the Thrift Plan are established and may be amended by the Council's Board of Directors. Under this plan participating employees are permitted to make elective deferrals in amounts that are within the limits of Code Sections 403(b) and 402(g) of their compensation and the Council will match 20% of the amount contributed not to exceed 7% of the employee's compensation after two years of service. An additional 20% of the amount contributed will be added per year thereafter until the match reaches 100% after six years. For the year ended June 30, 2024 employee contributions totaled \$191,942 and the Council recognized an expense of \$134,923.

Employees are immediately vested in their own contributions and earnings on those contributions and become vested in Council contributions and earnings on Council contributions after meeting the vesting requirements below:

Year of	Vesting
Vesting Service	Percentage
Less than 2 years	0
2 but less than 3 years	20
3 but less than 4 years	40
4 but less than 5 years	60
5 but less than 6 years	80
6 or more years	100

Note 15 - THRIFT PLAN (Continued)

Non-vested contributions are forfeited upon termination of employment. Such forfeitures are used to cover a portion of the Thrift Plan's administrative expenses.

Note 16 - IRC SECTION 125 CAFETERIA PLAN

The Council provides an Internal Revenue Code Section 125 "Cafeteria" plan for all its full-time employees. Under this plan an eligible employee can elect to have a portion of their compensation reduced to pay for insurance that the employee would normally have to pay with "after tax" compensation. Participation in this plan is at the option of each full-time employee.

Note 17 - IN-KIND CONTRIBUTIONS

The Terrebonne Council on Aging, Inc. received various in-kind contributions during the year. The following facilities, goods and services were furnished at no cost to the Council:

- Congregate meal sites.
- Volunteer services.
- Volunteers' vehicle and travel.
- Building usage for the old main office, Bayou Towers, Neal Ransonet, Shady Oak, and Bonne Terre Village Senior Centers.
- Operating supplies and services.
- Material aid.

While these contributions have not been reported, the offsetting expenditures have also not been reported in the governmental fund financial statements.

Note 18 - JUDGEMENTS, CLAIMS, AND SIMILAR CONTINGENCIES

The Council is a defendant in several lawsuits. While it is not feasible to predict or determine the outcome of these matters, it is the opinion of management that the ultimate outcome will not have a material adverse effect on the financial position of the Council. Accordingly, no obligation for claims has been recognized by the Council in the financial statements.

Note 19 - BOARD OF DIRECTORS

The Board of Directors is a voluntary board; therefore, no compensation has been paid to any member.

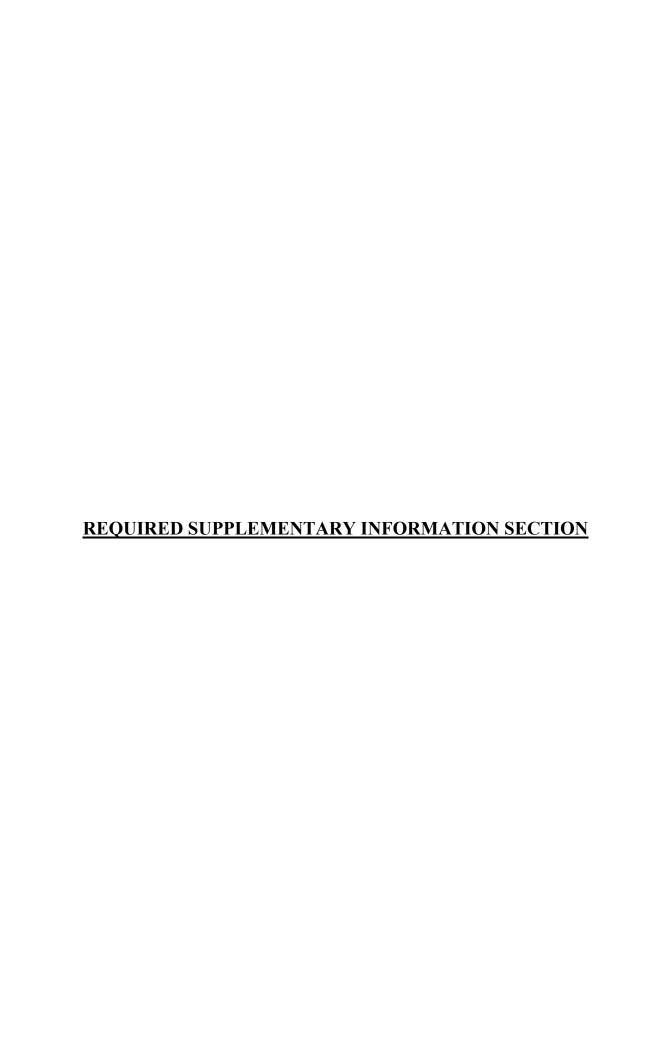
Note 20 - CONTINGENCIES

The Council participates in a number of federally assisted programs, which are governed by various rules and regulations. Costs charged to the respective grant programs are subject to audit and adjustment by the grantor agencies; therefore, to the extent that the Council has not complied with the rules and regulations governing the grants, refunds of any money received and the collectability of any related receivable at year-end may be impaired. In management's opinion, there are no significant contingent liabilities relating to compliance with the rules and regulations governing state and federal grants; therefore, no provision has been recorded in the accompanying financial statements for such contingencies. Audits of prior years have not resulted in any disallowed costs or refunds. Any costs that would be disallowed would be recognized in the period agreed upon by the grantor agency and the Council.

Component Unit's Contingencies

On July 17, 2008, the component unit signed an agreement with Terrebonne Parish Consolidated Government to receive a deferred loan in the amount of \$300,000. These funds were used to provide a driveway, parking lot, and infrastructure for utilities, sewer, water, and drainage that will supplement the new construction of a 50 unit elderly housing complex. According to the agreement, the component unit will make no payment of principal or interest as long as it agrees to occupy the property as an elderly housing facility for a term of 20 years and remain in compliance with its agreement with Terrebonne Parish Consolidated Government.

Management intends to remain in the elderly housing facility for duration of 20 years and also remain in compliance with its agreement with Terrebonne Parish Consolidated Government. Therefore, no liability has been recorded in the accompanying financial statements for such contingencies.



$\frac{BUDGETARY\ COMPARISON\ SCHEDULE\ -}{GENERAL\ FUND}$

Terrebonne Council on Aging, Inc.

Houma, Louisiana

For the year ended June 30, 2024

	Budgeted			Variance With Final Budget Positive
	Original	Final	Actual	(Negative)
Revenues Intergovernmental	\$ 7,480,000	\$ 7,345,000	\$ 7,758,086	\$ 413,086
Charges for service	-	-	64,088	64,088
Interest income	100,000	150,000	395,914	245,914
Public support	20,900	20,600	3,202	(17,398)
Miscellaneous	12,785	12,760	34,612	21,852
Total revenues	7,613,685	7,528,360	8,255,902	727,542
Expenditures				
Current:				
Health and welfare:				
Salaries	306,309	498,966	478,002	20,964
Fringe	66,989	107,838	162,659	(54,821)
Travel	1,395	4,711	4,240	471
Operating services	429,496	669,698	607,965	61,733
Operating supplies	175,032	166,639	74,463	92,176
Other costs	507,700	541,621	670,563	(128,942)
Capital outlay	1,015,000	710,000	1,180,425	(470,425)
Total expenditures	2,501,921	2,699,473	3,178,317	(478,844)
Excess of revenues over				
expenditures	5,111,764	4,828,887	5,077,585	248,698
Other Financing Sources (Uses)				
Sales of surplus equipment	-	-	10,091	10,091
Operating transfers in	-	84,883	10,813	(74,070)
Operating transfers out	(5,025,632)	(4,413,539)	(5,110,959)	(697,420)
Total other financing sources (uses)	(5,025,632)	(4,328,656)	(5,090,055)	(761,399)
` ,				
Net Change in Fund Balance	86,132	500,231	(12,470)	\$ (512,701)
Fund Balance				
Beginning of year	8,956,661	6,792,083	6,792,083	
End of year	\$ 9,042,793	\$ 7,292,314	\$ 6,779,613	

BUDGETARY COMPARISON SCHEDULE -TITLE III B - SUPPORTIVE SERVICES FUND

Terrebonne Council on Aging, Inc.

Houma, Louisiana

For the year ended June 30, 2024

Budgeted Jmounts Positive (Negative) Revenues Intergovernmental (Intergovernmental) \$ 215,099 \$ 440,177 \$ 393,124 \$ (47,053) Public support 3,000 3,000 4,159 1,159 Total revenues 218,099 443,177 397,283 (45,894) Expenditures Current: Expenditures Current: Health and welfare: Salaries 1,118,551 951,425 952,962 (1,537) Fringe benefits 244,375 205,432 213,472 (8,040) Travel 11,1789 14,743 15,609 (866) Operating services 299,980 225,114 166,694 58,420 Operating supplies 60,480 51,998 42,575 9,423 Other costs 691,547 750,000 794,725 (44,725) Deficiency of revenues over expenditures (2,208,623) 1,755,535 1,788,754 33,219 Other Financin		5.1			Variance With Final Budget
Revenues		<u> </u>		A . 1	Positive
Intergovernmental Public support		Original	Final	Actual	(Negative)
Intergovernmental Public support	Royanuas				
Public support 3,000 3,000 4,159 1,159 Total revenues 218,099 443,177 397,283 (45,894) Expenditures Current: Health and welfare: Salaries 1,118,551 951,425 952,962 (1,537) Fringe benefits 244,375 205,432 213,472 (8,040) Travel 11,789 14,743 15,609 (866) Operating services 299,980 225,114 166,694 58,420 Operating supplies 60,480 51,998 42,575 9,423 Other costs 691,547 750,000 794,725 (44,725) Total expenditures 2,426,722 2,198,712 2,186,037 12,675 Deficiency of revenues over expenditures (2,208,623) (1,755,535) (1,788,754) 33,219 Other Financing Sources Operating transfers in 2,208,623 1,755,535 1,788,754 33,219 Net Change in Fund Balance \$ - \$ - \$ - \$ -		\$ 215,000	\$ 440 177	\$ 393 124	\$ (47.053)
Total revenues 218,099 443,177 397,283 (45,894) Expenditures Current: Health and welfare: Salaries 1,118,551 951,425 952,962 (1,537) Fringe benefits 244,375 205,432 213,472 (8,040) Travel 11,789 14,743 15,609 (866) Operating services 299,980 225,114 166,694 58,420 Operating supplies 60,480 51,998 42,575 9,423 Other costs 691,547 750,000 794,725 (44,725) Total expenditures 2,426,722 2,198,712 2,186,037 12,675 Deficiency of revenues over expenditures (2,208,623) (1,755,535) (1,788,754) (33,219) Other Financing Sources Operating transfers in 2,208,623 1,755,535 1,788,754 33,219 Net Change in Fund Balance \$ - \$ - \$ - \$ Fund Balance Beginning of year					
Expenditures Current: Health and welfare: Salaries 1,118,551 951,425 952,962 (1,537) Fringe benefits 244,375 205,432 213,472 (8,040) Travel 11,789 14,743 15,609 (866) Operating services 299,980 225,114 166,694 58,420 Operating supplies 60,480 51,998 42,575 9,423 Other costs 691,547 750,000 794,725 (44,725) Total expenditures 2,426,722 2,198,712 2,186,037 12,675 Deficiency of revenues over expenditures (2,208,623) (1,755,535) (1,788,754) (33,219) Other Financing Sources Operating transfers in 2,208,623 1,755,535 1,788,754 33,219 Net Change in Fund Balance \$ - \$ - \$ - \$ Fund Balance Beginning of year - \$	Tuone support			ч,137	1,137
Current: Health and welfare: 3alaries 1,118,551 951,425 952,962 (1,537) Fringe benefits 244,375 205,432 213,472 (8,040) Travel 11,789 14,743 15,609 (866) Operating services 299,980 225,114 166,694 58,420 Operating supplies 60,480 51,998 42,575 9,423 Other costs 691,547 750,000 794,725 (44,725) Total expenditures 2,426,722 2,198,712 2,186,037 12,675 Deficiency of revenues over expenditures (2,208,623) (1,755,535) (1,788,754) (33,219) Other Financing Sources Operating transfers in 2,208,623 1,755,535 1,788,754 33,219 Total other financing sources 2,208,623 1,755,535 1,788,754 33,219 Net Change in Fund Balance Beginning of year	Total revenues	218,099	443,177	397,283	(45,894)
Health and welfare: Salaries					
Salaries 1,118,551 951,425 952,962 (1,537) Fringe benefits 244,375 205,432 213,472 (8,040) Travel 11,789 14,743 15,609 (866) Operating services 299,980 225,114 166,694 58,420 Operating supplies 60,480 51,998 42,575 9,423 Other costs 691,547 750,000 794,725 (44,725) Total expenditures 2,426,722 2,198,712 2,186,037 12,675 Deficiency of revenues over expenditures (2,208,623) (1,755,535) (1,788,754) (33,219) Other Financing Sources Operating transfers in 2,208,623 1,755,535 1,788,754 33,219 Net Change in Fund Balance Beginning of year - \$ - \$ - \$ - Fund Balance Beginning of year - - \$ - \$ -					
Fringe benefits 244,375 205,432 213,472 (8,040) Travel 11,789 14,743 15,609 (866) Operating services 299,980 225,114 166,694 58,420 Operating supplies 60,480 51,998 42,575 9,423 Other costs 691,547 750,000 794,725 (44,725) Total expenditures 2,426,722 2,198,712 2,186,037 12,675 Deficiency of revenues over expenditures (2,208,623) (1,755,535) (1,788,754) (33,219) Other Financing Sources Operating transfers in 2,208,623 1,755,535 1,788,754 33,219 Total other financing sources 2,208,623 1,755,535 1,788,754 33,219 Net Change in Fund Balance \$ - \$ - \$ - \$ - Beginning of year \$ - \$ - \$ -					(1)
Travel Operating services Operating services Operating services Operating supplies Other costs 11,789 (60,480) (225,114) (166,694) (258,420) (225,114) (225,175) (242,725) (242,					
Operating services 299,980 225,114 166,694 58,420 Operating supplies 60,480 51,998 42,575 9,423 Other costs 691,547 750,000 794,725 (44,725) Total expenditures 2,426,722 2,198,712 2,186,037 12,675 Deficiency of revenues over expenditures (2,208,623) (1,755,535) (1,788,754) (33,219) Other Financing Sources Operating transfers in 2,208,623 1,755,535 1,788,754 33,219 Total other financing sources 2,208,623 1,755,535 1,788,754 33,219 Net Change in Fund Balance \$ - \$ - \$ - \$ - Fund Balance Beginning of year					
Operating supplies 60,480 (691,547) 51,998 (750,000) 42,575 (794,725) 9,423 (44,725) Total expenditures 2,426,722 2,198,712 2,186,037 12,675 Deficiency of revenues over expenditures (2,208,623) (1,755,535) (1,788,754) (33,219) Other Financing Sources Operating transfers in 2,208,623 1,755,535 1,788,754 33,219 Total other financing sources 2,208,623 1,755,535 1,788,754 33,219 Net Change in Fund Balance \$ - \$ - \$ - Fund Balance Beginning of year \$ -					
Other costs 691,547 750,000 794,725 (44,725) Total expenditures 2,426,722 2,198,712 2,186,037 12,675 Deficiency of revenues over expenditures (2,208,623) (1,755,535) (1,788,754) (33,219) Other Financing Sources Operating transfers in 2,208,623 1,755,535 1,788,754 33,219 Total other financing sources 2,208,623 1,755,535 1,788,754 33,219 Net Change in Fund Balance \$ - \$ - \$ - Fund Balance Beginning of year					
Total expenditures 2,426,722 2,198,712 2,186,037 12,675 Deficiency of revenues over expenditures (2,208,623) (1,755,535) (1,788,754) (33,219) Other Financing Sources Operating transfers in 2,208,623 1,755,535 1,788,754 33,219 Total other financing sources 2,208,623 1,755,535 1,788,754 33,219 Net Change in Fund Balance \$ - \$ - \$ - \$ - \$ Fund Balance Beginning of year					
Deficiency of revenues over expenditures (2,208,623) (1,755,535) (1,788,754) (33,219)	Other costs	691,547	750,000	794,725	(44,725)
over expenditures (2,208,623) (1,755,535) (1,788,754) (33,219) Other Financing Sources 2,208,623 1,755,535 1,788,754 33,219 Total other financing sources 2,208,623 1,755,535 1,788,754 33,219 Net Change in Fund Balance \$ - \$ - \$ - Fund Balance Beginning of year \$ -	Total expenditures	2,426,722	2,198,712	2,186,037	12,675
over expenditures (2,208,623) (1,755,535) (1,788,754) (33,219) Other Financing Sources 2,208,623 1,755,535 1,788,754 33,219 Total other financing sources 2,208,623 1,755,535 1,788,754 33,219 Net Change in Fund Balance \$ - \$ - \$ - Fund Balance Beginning of year \$ -	Deficiency of revenues				
Other Financing Sources		(2.208.623)	(1.755.535)	(1 788 754)	(33 219)
Operating transfers in 2,208,623 1,755,535 1,788,754 33,219 Total other financing sources 2,208,623 1,755,535 1,788,754 33,219 Net Change in Fund Balance \$ - \$ - \$ - Fund Balance Beginning of year - -	over expenditures	(2,200,023)	(1,755,555)	(1,700,751)	(33,217)
Total other financing sources 2,208,623 1,755,535 1,788,754 33,219 Net Change in Fund Balance \$ - \$ - \$ - Fund Balance Beginning of year - -	Other Financing Sources				
sources 2,208,623 1,755,535 1,788,754 33,219 Net Change in Fund Balance \$ - \$ - \$ - Fund Balance Beginning of year - -	Operating transfers in	2,208,623	1,755,535	1,788,754	33,219
sources 2,208,623 1,755,535 1,788,754 33,219 Net Change in Fund Balance \$ - \$ - \$ - Fund Balance Beginning of year - -	T . 1 . 1 . 5				
Net Change in Fund Balance \$ - \$ \$ - Fund Balance Beginning of year -	_	2 200 (22	1 755 525	1.700.754	22.210
Fund Balance Beginning of year	sources	2,208,623	1,755,535	1,788,754	33,219
Beginning of year	Net Change in Fund Balance	\$ -	\$ -	-	\$ -
<u></u>	Fund Balance				
End of year \$ -	Beginning of year				
End of year \$ -	F. 1 - f			¢.	
	End of year			Ф -	

BUDGETARY COMPARISON SCHEDULE -TITLE III C-2 - HOME DELIVERED MEALS FUND

Terrebonne Council on Aging, Inc.

Houma, Louisiana

For the year ended June 30, 2024

	Budgeted	Amounts		Variance With Final Budget Positive
	Original	Final	Actual	(Negative)
Revenues Intergovernmental Public support	\$ 150,374 46,012	\$ 279,769 46,012	\$ 328,446 52,476	\$ 48,677 6,464
Total revenues	196,386	325,781	380,922	55,141
Expenditures Current: Health and welfare:				
Salaries	1,132,268	1,171,941	1,112,451	59,490
Fringe benefits	247,586	253,191	230,255	22,936
Travel	2,968	5,637	3,709	1,928
Operating services Operating supplies	637,374 261,132	682,940 185,479	531,153 202,254	151,787
Meals	496,000	496,500	526,403	(16,775) (29,903)
ivicais	470,000	470,300	320,403	(27,703)
Total expenditures	2,777,328	2,795,688	2,606,225	189,463
Deficiency of revenues over expenditures	(2,580,942)	(2,469,907)	(2,225,303)	244,604
Other Financing Sources				
Operating transfers in	2,580,942	2,469,907	2,225,303	(244,604)
Total other financing sources	2,580,942	2,469,907	2,225,303	(244,604)
Net Change in Fund Balance	\$ -	\$ -	-	\$ -
Fund Balance Beginning of year				
End of year			\$ -	

BUDGETARY COMPARISON SCHEDULE - RURAL TRANSPORTATION FUND

Terrebonne Council on Aging, Inc.

Houma, Louisiana

For the year ended June 30, 2024

				Variance With Final Budget
	Budgeted	Amounts		Positive
	Original	Final	Actual	(Negative)
Revenues				
Intergovernmental	\$ 450,000	\$ 327,990	\$ 305,333	\$ (22,657)
Charges for services and other	ψ 130,000 -	3,000	5,061	2,061
Total revenues	450,000	330,990	310,394	(20,596)
Expenditures				
Current:				
Health and welfare:				
Salaries	427,137	324,226	339,076	(14,850)
Fringe benefits	93,323	70,011	68,609	1,402
Travel	733	1,434	666	768
Operating services	121,851	99,230	77,952	21,278
Operating supplies	43,023	24,186	26,130	(1,944)
Total expenditures	686,067	519,087	512,433	6,654
Deficiency of revenues over				
expenditures	(236,067)	(188,097)	(202,039)	(13,942)
Other Financing Sources				
Operating transfers in	236,067	188,097	196,367	8,270
Total other financing				
sources	236,067	188,097	196,367	8,270
Net Change in Fund Balance	\$ -	\$ -	(5,672)	\$ (5,672)
Fund Balance Beginning of year			5,672	
Deginning of year			5,072	
End of year			\$ -	

NOTE TO REQUIRED SUPPLEMENTARY INFORMATION BUDGETARY REPORTING

Terrebonne Council on Aging, Inc.

Houma, Louisiana

For the year ended June 30, 2024

The Council adheres to the following procedures in establishing the budgetary data reflected in the financial statements.

- GOEA notifies the Council each year as to the funding levels for each program's award.
- The Council may also obtain funds from agencies other than GOEA and the Council considers the potential revenues to be earned under those grants.
- Projections are made of revenues from other sources based on past trends and data available to form expectations of future revenues.
- The Executive Director prepares a proposed budget based on the expected funding levels and then submits the budget to the Board of Directors for approval.
- The Board of Directors reviews and adopts the budget before May 31 of the current year for the next year.
- The adopted budget is forwarded to the GOEA for final approval.
- All budgetary appropriations lapse at the end of each fiscal year (June 30).
- Budgeted amounts included in the accompanying financial statements include the original adopted budget amounts and all subsequent amendments. There was one amendment during the year.
- Actual amounts are compared to budgeted amounts periodically during the fiscal year as a management control device.
- The Council may transfer funds between line items as often as required but must obtain prior approval from the GOEA for funds received under grants from this state agency. As a part of this grant award, GOEA requires the Council to amend its budget in cases where actual costs for a particular cost category exceeded the budgeted amount by more than 10%. Otherwise, the excess costs could be labeled as unauthorized expenditures.

- Expenditures cannot legally exceed appropriations on an individual fund level.
- The Council has established policies requiring public participation in the budget process.
- The budget for special revenue funds is prepared on a modified accrual basis, consistent with the basis of accounting, for comparability of budgeted and actual revenues and expenditures.
- The budget is prepared on a basis in conformity with accounting principles generally accepted in the United States of America.



SCHEDULE OF CHANGES IN THE COUNCIL'S TOTAL OPEB LIABILITY AND RELATED RATIOS

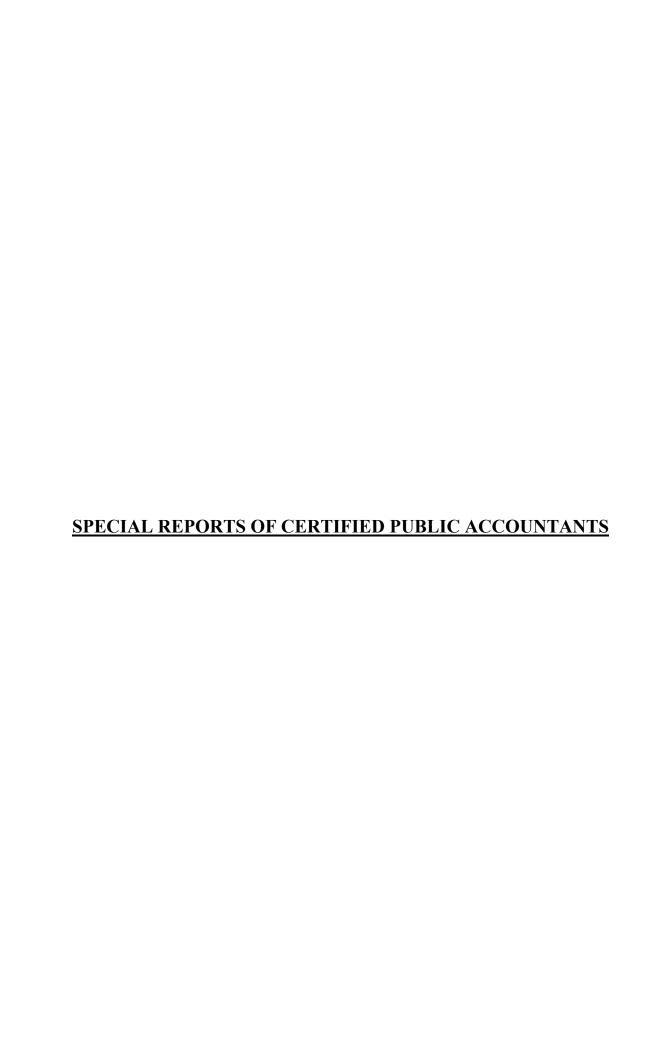
Terrebonne Council on Aging, Inc.

Houma, Louisiana

For the year ended June 30, 2024

	2024	2023	2022	2021	2020	2019	2018
Total OPEB Liability Service cost Interest	\$ 109,048 135,052	\$ 100,292 92,885	\$ 177,573 65,791	\$ 187,927 86,451	\$ 154,560 91,134	\$ 139,476 111,963	\$ 135,414 104,449
Difference between expected and actual experience Changes in assumptions or other inputs Benefit payments	(8,845) (59,217) (71,035)	999,322 (155,152) (60,370)	17,114 (1,041,788) (27,576)	(809,623) 466,787 (29,467)	33,892 340,173 (42,823)	(1,105,977) 699,521 (39,828)	(16,443)
Net Change in Total OPEB Liability	105,003	976,977	(808,886)	(97,925)	576,936	(194,845)	223,420
Total OPEB Liability Beginning of year	3,425,586	2,448,609	3,257,495	3,355,420	2,778,484	2,973,329	2,749,909
End of year	\$ 3,530,589	\$ 3,425,586	\$ 2,448,609	\$ 3,257,495	\$ 3,355,420	\$ 2,778,484	\$ 2,973,329
Covered Employee Payroll	\$ 1,937,373	\$ 1,880,945	\$ 1,566,011	\$ 1,520,399	\$ 1,713,610	\$ 1,663,669	\$ 1,901,247
Total OPEB liability as a percentage of covered employee payroll	<u>182.24</u> %	<u>182.12</u> %	<u>156.36</u> %	<u>214.25</u> %	<u>195.81</u> %	<u>167.01</u> %	<u>156.39</u> %
Notes to Schedule Changes of benefit terms	None	None	None	None	None	None	None
Changes of assumptions and other inputs reflected the effects of changes in the discounts rate each period	<u>3.97</u> %	3.86%	<u>3.69</u> %	<u>1.92</u> %	<u>2.45</u> %	<u>3.13</u> %	<u>3.62</u> %

The schedule is provided beginning with the Council's fiscal year ended June 30, 2018 and is intended to show a ten year trend. Additional years will be reported as they become available.



BALANCE SHEET - GOVERNMENTAL FUND - GENERAL FUND PROGRAMS

Terrebonne Council on Aging, Inc.

Houma, Louisiana

June 30, 2024

	Programs of the General Fund			
	Ad Valorem	Act 735		
	Tax Monies	Monies	Totals	
Assets				
Cash	\$ 4,435,912	\$ -	\$ 4,435,912	
Investments	3,610,897	-	3,610,897	
Other receivables	1,262	_	1,262	
Due from other funds	(236,573)	300,000	63,427	
Advances to component unit	183,691	<u> </u>	183,691	
Total assets	\$ 7,995,189	\$ 300,000	\$ 8,295,189	
Liabilities				
Accounts payable and accrued expenditures	\$ 1,182,181	\$ -	\$ 1,182,181	
Due to other funds	333,395	<u>-</u>	333,395	
Total liabilities	1,515,576		1,515,576	
Fund Balance				
Nonspendable:				
Advances to component unit	183,691	-	183,691	
Committed:				
Litigation	150,000	-	150,000	
St. George Property Development	2,000,000	-	2,000,000	
Assigned:				
Retiree health insurance	3,530,589	-	3,530,589	
Subsequent year's expenditures	491,682	-	491,682	
Compensated absences	127,296	_	127,296	
Special projects	26,130	-	26,130	
Unassigned	(29,775)	300,000	270,225	
Total fund balance	6,479,613	300,000	6,779,613	
Total liabilities and fund balance	\$ 7,995,189	\$ 300,000	\$ 8,295,189	

$\frac{STATEMENT\ OF\ REVENUES,\ EXPENDITURES,\ AND\ CHANGES\ IN\ FUND}{BALANCE\ -\ GOVERNMENTAL\ FUND\ -\ GENERAL\ FUND\ PROGRAMS}$

Terrebonne Council on Aging, Inc.

Houma, Louisiana

For the year ended June 30, 2024

Ad Valorem Act 735	tals
Tax Monies Monies To	tais
Revenues	
Intergovernmental:	
State of Louisiana:	
	00,000
	58,086
	00,000
	64,088
	95,914
Public support:	
Contributions 3,202 -	3,202
Miscellaneous:	
Other <u>34,612</u> -	34,612
Total revenues 8,155,902 100,000 8,2	55,902
Expenditures	
Current:	
Health and welfare:	
	78,002
	62,659
Travel 4,240 -	4,240
	07,965
	74,463
	70,563
Meals	-
Capital outlay 1,180,425 - 1,1	80,425
Total expenditures 3,178,317 - 3,1	78,317
Excess (deficiency) of revenues	
over expenditures <u>4,977,585</u> <u>100,000</u> <u>5,0</u>	77,585
Other Financing Sources (Uses)	
	10,091
	10,813
	10,959)
Total other financing	
	90,055)
Net Change in Fund Balance (112,470) 100,000	12,470)
Fund Balance	
	92,083
End of year \$ 6,479,613 \$ 300,000 \$ 6,7	79,613

COMBINING BALANCE SHEET - NONMAJOR GOVERNMENTAL FUNDS

Terrebonne Council on Aging, Inc.

Houma, Louisiana

June 30, 2024

	Special Revenue Funds									
	Title I Area A Adminis Fui	gency stration	Title III C - AAA Vaccination Fund	Title III C-1 - Congregate Meals Fund	Title III D - Preventive Health Fund	Title III E - National Family Caregiver Program Fund	Title III C - Expanding the Public Health Fund			
Assets										
Cash	\$	-	\$ -	\$ -	\$ -	\$ -	\$ 3,840			
Contracts receivable		-	-	-	-	-	-			
Other receivables		-	-	- 22 170	4 402	1 477	- 6.517			
Due from other funds			572	23,178	4,403	1,477	6,517			
Total assets	\$		\$ 572	\$ 23,178	\$ 4,403	\$ 1,477	\$ 10,357			
Liabilities Accounts payable and accrued expenditures	\$	-	\$ -	\$ 23,178	\$ -	\$ 1,477	\$ 3,840			
Fund Balances (Deficit) Assigned for:										
Utility assistance		_	_	_	_	_	_			
Special revenue purposes			572		4,403		6,517			
Total fund balances			572		4,403		6,517			
Total liabilities and fund balances	\$		\$ 572	\$ 23,178	\$ 4,403	\$ 1,477	\$ 10,357			

Special	Revenue	Funde
Special	Revenue	runas

F	elping Hands Fund	Wr Do	ong oor vice	Senior RX Fund		RX Special		Medicare Improvement for Patients and Providers Act		Schriever Senior Center Fund		Capital Projects Fund		Totals	
\$	1,351	\$	- - - -	\$	32,101 16,845 11,826	\$	450 - 200 72,264	\$	3,000 930 26,783	\$	- - 2,442	\$ 9,	- - - 799	\$ 1	4,290 35,101 17,975 160,612
\$	1,351	\$		\$	60,772	\$	72,914	\$	30,713	\$	2,442	\$ 9,	799	\$ 2	217,978
\$	-	\$	-	\$	3,089	\$	3,886	\$	235	\$	-	\$	-	\$	35,705
	1,351		-		- 57 (92		-		20.479		2 442	0.7	- 700	1	1,351
	1 251				57,683		69,028		30,478		2,442		799		180,922
	1,351				57,683		69,028		30,478		2,442	9,	799_		182,273
\$	1,351	\$	_	\$	60,772	\$	72,914	\$	30,713	\$	2,442	\$ 9,	799	\$ 2	217,978

COMBINING STATEMENT OF REVENUES, EXPENDITURES, AND CHANGES IN FUND BALANCES - NONMAJOR GOVERNMENTAL FUNDS

Terrebonne Council on Aging, Inc.

Houma, Louisiana

For the year ended June 30, 2024

	Special Revenue Funds							
	Title III C - Area Agency Administration Fund	Title III C - AAA Vaccination Fund	Title III C-1 - Congregate Meals Fund	Title III D - Preventive Health Fund	Title III E - National Family Caregiver Program Fund	Title III C - Expanding the Public Health Fund		
Revenues								
Intergovernmental: State of Louisiana: Governor's Office of Elderly Affairs Terrebonne Parish Consolidated Government	\$ 23,465	\$ -	\$ 208,683	\$ 10,250	\$ 63,628	\$ 27,000		
Public support:	_	_	_	_	_	_		
Contributions Miscellaneous:	-	-	16,690	-	-	-		
Other	-	-	-	-	-	-		
Program income								
Total revenues	23,465		225,373	10,250	63,628	27,000		
Expenditures Current: Health and welfare:								
Salaries	43,521	-	340,561	-	65,034	-		
Fringe benefits Travel	9,878 204	- 15	76,413 2,251	-	16,706 2,676	-		
Operating services	10,255	-	2,231	-	5,994	32,900		
Operating supplies	1,593	-	61,627	-	904	40		
Other costs Meals	-	-	132,056	10,376	66,067	-		
Capital outlay	<u> </u>	<u>-</u> _	2,040		<u></u> _	2,485		
Total expenditures	65,451	15	836,390	10,376	157,381	35,425		
Excess (deficiency) of revenues over								
expenditures	(41,986)	(15)	(611,017)	(126)	(93,753)	(8,425)		
Other Financing Sources (Uses) Operating transfers in Operating transfers out	41,986	- -	611,017	2,138	93,753	- 		
Total other financing sources (uses)	41,986		611,017	2,138	93,753			
Net Change in Fund Balances	-	(15)	-	2,012	-	(8,425)		
Fund Balances (Deficit) Beginning of year		587		2,391		14,942		
End of year	\$ -	\$ 572	\$ -	\$ 4,403	\$ -	\$ 6,517		

Special Revenue Funds							
Helping Hands Fund	No Wrong Door Service	Senior RX Fund	Special Fund	Medicare Improvement for Patients and Providers Act	Schriever Senior Center Fund	Capital Projects Fund	Totals
\$ -	\$ -	\$ 75,887	\$ -	\$ 27,990	\$ -	\$ -	\$ 436,903
1,375	-	-	-	-	-	-	1,375
-	-	-	16,208	-	-	-	32,898
	<u>-</u>		14,459 6,999	<u> </u>	1,528		14,459 8,527
1,375		75,887	37,666	27,990	1,528		494,162
-	-	77,533 18,257	83,460 26,022	2,934 741	-	-	613,043 148,017
_	_	318	589	16	_	_	6,069
-	-	5,289	10,989	453	-	-	287,322
10.050	-	4,953	27,339	77	1,257	-	97,790
10,050	-	-	10,308	-	-	-	96,801 132,056
-	-	-	-	- -		-	4,525
10,050		106,350	158,707	4,221	1,257		1,385,623
(8,675)		(30,463)	(121,041)	23,769	271		(891,461)
13,304 (3,512)	(7,301)	<u>-</u>	138,337	<u>-</u>	<u>-</u>	<u>-</u>	900,535 (10,813)
9,792	(7,301)		138,337				889,722
1,117	(7,301)	(30,463)	17,296	23,769	271	-	(1,739)
234	7,301	88,146	51,732	6,709	2,171	9,799	184,012
\$ 1,351	\$ -	\$ 57,683	\$ 69,028	\$ 30,478	\$ 2,442	\$ 9,799	\$ 182,273

SCHEDULE OF COMPENSATION, BENEFITS, AND OTHER PAYMENTS TO AGENCY HEAD OR CHIEF EXECUTIVE OFFICER

Terrebonne Council on Aging, Inc.

Houma, Louisiana

For the year ended June 30, 2024

Agency Head Name: Michel Claudet, Executive Director

Purpose	
Salary	\$ 181,749
Benefits - insurance	-
Benefits - retirement	-
Benefits - other	-
Car allowance	648
Vehicle provided by government	-
Per diem	-
Reimbursements	-
Unvouchered expenses	113
Travel	-
Registration fees	-
Conference travel	-
Continuing professional education fees	-
Housing	-
Meals	
	\$ 182,510

COMPARATIVE STATEMENT OF CAPITAL ASSETS AND CHANGES IN CAPITAL ASSETS

Terrebonne Council on Aging, Inc.

Houma, Louisiana

For the year ended June 30, 2024

	Balance July 1, 2023 Additions		Adjustments/ Deletions	Balance June 30, 2024	
Capital Assets, at Cost:					
Land	\$ 1,694,456	\$ -	\$ -	\$ 1,694,456	
Buildings and leasehold improvements Office furniture, fixtures, equipment,	9,746,130	447,091	(2,087)	10,191,134	
and other	690,952	57,827	(41,816)	706,963	
Vehicles, machinery, and equipment	2,110,751	680,032	(294,979)	2,495,804	
Total capital assets	\$ 14,242,289	\$ 1,184,950	\$ (338,882)	\$ 15,088,357	
Investment in Capital Assets: Property acquired with funds from -					
General and other funds	\$ 9,145,126	\$ 1,184,950	\$ (338,882)	\$ 9,991,194	
Capital Projects Fund	4,925,092	-	-	4,925,092	
Title III C - 1 - Congregate Meals	-	-	-	-	
Title III F - Disease Prevention and Health Promotion Services					
Senior citizens	161,918		_	161,918	
Senior Rx	101,710		_	101,710	
Disaster assistance	10,153	-	-	10,153	
Total investment in capital assets	\$ 14,242,289	\$ 1,184,950	\$ (338,882)	\$ 15,088,357	

UNITS OF SERVICE

Terrebonne Council on Aging, Inc.

Houma, Louisiana

For the years ended June 30, 2024 and 2023

(Unaudited)

	Uni	its
	2024	2023
Title III D. Supportive Services Fund.		
Title III B - Supportive Services Fund: Counseling		1,309
Information and assistance	2,697	1,765
Personal care	13,706	8,733
Outreach	30	604
Homemaker		9,907
	17,748	32,299
Transportation	39,267 65	32,299
Legal Material aid		_
	13,597	15,581
Visiting	6	051
Telephone	73	951 554
Utility assistance	539	554
Wellness	18,204	13,259
Public education	27	-
Title III C-1 - Congregate Meals Fund:		
Congregate meals	34,551	27,047
Title III C-2 - Home Delivered Meals Fund:		
Home delivered meals	136,645	122,408
Title III E - National Family Caregiver Program Fund:		
Information and assistance	444	328
Caregiver services	3,107	2,327
Material aid	418	418
TICHTIANA WAY	110	.10

	Uni	ts
	2024	2023
Local		
Caregiver services	20,498	8,852
Home delivered meals	2,665	2,531
Material aid	3,170	3,184
Transportation	7,315	6,538
Other	229	741
Other		
Health promotion and disease prevention	4,524	3,269
Nutrition education	18	21
Public education	-	76
Counseling	2,478	-
Recreation	15,384	14,932



INDEPENDENT AUDITOR'S REPORT ON INTERNAL CONTROL OVER FINANCIAL REPORTING AND ON COMPLIANCE AND OTHER MATTERS BASED ON AN AUDIT OF FINANCIAL STATEMENTS PERFORMED IN ACCORDANCE WITH GOVERNMENT AUDITING STANDARDS

To the Board of Directors, Terrebonne Council on Aging, Inc., Houma, Louisiana.

We have audited, in accordance with the auditing standards generally accepted in the United States of America and the standards applicable to financial audits contained in *Government Auditing Standards* issued by the Comptroller General of the United States of America, the financial statements of the governmental activities, the aggregate discretely presented component unit, each major fund, and the aggregate remaining fund information of the Terrebonne Council on Aging, Inc. (the "Council"), a component unit of the Terrebonne Parish Consolidated Government, State of Louisiana, as of and for the year ended June 30, 2024, and the related notes to the financial statements, which collectively comprise the Primary Government's basic financial statements and have issued our report thereon dated December 19, 2024.

Report on Internal Control Over Financial Reporting

In planning and performing our audit of the financial statements, we considered the Council's internal control over financial reporting (internal control) as a basis for designing audit procedures that are appropriate in the circumstances for the purpose of expressing our opinion on the financial statements, but not for the purpose of expressing an opinion on the effectiveness of the Council's internal control. Accordingly, we do not express an opinion on the effectiveness of the Council's internal control.

A deficiency in internal control exists when the design or operation of a control does not allow management or employees, in the normal course of performing their assigned functions, to prevent or detect and correct misstatements on a timely basis. A material weakness is a deficiency or combination of deficiencies in internal control, such that there is a reasonable possibility that a material misstatement of the Council's financial statements will not be prevented or detected and corrected on a timely basis. A significant deficiency is a deficiency, or a combination of deficiencies, in internal control that is less severe than a material weakness, yet important enough to merit attention of those charged with governance.

Our consideration of internal control was for the limited purpose described in the first paragraph of this section and was not designed to identify all deficiencies in internal control that are material weaknesses or significant deficiencies. Given those limitations, during our audit we did not identify any deficiencies in internal control that we consider to be material weaknesses. However, material weaknesses or significant deficiencies may exist that were not identified.

Report on Compliance and Other Matters

As part of obtaining reasonable assurance about whether the Council's financial statements are free of material misstatement, we performed tests of its compliance with certain provisions of laws, regulations, contracts and grant agreements, noncompliance with which could have a direct and material effect on the financial statements. However, providing an opinion on compliance with those provisions was not an objective of our audit, and accordingly, we do not express such an opinion. The results of our tests disclosed no instances of noncompliance or other matters that are required to be reported under *Government Auditing Standards*.

Purpose of this Report

The purpose of this report is solely to describe the scope of our testing of internal control and compliance and the results of that testing, and not to provide an opinion on the effectiveness of the Council's internal control or on compliance. This report is an integral part of an audit performed in accordance with *Government Auditing Standards* in considering the entity's internal control and compliance. Accordingly, this communication is not suited for any other purpose.

Certified Public Accountants.

Bourgeois Bennett, L.L.C.

Houma, Louisiana, December 19, 2024.



INDEPENDENT AUDITOR'S REPORT ON COMPLIANCE FOR EACH MAJOR PROGRAM AND ON INTERNAL CONTROL OVER COMPLIANCE REQUIRED BY THE UNIFORM GUIDANCE

To the Board of Directors,

Terrebonne Council on Aging, Inc.,

Houma, Louisiana.

Report on Compliance for Each Major Federal Program

Opinion of Each Major Federal Program

We have audited the compliance of the Terrebonne Council on Aging, Inc., (the "Council") a component unit of Terrebonne Parish Consolidated Government, State of Louisiana with the types of compliance requirements described in the *OMB Compliance Supplement* that could have a direct and material effect on each of the Council's major federal programs for the year ended June 30, 2024. The Council's major federal programs are identified in the summary of auditor's results section of the accompanying schedule of findings and questioned costs.

In our opinion, the Council complied, in all material respects, with the types of compliance requirements referred to above that could have a direct and material effect on its major federal program for the year ended June 30, 2024.

Basis for Opinion of Each Major Federal Program

We conducted our audit of compliance in accordance with auditing standards generally accepted in the United States of America; the standards applicable to financial audits contained in Government Auditing Standards, issued by the Comptroller General of the United States; and the audit requirements of the Title 2 U.S. Code of Federal Regulations Part 200, Uniform Administrative Requirements, Cost Principles, and Audit Requirements for Federal Awards (Uniform Guidance). Our responsibility under those standards and the Uniform Guidance are further described in the Auditor's Responsibilities for the Audit of Compliance section of our report.

We are required to be independent of the Council and to meet our other ethical responsibilities, in accordance with relevant ethical requirements relating to our audit. We believe that the audit evidence we have obtained is sufficient and appropriate to provide a basis for our opinion on compliance for each major federal program. Our audit does not provide a legal determination of the Council's compliance with the compliance requirements referred to above.

Responsibilities of Management for Compliance

Management is responsible for compliance with the requirements referred to above and for design, implementation, and maintenance of effective internal control over compliance with the requirements of laws, statutes, regulations, rules, and provisions of contracts or grant agreements applicable to the Council's federal programs.

Auditor's Responsibilities for the Audit of Compliance

Our objectives are to obtain reasonable assurance about whether material noncompliance with the compliance requirements referred to above occurred, whether due to fraud or error, and express an opinion on the Council's compliance based on our audit. Reasonable assurance is a high level of assurance but is not absolute assurance and therefore is not a guarantee that an audit conducted in accordance with generally accepted auditing standards, *Government Auditing Standards*, and the Uniform Guidance will always detect material noncompliance when it exists. The risk of not detecting material noncompliance resulting from fraud is higher than from that resulting from error, as fraud may involve collusion, forgery, intentional omissions, misrepresentations, or the override of internal control. Noncompliance with the compliance requirements referred to above is considered material if there is substantial likelihood that, individually or in the aggregate, it would influence the judgement made by a reasonable user of the report on compliance about the Council's compliance with the requirements of each major federal program as a whole.

In performing an audit in accordance with generally accepted auditing standards, Government Auditing Standards, and the Uniform Guidance, we:

- Exercise professional judgement and maintain professional skepticism throughout the audit.
- Identify and assess the risks of material noncompliance, whether due to fraud or error, and design and perform audit procedures responsive to those risk. Such procedures include examining, on a test basis, evidence regarding the Council's compliance with the compliance requirements referred to above and performing such other procedures as we considered necessary in the circumstances.
- Obtain an understanding of the Council's internal control over compliance relevant to the audit in order to design audit procedures that are appropriate in the circumstances and to test and report on internal control over compliance in accordance with the Uniform Guidance, but not for the purpose of expressing an opinion on the effectiveness of the Council's internal control over compliance. Accordingly, no such opinion is expressed.

We are required to communicate with those charged with governance regarding, among other matters, the planned scope and timing of the audit and any significant deficiencies and material weaknesses in internal control over compliance that we identified during the audit.

Report on Internal Control Over Compliance

A deficiency in internal control over compliance exists when the design or operation of a control over compliance does not allow management or employees, in the normal course of performing their assigned functions, to prevent, or detect and correct, noncompliance with a type of compliance requirement of a federal program on a timely basis. A material weakness in internal control over compliance is a deficiency, or combination of deficiencies, in internal control over compliance, such that there is a reasonable possibility that material noncompliance with a type of compliance requirement of a federal program will not be prevented, or detected and corrected, on a timely basis. A significant deficiency in internal control over compliance is a deficiency, or a combination of deficiencies, in internal control over compliance with a type of compliance requirement of a federal program that is less severe than a material weakness in internal control over compliance, yet important enough to merit attention by those charged with governance.

Our consideration of the internal control over compliance was for the limited purpose described in the Audit of Compliance section above and was not designed to identify all deficiencies in internal control over compliance that might be material weaknesses or significant deficiencies in internal control over compliance. Given those limitations, during our audit we did not identify any deficiencies in internal control over compliance that we consider to be material weakness, as defined above. However, material weaknesses or significant deficiencies in internal control over compliance may exist that have not been identified.

Our audit was not designed for the purpose of expressing an opinion on the effectiveness of internal control over compliance. Accordingly, no such opinion is expressed.

The purpose of this report on internal control over compliance is solely to describe the scope of our testing of internal control over compliance and the results of that testing based on the requirements of Uniform Guidance. Accordingly, this report is not suitable for any other purpose.

Certified Public Accountants.

Bourgeois Bennett, L.L.C.

Houma, Louisiana, December 19, 2024.

SCHEDULE OF EXPENDITURES OF FEDERAL AWARDS

Terrebonne Council on Aging, Inc.

Houma, Louisiana

For the year ended June 30, 2024

Federal Grantor/Pass Through Grantor/Program Title	Federal Assistance Listing	Grant Year Ended	Program or Award Amount	Federal Revenue Recognized	Federal Expenditures	Subrecipients	
Department of Transportation Pass-Through Program From: Louisiana Department of Transportation and Development Enhanced Mobility of Seniors and Individuals with Disabilities	20.513	6/30/2024	\$ 358,086	\$ 358,086	\$ 358,086	\$ -	
Louisiana Department of Transportation and Development Terrebonne Parish Consolidated Government: Public Transportation Operating Assistance Program for the Non-urbanized Area Total Department of Transportation	20.509	6/30/2024	327,990 686,076	305,333 663,419	305,333 663,419	<u>-</u>	
Department of Health and Human Services: Administration on Aging: Pass-Through Program From: Louisiana Governor's Office of Elderly Affairs: Aging Cluster:							
Title III, Part B - Supportive Services and Senior Centers Title III, Part B - Supportive Services	93.044	6/30/2024	96,878	96,878	96,878	-	
and Senior Centers STPH Title III, Part B - Supportive Services and Senior Centers	93.044	6/30/2024	27,000	27,000	27,000	-	
American Rescue Plan	93.044	6/30/2024	49,259	49,259	49,259		
Subtotal FAL #93.044			173,137	173,137	173,137		
Title III, Part C - Nutrition Services - (Area Agency Administration) Title III, Part C - Nutrition Services - (Area Agency Administration)	93.045	6/30/2024	4,500	4,500	4,500	-	
(Area Agency Administration) American Rescue Plan Title III. Part C-1 - Nutrition Services -	93.045	6/30/2024	13,183	13,183	13,183	-	
(Congregate Meals) Title III, Part C-1 - Nutrition Services - (Congregate Meals)	93.045	6/30/2024	112,603	112,603	112,603	-	
American Rescue Plan	93.045	6/30/2024	32,682	32,682	32,682	-	
Title III, Part C-2 - Nutrition Services - (Home Delivered Meals) Title III, Part C-2 - Nutrition Services -	93.045	6/30/2024	114,607	114,607	114,607	-	
(Home Delivered Meals) American Rescue Plan	93.045	6/30/2024	32,702	32,702	32,702		
Subtotal FAL #93.045			310,277	310,277	310,277		
Nutrition Services Incentive Program	93.053	6/30/2024	138,353	138,353	138,353		
Total Aging Cluster			621,767	621,767	621,767		

Department of Health and Human Services: (Continued) Administration on Aging: (Continued) Pass-Through Program From: (Continued) Special Programs for the Aging: Title III, Part D - Preventive Health Services 93.043 6/30/2024 6,636 6,636 6,636 6,636 - Title III, Part D - Preventive Health Services 7.1	Federal Grantor/Pass Through Grantor/Program Title	Federal Assistance Listing	Grant Year Ended	Program or Award Amount	Federal Revenue Recognized	Federal Expenditures	Subrecipients
Administration on Aging: (Continued) Pass-Through Program From: (Continued) Special Programs for the Aging: Title III, Part D - Preventive Health Services 93.043 6/30/2024 6,636 6,636 6,636 - Title III, Part D - Preventive Health Services 93.043 6/30/2024 3,626 3,626 3,626 - Title III, Part E - National Family Caregiver Program 93.052 6/30/2024 41,191 41,191 41,191 - Title III, Part E - National Family Caregiver Program 93.052 6/30/2024 6,633 6,633 6,633 - Medical Enrollment Assistance Program 93.071 6/30/2024 51,150 27,075 27,075 - Total Department of Health and Human Services 109.236 85,161 85,161 - Totals	Department of Health and Human Services: (Continued)						
Pass-Through Program From: (Continued) Louisiana Governor's Office of Elderly Affairs: (Continued) Special Programs for the Aging: Title III, Part D - Preventive Health							
Louisiana Governor's Office of Elderly Affairs: (Continued) Special Programs for the Aging: Title III, Part D - Preventive Health Services 93.043 6/30/2024 6,636 6,636 6,636 - Title III, Part D - Preventive Health Services American Rescue Plan 93.043 6/30/2024 3,626 3,626 3,626 - Title III, Part E - National Family Caregiver Program 93.052 6/30/2024 41,191 41,191 41,191 - Title III, Part E - National Family Caregiver Program 93.052 6/30/2024 6,633 6,633 6,633 - Medical Enrollment Assistance Program 93.071 6/30/2024 51,150 27,075 27,075 - Total Department of Health and Human Services 109,236 85,161 85,161 - Totals Totals Totals Totals Total Department of Health and Human Services 109,236 85,161 85,161 - Totals Totals Total Department of Health and Human Services 109,236 85,161 85,161 - Totals Totals Total Department of Health and Human Services 109,236 85,161 85,161 - Totals Totals Total Department of Health and Human Services 109,236 85,161 85,161 - Totals Totals Totals Total Department of Health and Human Services 109,236 85,161 85,161 - Totals Total Department of Health and Human Services Totals Tot							
Special Programs for the Aging: Title III, Part D - Preventive Health Services 93.043 6/30/2024 6,636 6,636 6,636 6,636 - Title III, Part D - Preventive Health Services American Rescue Plan 93.043 6/30/2024 3,626 3,626 3,626 - Title III, Part E - National Family Caregiver Program 93.052 6/30/2024 41,191 41,191 41,191 - Title III, Part E - National Family Caregiver Program American Rescue Plan 93.052 6/30/2024 6,633 6,633 6,633 - Medical Enrollment Assistance Program 93.071 6/30/2024 51,150 27,075 27,075 - Total Department of Health and Human Services 109,236 85,161 85,161 - Totals							
Services 93.043 6/30/2024 6,636 6,636 6,636 - Title III, Part D - Preventive Health Services American Rescue Plan 93.043 6/30/2024 3,626 3,626 3,626 - Title III, Part E - National Family Caregiver Program 93.052 6/30/2024 41,191 41,191 41,191 - Title III, Part E - National Family Caregiver Program - American Rescue Plan 93.052 6/30/2024 6,633 6,633 6,633 - Medical Enrollment Assistance Program 93.071 6/30/2024 51,150 27,075 27,075 - Total Department of Health and Human Services 109,236 85,161 85,161 - Totals T							
Title III, Part D - Preventive Health Services American Rescue Plan 93.043 6/30/2024 3,626 3,626 - Title III, Part E - National Family Caregiver Program 93.052 6/30/2024 41,191 41,191 41,191 - Title III, Part E - National Family Caregiver Program Caregiver Program American Rescue Plan 93.052 6/30/2024 6,633 6,633 6,633 - Medical Enrollment Assistance Program 93.071 6/30/2024 51,150 27,075 27,075 - Total Department of Health and Human Services 109,236 85,161 85,161 - Totals	Title III, Part D - Preventive Health						
Services	Services	93.043	6/30/2024	6,636	6,636	6,636	-
American Rescue Plan 93.043 6/30/2024 3,626 3,626 3,626 - Title III, Part E - National Family Caregiver Program 93.052 6/30/2024 41,191 41,191 41,191 - Title III, Part E - National Family Caregiver Program 93.052 6/30/2024 6,633 6,633 6,633 - American Rescue Plan 93.052 6/30/2024 51,150 27,075 27,075 - Total Department of Health and Human Services 109,236 85,161 85,161 - Totals	Title III, Part D - Preventive Health						
Title III, Part E - National Family Caregiver Program 93.052 6/30/2024 41,191 41,191 41,191 - Title III, Part E - National Family Caregiver Program American Rescue Plan 93.052 6/30/2024 6,633 6,633 6,633 - Medical Enrollment Assistance Program 93.071 6/30/2024 51,150 27,075 27,075 - Total Department of Health and Human Services 109,236 85,161 85,161 - Totals							
Caregiver Program 93.052 6/30/2024 41,191 41,191 41,191 - Title III, Part E - National Family Caregiver Program - American Rescue Plan 93.052 6/30/2024 6,633 6,633 6,633 - Medical Enrollment Assistance Program 93.071 6/30/2024 51,150 27,075 27,075 - Total Department of Health and Human Services 109,236 85,161 85,161 -		93.043	6/30/2024	3,626	3,626	3,626	-
Title III, Part E - National Family Caregiver Program American Rescue Plan 93.052 6/30/2024 6,633 6,633 6,633 - Medical Enrollment Assistance Program 93.071 6/30/2024 51,150 27,075 27,075 - Total Department of Health and Human Services 109,236 85,161 85,161 - Totals							
Caregiver Program			6/30/2024	41,191	41,191	41,191	-
American Rescue Plan 93.052 6/30/2024 6,633 6,633 6,633 - Medical Enrollment Assistance Program 93.071 6/30/2024 51,150 27,075 27,075 - Total Department of Health and Human Services 109,236 85,161 85,161 - Totals							
Medical Enrollment Assistance Program 93.071 6/30/2024 51,150 27,075 27,075 - Total Department of Health and Human Services 109,236 85,161 85,161 - Totals			c/20/2024				-
Total Department of Health and Human Services 109,236 85,161 85,161 - Totals	American Rescue Plan	93.052	6/30/2024	6,633	6,633	6,633	-
Human Services 109,236 85,161 85,161 - Totals	Medical Enrollment Assistance Program	93.071	6/30/2024	51,150	27,075	27,075	-
Human Services 109,236 85,161 85,161 - Totals							
Totals	Total Department of Health and						
	Human Services			109,236	85,161	85,161	
	Totals						
				\$ 1,417,079	\$ 1,370,347	\$ 1,370,347	\$ -

See notes to Schedule of Expenditures of Federal Awards.

NOTES TO SCHEDULE OF EXPENDITURES OF FEDERAL AWARDS

Terrebonne Council on Aging, Inc.

Houma, Louisiana

June 30, 2024

Note 1 - BASIS OF PRESENTATION

The accompanying schedule of expenditures of federal awards (the SEFA) includes the federal award activity of the Terrebonne Council on Aging, Inc. (the "Council") under programs of the federal government for the year ended June 30, 2024. The information in the SEFA is presented in accordance with the requirements of Uniform Guidance. Because the SEFA presents only a selected portion of the operation of the Council it is not intended to and does not present the financial position, changes in net position, or cash flows of the Council.

Note 2 - SUMMARY OF SIGNIFICANT ACCOUNTING POLICIES

- (1) Expenditures reported on the SEFA are reported on the accrual basis of accounting. Such expenditures are recognized following the cost principles contained in the Uniform Guidance, wherein certain types of expenditures are not allowable or are limited as to reimbursement.
- (2) The Council has elected not to use the 10% *de minimis* indirect cost rate as allowed under the Uniform Guidance.

Note 3 - SUBRECIPIENTS

The Terrebonne Council on Aging, Inc. did not pass-through any of its federal awards to a subrecipient during the fiscal year.

Note 4 - FINDINGS OF NONCOMPLIANCE

There were no federal award findings or questioned costs reported during the audit for the year ended June 30, 2024.

SCHEDULE OF FINDINGS AND QUESTIONED COSTS

Terrebonne Council on Aging, Inc.

Houma, Louisiana

For the year ended June 30, 2024

Section I Summary of Auditor's Results

a)	Financial Statements				
	Type of auditor's report issued: Unmodified				
	Internal control over financial reporting:				
	• Material weakness(es) identified?		Yes	X	No
	 Significant deficiency(ies) identified that are not considered to be a material weakness? 		Yes	X	None reported
	Noncompliance material to financial statements noted?		Yes	X	No
b)	Federal Awards				
	Internal control over major programs:				
	• Material weakness(es) identified?		Yes	X	No
	 Significant deficiency(ies) identified that are not considered to be a material weakness? 		Yes	X	None reported
	Type of auditor's report issued on compliance for major	r prog	grams	: Ur	modified
	 Any audit findings disclosed that are required to be reported in accordance with Uniform Guidance Requirements? 		Yes	X	No
	_				-

Section I Summary of Auditor's Results (Continued)

c) Identification of Major Programs:

Federal		
Assistance		
Listing	Name of Federal Program	
Aging Cluster		
93.044	Title III, Part B - Supportive Services	
	and Senior Center	
93.045	Title III, Part C - Nutrition Services	
93.053	Nutrition Services Incentive Program	
	used to distinguish e A and Type B programs: <u>\$750,000</u>	
Auditee qualified	l as a low-risk auditee? X Yes No	

Section II Financial Statement Findings

No financial statement findings were reported during the audit of the financial statements for the year ended June 30, 2024.

Section III Federal Award Findings and Questioned Costs

There were no federal award findings or questioned costs reported during the audit for the year ended June 30, 2024.



SCHEDULE OF PRIOR YEAR FINDINGS AND QUESTIONED COSTS

Terrebonne Council on Aging, Inc.

Houma, Louisiana

For the year ended June 30, 2024

Section I Internal Control Over Financial Reporting and Compliance and Other Matters Material to the Basic Financial Statements

Internal Control Over Financial Reporting

No material weaknesses were reported during the audit for the year ending June 30, 2023.

No significant deficiencies were reported during the audit for the year ending June 30, 2023.

Compliance and Other Matters

No compliance findings material to the Council's financial statements were reported during the audit for the year ended June 30, 2023.

Section II Internal Control and Compliance Material to Federal Awards

There were no federal award findings or questioned costs reported during the audit for the year ended June 30, 2023.

Section III Management Letter

A management letter was not issued in connection with the audit for the year ended June 30, 2023.

MANAGEMENT'S CORRECTIVE ACTION PLAN

Terrebonne Council on Aging, Inc.

Houma, Louisiana

For the year ended June 30, 2024

Section I Internal Control Over Financial Reporting and Compliance and Other Matters Material to the Basic Financial Statements

Internal Control Over Financial Reporting

No material weaknesses were reported during the audit for the year ending June 30, 2024.

No significant deficiencies were reported during the audit for the year ending June 30, 2024.

Compliance and Other Matters

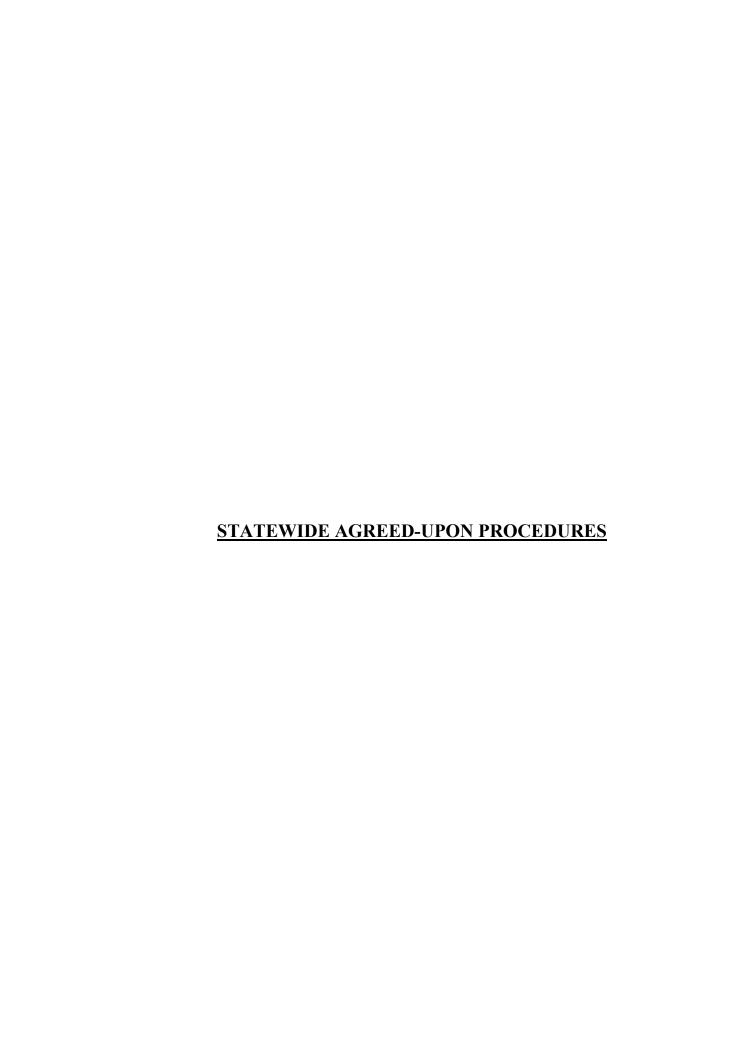
No compliance findings material to the Council's financial statements were reported during the audit for the year ended June 30, 2024.

Section II Internal Control and Compliance Material to Federal Awards

There were no federal award findings on questioned costs reported during the audit for the year ended June 30, 2024.

Section III Management Letter

A management letter was not issued in connection with the audit for the year ended June 30, 2024.





INDEPENDENT ACCOUNTANT'S REPORT ON APPLYING AGREED-UPON PROCEDURES

To the Board of Directors,

Terrebonne Council on Aging, Inc.,

Houma, Louisiana.

We have performed the procedures described in Schedule 9 on the control and compliance (C/C) areas identified in the Louisiana Legislative Auditor's (LLA) Statewide Agreed-Upon Procedures (SAUP) for the fiscal period July 1, 2023 through June 30, 2024. Terrebonne Council on Aging, Inc. (the "Council") management is responsible for those C/C areas identified in the SAUPs.

The Council has agreed to and acknowledged that the procedures performed are appropriate to meet the intended purpose of the engagement, which is to perform specified procedures on the C/C areas identified in the LLA's SAUPs for the fiscal period July 1, 2023 through June 30, 2024. Additionally, LLA has agreed to and acknowledged that the procedures performed are appropriate for its purpose. This report may not be suitable for any other purpose. The procedures performed may not address all the items of interest to a user of this report and may not meet the needs of all users of this report and, as such, users responsible for determining whether the procedures performed are appropriate for their purposes.

The procedures and associated findings are described in Schedule 9.

We were engaged by the Council to perform this agreed-upon procedures engagement and conducted our engagement in accordance with the attestation standards established by the American Institute of Certified Public Accountants and applicable standards of *Government Auditing Standards*. We were not engaged to and did not conduct an examination or review engagement, the objective of which would be the expression of an opinion or conclusion, respectively, on these C/C areas identified in the SAUPs. Accordingly, we do not express such an opinion or conclusion. Had we performed additional procedures, other matters might have come to our attention that would have been reported to you.

We are required to be independent of the Council and to meet our other ethical responsibilities, in accordance with the relevant ethical requirements related to our agreed-upon procedures engagement.

This report is intended solely to describe the scope of testing performed on those C/C areas identified in the SAUPs, and the result of that testing, and not to provide an opinion on control or compliance. Accordingly, this report is not suitable for any other purpose. Under Louisiana Revised Statue 24:513, this report is distributed by the LLA as a public document.

Certified Public Accountants

Bourgeois Bennett, L.L.C.

Houma, Louisiana, December 19, 2024.

SCHEDULE OF PROCEDURES AND ASSOCIATED FINDINGS OF THE STATEWIDE AGREED-UPON PROCEDURES

Terrebonne Council on Aging, Inc.

Houma, Louisiana

For the year ended June 30, 2024

The required procedures and our findings are as follows:

1) Procedures Performed on the Council's Written Policies and Procedures:

- A. Obtain and inspect the Council's written policies and procedures and observe whether they address each of the following categories and subcategories if applicable to public funds and the Council's operations:
 - i. **Budgeting**, including preparing, adopting, monitoring, and amending the budget.

Performance: Obtained and read the written policy for budgeting and found it to address all the functions listed above.

Exceptions: There were no exceptions noted.

ii. **Purchasing**, including (1) how purchases are initiated; (2) how vendors are added to the vendor list; (3) the preparation and approval process of purchase requisitions and purchase orders; (4) controls to ensure compliance with the Public Bid Law; and (5) documentation required to be maintained for all bids and price quotes.

Performance: Obtained and read the written policy for purchasing and found it to address all the functions listed above.

Exceptions: There were no exceptions noted.

iii. Disbursements, including processing, reviewing, and approving.

Performance: Obtained and read the written policy for disbursements and found it to address all the functions listed above.

Exceptions: There were no exceptions noted.

iv. **Receipts/Collections**, including receiving, recording, and preparing deposits. Also, policies and procedures should include management's actions to determine the completeness of each type of revenue or Council fund additions (e.g., periodic confirmation with outside parties, reconciliation to utility billing after cutoff procedures, reconciliation of traffic ticket number sequences, agency fund forfeiture monies confirmation).

Performance: Obtained and read the written policy for receipts and found it to address all the functions listed above.

1) Procedures Performed on the Council's Written Policies and Procedures: (Continued)

v. **Payroll/Personnel**, including (1) payroll processing, (2) reviewing and approving time and attendance records, including leave and overtime worked, and (3) approval process for employee rates of pay or approval and maintenance of pay rate schedules.

Performance: Obtained and read the written policy for payroll and personnel and found it to address all the functions listed above.

Exceptions: There were no exceptions noted.

vi. **Contracting**, including (1) types of services requiring written contracts, (2) standard terms and conditions, (3) legal review, (4) approval process, and (5) monitoring process.

Performance: Obtained and read the purchasing policies for contracting and found it to address all the functions listed above.

Exceptions: There were no exceptions noted.

vii. **Travel and Expense Reimbursement**, including (1) allowable expenses, (2) dollar thresholds by category of expense, (3) documentation requirements, and (4) required approvers.

Performance: Obtained and read the written policy for travel and expense reimbursement and found it to address all the functions listed above.

Exceptions: There were no exceptions noted.

viii. Credit Cards (and debit cards, fuel cards, purchase cards, if applicable), including (1) how cards are to be controlled, (2) allowable business uses, (3) documentation requirements, (4) required approvers of statements, and (5) monitoring card usage (e.g., determining the reasonableness of fuel card purchases).

Performance: Obtained and read the written policy for credit cards and found it to address all the functions listed above.

Exceptions: There were no exceptions noted.

ix. **Ethics**, including (1) the prohibitions as defined in Louisiana Revised Statute (R.S.) 42:1111-1121, (2) actions to be taken if an ethics violation takes place, (3) system to monitor possible ethics violations, and (4) a requirement that documentation is maintained to demonstrate that all employees and officials were notified of any changes to the Council's ethics policy.

Performance: Obtained and read the written policy for ethics and found it to address all the functions listed above.

Exceptions: There were no exceptions noted.

x. **Debt Service**, including (1) debt issuance approval, (2) continuing disclosure/EMMA reporting requirements, (3) debt reserve requirements, and (4) debt service requirements.

Performance: Obtained and read the written policy for debt service and found it to address all the functions listed above.

1) Procedures Performed on the Council's Written Policies and Procedures: (Continued)

xi. Information Technology Disaster Recovery/Business Continuity, including (1) identification of critical data and frequency of data backups; (2) storage of backups in a separate physical location isolated from the network; (3) periodic testing/verification that backups can be restored; (4) use of antivirus software on all systems; (5) timely application of all available system and software patches/updates; and (6) identification of personnel, processes, and tools needed to recover operations after a critical event.

Performance: Obtained and read the written policy for information technology disaster recovery/business continuity and found it to address all the functions listed above.

Exceptions: There were no exceptions noted.

xii. **Prevention of Sexual Harassment**, including R.S. 42:342-344 requirements for (1) agency responsibilities and prohibitions, (2) annual employee training, and (3) annual reporting.

Performance: Obtained and read the written policy for sexual harassment and found it to address all the functions listed above.

Exceptions: There were no exceptions noted.

2) Procedures Performed on the Council's Board or Finance Committee:

- A. Obtain and inspect the board/finance committee minutes for the fiscal period, as well as the board's enabling legislation, charter, bylaws, or equivalent document in effect during the fiscal period and:
 - i. Observe that the board/finance committee met with a quorum at least monthly, or on a frequency in accordance with the board/finance committee's enabling legislation, charter, bylaws, or other equivalent document.

Performance: Obtained and read the written minutes of the Board meetings. The Board met with a quorum for each meeting.

Exceptions: There were no exceptions noted.

ii. For those entities reporting on the governmental accounting model, observe whether the minutes referenced or included monthly budget-to-actual comparisons on the general fund, quarterly budget-to-actual comparisons, at a minimum, on all proprietary funds, and semi-annual budget-to-actual comparisons, at a minimum, on all special revenue funds.

Performance: Obtained meeting minutes and observed whether meeting minutes referenced budget-to-actual comparisons. Budget-to-actual comparisons are part of the financial information presented to the Board at each meeting.

2) Procedures Performed on the Council's Board or Finance Committee: (Continued)

iii. For governmental entities, obtain the prior year audit report and observe the unassigned fund balance in the general fund. If the general fund had a negative ending unassigned fund balance in the prior year audit report, observe that the minutes for at least one meeting during the fiscal period referenced or included a formal plan to eliminate the negative unrestricted fund balance in the general fund.

Performance: Obtained the prior year's audit report and observed the unassigned fund balance in the General Fund. The unassigned fund balance was positive.

Exceptions: There were no exceptions noted.

iv. Observe whether the board/finance committee received written updates of the progress of resolving audit finding(s), according to management's corrective action plan at each meeting until the findings are considered fully resolved.

Performance: Obtained and read the audit report from the prior year. There were no audit findings in the prior year.

Exceptions: There were no exceptions noted.

3) Procedures Performed on the Council's Bank Reconciliations:

A. Obtain a listing of the Council's bank accounts from management and management's representation that the listing is complete. Ask management to identify the Council's main operating account. Select the Council's main operating account and randomly select 4 additional accounts (or all accounts if less than 5). Randomly select one month from the fiscal period, obtain, and inspect the corresponding bank statement and reconciliation for each selected account, and observe that:

Performance: Obtained the listing of bank accounts from management and received management's representation that the listing is complete in a separate letter.

Exceptions: There were no exceptions noted.

i. Bank reconciliations include evidence that they were prepared within 2 months of the related statement closing date (e.g., initialed and dated or electronically logged);

Performance: Obtained monthly bank reconciliation for the month of June for the main operating bank account and 3 additional accounts and observed that they were prepared within 2 months of statement closing date.

Exceptions: There were no exceptions noted.

ii. Bank reconciliations include written evidence that a member of management or a board member who does not handle cash, post ledgers, or issue checks has reviewed each bank reconciliation within one month of the date the reconciliation was prepared (e.g., initialed and dated or electronically logged); and

Performance: Obtained the Council's bank reconciliations for the month of June for the operating account and 3 additional accounts selected and observed that the reconciliations were reviewed by a member of management within one month who does not handle cash.

3) Procedures Performed on the Council's Bank Reconciliations: (Continued)

iii. Management has documentation reflecting that it has researched reconciling items that have been outstanding for more than 12 months from the statement closing date, if applicable.

Performance: Obtained the Council's bank reconciliations for the month of June for operating bank account and 3 additional accounts selected and observed for reconciling items that have been outstanding for more than 12 months from the statement closing date. There were no such items noted.

Exceptions: There were no exceptions noted.

4) Procedures Performed on the Council's Collections (Excluding Electronic Funds Transfers):

A. Obtain a listing of deposit sites for the fiscal period where deposits for cash/check/money order (cash) are prepared and management's representation that the listing is complete. Randomly select 5 deposit sites (or all deposit sites if less than 5).

Performance: Obtained the listing of deposit sites from management and received management's representation in a separate letter. The Council only has one deposit site.

Exceptions: There were no exceptions noted.

B. For each deposit site selected, obtain a listing of collection locations and management's representation that the listing is complete. Randomly select one collection location for each deposit site (e.g., 5 collection locations for 5 deposit sites), obtain and inspect written policies and procedures relating to employee job duties (if there are no written policies or procedures, then inquire of employees about their job duties) at each collection location, and observe that job duties are properly segregated at each collection location such that:

Performance: Obtained the listing of collection locations from management and received management's representation in a separate letter.

Exceptions: There were no exceptions noted.

i. Employees responsible for cash collections do not share cash drawers/registers.

Performance: Inspected policy manuals, inquired of client as to all of the requirements.

Exceptions: There were no exceptions noted.

ii. Each employee responsible for collecting cash is not also responsible for preparing/making bank deposits, unless other employee/official is responsible for reconciling collection documentation (e.g., pre-numbered receipts) to the deposit.

Performance: Inspected policy manuals, inquired of client as to all of the requirements.

4) Procedures Performed on the Council's Collections (Excluding Electronic Funds Transfers): (Continued)

iii. Each employee responsible for collecting cash is not also responsible for posting collection entries to the general ledger or subsidiary ledgers, unless another employee/official is responsible for reconciling ledger postings to each other and to the deposit; and

Performance: Inspected policy manuals, inquired of client as to all of the requirements.

Exceptions: There were no exceptions noted.

iv. The employee(s) responsible for reconciling cash collections to the general ledger and/or subsidiary ledgers, by revenue source and/or custodial fund additions, is (are) not also responsible for collecting cash, unless another employee/official verifies the reconciliation.

Performance: Inspected policy manuals, inquired of client as to all of the requirements.

Exceptions: There were no exceptions noted.

C. Obtain from management a copy of the bond or insurance policy for theft covering all employees who have access to cash. Observe that the bond or insurance policy for theft was in force during the fiscal period.

Performance: Obtained a copy of the insurance policy for theft and a listing of all employees covered by the policy. The policy was in force during the fiscal period.

Exceptions: There were no exceptions noted.

- D. Randomly select 2 deposit dates for each of the 5 bank accounts selected for Bank Reconciliations procedure #3A (select the next deposit date chronologically if no deposits were made on the dates randomly select and randomly select a deposit if multiple deposits are made on the same day). Alternatively, the practitioner may use a source document other than bank statements when selecting the deposit dates for testing, such as a cash collection log, daily revenue report, receipt book, etc. Obtain supporting documentation for each of the 10 deposits and
 - i. Observe that receipts are sequentially pre-numbered.

Performance: Obtained supporting documentation for the selected deposits and observed that receipts were sequentially pre-numbered.

Exceptions: There were no exceptions noted.

ii. Trace sequentially pre-numbered receipts, system reports, and other related collection documentation to the deposit slip.

Performance: Traced supporting documentation to the deposit slip.

4) Procedures Performed on the Council's Collections (Excluding Electronic Funds Transfers): (Continued)

iii. Trace the deposit slip total to the actual deposit per the bank statement.

Performance: Traced deposit slip total to actual deposit per bank statement.

Exceptions: There were no exceptions noted.

iv. Observe that the deposit was made within one business day of receipt at the collection location (within one week if the depository is more than 10 miles from the collection location or the deposit is less than \$100 and the cash is stored securely in a locked safe or drawer).

Performance: Observed that the deposits tested were made within one business day of receipt.

Exceptions: There were no exceptions noted.

v. Trace the actual deposit per the bank statement to the general ledger.

Performance: Traced the actual deposit per the bank statement to the general ledger.

Exceptions: There were no exceptions noted.

5) Procedures Performed on the Council's Non-Payroll Disbursements (Excluding Card Purchases/Payments, Travel Reimbursements, And Petty Cash Purchases):

A. Obtain a listing of locations that process payments for the fiscal period, and management's representation that the listing is complete. Randomly select 5 locations (or all locations if less than 5).

Performance: Obtained a listing of locations that process payments from management and management's representation that the listing is complete in a separate letter. The Council only has one location that processes payments.

Exceptions: There were no exceptions noted.

B. For each location selected under procedure #5A, obtain a listing of those employees involved with non-payroll purchasing and payment functions. Obtain written policies and procedures relating to employee job duties (if the Council has no written policies and procedures, then inquire of employees about their job duties), and observe that job duties are properly segregated such that:

Performance: Obtained a listing of employees involved in non-payroll purchasing and payment functions and received management's representation in a separate letter that the listing is complete.

Exceptions: There were no exceptions noted.

i. At least 2 employees are involved in initiating a purchase request, approving a purchase, and placing an order or making the purchase;

Performance: Obtained a listing of employees involved in initiating a purchase request, approving a purchasing, and placing an order/making a purchase. Observed at least 2 employees are involved.

- 5) Procedures Performed on the Council's Non-Payroll Disbursements (Excluding Card Purchases/Payments, Travel Reimbursements, And Petty Cash Purchases): (Continued)
 - ii. At least 2 employees are involved in processing and approving payments to vendors.

Performance: Obtained a listing of employees involved in processing and approving payments to vendors. Observed at least 2 employees are involved.

Exceptions: There were no exceptions noted.

iii. The employee responsible for processing payments is prohibited from adding/modifying vendor files unless another employee is responsible for periodically reviewing changes to vendor files.

Performance: Obtained a listing of employees involved in processing payments to vendors. Observed if any employees involved are adding/modifying vendor files.

Exceptions: There were no exceptions noted.

iv. Either the employee/official responsible for signing checks mails the payment or gives the signed checks to an employee to mail who is not responsible for processing payments. Performance: Obtained a listing of employees involved with signing and mailing checks. Noted that these employees are not responsible for processing payments. Exceptions: There were no exceptions noted.

v. Only employees/officials authorized to sign checks approve the electronic disbursement (release) of funds, whether through automated clearinghouse (ACH), electronic funds transfer (EFT), wire transfer, or some other electronic means.

Performance: Obtained a listing of employees authorized to sign checks. These employees also approved electronic disbursements.

Exceptions: There were no exceptions noted.

C. For each location selected under procedure #5A, obtain the Council's non-payroll disbursement transaction population (excluding cards and travel reimbursements) and obtain management's representation that the population is complete. Randomly select 5 disbursements for each location, obtain supporting documentation for each transaction and:

Performance: Obtained the Council's non-payroll disbursement transaction population for the fiscal period and obtained management's representation in a separate letter that the listing is complete. Randomly selected 5 disbursements.

Exceptions: There were no exceptions noted.

i. Observe whether the disbursement, whether by paper or electronic means, matched the related original itemized invoice and supporting documentation indicates deliverables included on the invoice were received by the Council.

Performance: Obtained the disbursement and observed that the disbursement and the related original invoice were in agreement and evidence that the deliverables were received.

5) Procedures Performed on the Council's Non-Payroll Disbursements (Excluding Card Purchases/Payments, Travel Reimbursements, and Petty Cash Purchases): (Continued)

ii. Observe whether the disbursement documentation included evidence (e.g., initial/date, electronic logging) of segregation of duties tested under #5B, as applicable.

Performance: Observed the 5 disbursements included evidence of segregation of duties.

Exceptions: There were no exceptions noted.

D. Using the Council's main operating account and the month selected in Bank Reconciliations procedure #3A, randomly select 5 non-payroll-related electronic disbursements (or all electronic disbursements if less than 5) and observe that each electronic disbursement was (a) approved by only those persons authorized to disburse funds (e.g., sign checks) per the Council's policy, and (b) approved by the required number of authorized signers per the Council's policy.

Performance: Observed that selected disbursements were approved by authorized persons and required number of signers.

Exceptions: There were no exceptions noted.

6) Procedures Performed on the Council's Credit Cards, Debit Cards, Fuel Cards, Purchase Cards (Cards):

A. Obtain from management a listing of all active credit cards, bank debit cards, fuel cards, and purchase cards (cards) for the fiscal period, including the card numbers and the names of the persons who maintained possession of the cards. Obtain management's representation that the listing is complete.

Performance: Obtained a listing of all active credit cards, bank debit cards, fuel cards, and purchase cards for the fiscal period and received management's representation in a separate letter that the listing is complete.

Exceptions: There were no exceptions noted.

- B. Using the listing prepared by management, randomly select 5 cards (or all cards if less than 5) that were used during the fiscal period. Randomly select one monthly statement or combined statement for each card (for a debit card, randomly select one monthly bank statement). Obtain supporting documentation, and:
 - i. Observe whether there is evidence that the monthly statement or combined statement and supporting documentation (e.g., original receipts for credit/debit card purchases, exception reports for excessive fuel card usage) were reviewed and approved, in writing (or electronically approved) by someone other than the authorized card holder (those instances requiring such approval that may constrain the legal authority of certain public officials, such as the mayor of a Lawrason Act municipality, should not be reported); and

Performance: Observed evidence that the statement and supporting documentation was reviewed and approved, in writing, by someone other than the authorized card holder

6) Procedures Performed on the Council's Credit Cards, Debit Cards, Fuel Cards, Purchase Cards (Cards): (Continued)

ii. Observe that finance charges and late fees were not assessed on the selected statements.

Performance: Observed finance charges and/or late fees were not assessed on the

selected statements.

Exceptions: There were no exceptions noted.

- C. Using the monthly statements or combined statements selected under procedure #6B, excluding fuel cards, randomly select 10 transactions (or all transactions if less than 10) from each statement, and obtain supporting documentation for the transactions (e.g., each card should have 10 transactions subject to inspection). For each transaction, report whether the transaction is supported by:
 - i. An original itemized receipt that identifies precisely what was purchased.

Performance: Observed that transactions were supported by original itemized receipts that identifies precisely what was purchased.

Exceptions: There were no exceptions noted.

ii. Written documentation of the business/public purpose.

Performance: Observed that transactions included written documentation of the business/public purpose.

Exceptions: There were no exceptions noted.

iii. Documentation of the individuals participating in meals (for meal charges only). For missing receipts, the practitioner should describe the nature of the transaction and observe whether management had a compensating control to address missing receipts, such as a "missing receipt statement" that is subject to increased scrutiny.

Performance: Observed transactions for any meal charges. No meal charges were noted.

Exceptions: There were no exceptions noted.

7) Procedures Performed on the Council's Travel and Travel-Related Expense Reimbursements (Excluding Card Transactions):

A. Obtain from management a listing of all travel and travel-related expense reimbursements during the fiscal period and management's representation that the listing or general ledger is complete. Randomly select 5 reimbursements and obtain the related expense reimbursement forms/prepaid expense documentation of each selected reimbursement, as well as the supporting documentation. For each of the 5 reimbursements selected:

Performance: Obtained the general ledger for travel and travel-related expense reimbursements. Management's representation of the listing was confirmed in a separate letter.

7) Procedures Performed on the Council's Travel and Travel-Related Expense Reimbursements (Excluding Card Transactions): (Continued)

i. If reimbursed using a per diem, observe that the approved reimbursement rate is no more than those rates established either by the State of Louisiana or the U.S. General Services Administration (www.gsa.gov);

Performance: Inspected travel and travel-related expense reimbursements and observed per diem rates were the GSA rates.

Exceptions: There were no exceptions noted.

ii. If reimbursed using actual costs, observe that the reimbursement is supported by an original itemized receipt that identifies precisely what was purchased.

Performance: Inspected travel and travel-related expense reimbursements to observe that expenses using actual costs were supported by an itemized receipt.

Exceptions: There were no exceptions noted.

iii. Observe that each reimbursement is supported by documentation of the business/public purpose (for meal charges, observe that the documentation includes the names of those individuals participating) and other documentation required by Written Policies and Procedures procedure #1A(vii).

Performance: Inspected travel and travel-related expense reimbursements to observe that expenses included the business purpose.

Exceptions: There were no exceptions noted.

iv. Observe that each reimbursement was reviewed and approved, in writing, by someone other than the person receiving the reimbursement.

Performance: Inspected travel and travel-related expense reimbursements to observe that expenses included approval by someone other than the person receiving reimbursement.

Exceptions: There were no exceptions noted.

8) Procedures Performed on the Council's Contracts:

A. Obtain from management a listing of all agreements/contracts for professional services, materials and supplies, leases, and construction activities that were initiated or renewed during the fiscal period. Alternatively, the practitioner may use an equivalent selection source, such as an active vendor list. Obtain management's representation that the listing is complete. Randomly select 5 contracts (or all contracts if less than 5) from the listing, excluding the practitioner's contract, and:

Performance: Obtained a listing of all agreements/contracts for professional services, materials and supplies, leases, and construction activities that were initiated or renewed during the fiscal period and management's representation that the listing is complete.

8) Procedures Performed on the Council's Contracts: (Continued)

i. Observe whether the contract was bid in accordance with the Louisiana Public Bid Law (e.g., solicited quotes or bids, advertised), if required by law.

Performance: Observed that the contracts selected were bid in accordance with the Louisiana Public Bid Law.

Exceptions: There were no exceptions noted.

ii. Observe whether the contract was approved by the governing body/board, if required by policy or law (e.g., Lawrason Act, Home Rule Charter).

Performance: Inspected board meeting minutes and confirmed the board approved the contracts.

Exceptions: There were no exceptions noted.

iii. If the contract was amended (e.g., change order), observe that the original contract terms provided for such an amendment and that amendments were made in compliance with the contract terms (e.g., if approval is required for any amendment, the documented approval).

Performance: Observed the contracts selected and noted that one contract was amended and observed that the original contract terms provided for such an amendment and that the amendment was made in compliance with the contract terms.

Exceptions: There were no exceptions noted.

iv. Randomly select one payment from the fiscal period for each of the 5 contracts, obtain the supporting invoice, agree the invoice to the contract terms, and observe that the invoice and related payment agreed to the terms and conditions of the contract.

Performance: Inspected payments for each of the 5 contracts, obtained supporting invoices, agreed invoices to the contract terms, and observed invoices related to the payment agreed to terms and conditions of the contract.

Exceptions: There were no exceptions noted.

9) Procedures Performed on the Council's Payroll and Personnel:

A. Obtain a listing of employees and officials employed during the fiscal period and management's representation that the listing is complete. Randomly select 5 employees or officials, obtain related paid salaries, and personnel files, and agree paid salaries to authorized salaries/pay rates in the personnel files.

Performance: Obtained the listing of employees with their related salaries from management and received management's representation in a separate letter. Randomly selected 5 employees and agreed paid salaries to authorized salaries or pay rates per the personnel files.

9) Procedures Performed on the Council's Payroll and Personnel:

- B. Randomly select one pay period during the fiscal period. For the 5 employees or officials selected under procedure #9A above, obtain attendance records and leave documentation for the pay period, and:
 - i. Observe that all selected employees or officials documented their daily attendance and leave (e.g., vacation, sick, compensatory).

Performance: Selected one pay period and observed that the 5 selected employees documented their daily attendance and leave.

Exceptions: There were no exceptions noted.

ii. Observe whether supervisors approved the attendance and leave of the selected employees or officials.

Performance: Inspected the approval of attendance and leave by the supervisors for the selected employees.

Exceptions: There were no exceptions noted.

iii. Observe that any leave accrued or taken during the pay period is reflected in the Council's cumulative leave records.

Performance: Observed that leave accrued or taken during the pay period was reflected in the cumulative leave records.

Exceptions: There were no exceptions noted.

iv. Observe the rate paid to the employees or officials agrees to the authorized salary/pay rate found within the personnel file.

Performance: Observed the rate paid to employees agreed to the authorized salary/pay rate found within the personnel file.

Exceptions: There were no exceptions noted.

C. Obtain a listing of those employees or officials that received termination payments during the fiscal period and management's representation that the list is complete. Randomly select 2 employees or officials, obtain related documentation of the hours and pay rates used in management's termination payment calculations and the Council's policy on termination payments. Agree the hours to the employees' or officials' cumulative leave records, agree the pay rates to the employees'/officials' authorized pay rates in the employees'/officials' personnel files, and agree the termination payment to the Council's policy:

Performance: Inquired of management of its termination policy. Obtained a listing of those employees or officials that terminated during the fiscal period and management's representation that the list is complete in a separate letter. Agreed the hours to the employees' cumulative leave records, agreed the pay rates to the employees' authorized rates in the employees' personnel files and agreed the termination payment to the Council's policy.

9) Procedures Performed on the District's Payroll and Personnel: (Continued)

D. Obtain management's representation that employer and employee portions of third-party payroll related amounts (e.g., payroll taxes, retirement contributions, health insurance premiums, garnishments, workers' compensation premiums, etc.) have been paid, and any associated forms have been filed, by required deadlines.

Performance: Obtained management's representation of the timely filing of payroll forms and inspected payroll reporting forms to confirm that all payments were submitted to the applicable agencies by the required deadlines.

Exceptions: There were no exceptions noted.

10) Procedures Performed on the Council's Ethics:

- A. Using the 5 randomly selected employees/officials from Payroll and Personnel procedure #9A obtain ethics documentation from management, and:
 - i. Observe whether the documentation demonstrates that each employee/official completed one hour of ethics training during the calendar year as required by R.S. 42:1170.

Performance: Observed that the selected employee's files included documentation of ethics training completed during the fiscal year.

Exceptions: There were no exceptions noted.

ii. Observe whether the Council maintains documentation which demonstrates that each employee and official were notified of any changes to the Council's ethics policy during the fiscal period, as applicable.

Performance: There were no changes to the ethics policy during the year.

Exceptions: There were no exceptions noted.

B. Inquire and/or observe whether the Council has appointed an ethics designee as required by R.S. 42:1170.

Performance: We inquired as to whether the Council appointed an ethics designee.

Exceptions. There were no exceptions noted.

11) Procedures Performed on the Council's Debt Service:

A. Obtain a listing of bonds/notes and other debt instruments issued during the fiscal period and management's representation that the listing is complete. Select all debt instruments on the listing, obtain supporting documentation, and observe that State Bond Commission approval was obtained for each debt instrument issued as required by Article VII, Section 8 of the Louisiana Constitution.

Performance: Inquired of management regarding a listing of bonds/notes issued during the fiscal period and obtained management's representation in a separate letter. No bonds/notes were issued during the fiscal period.

11) Procedures Performed on the Council's Debt Service: (Continued)

B. Obtain a listing of bonds/notes outstanding at the end of the fiscal period and management's representation that the listing is complete. Randomly select one bond/note, inspect debt covenants, obtain supporting documentation for the reserve balance and payments, and agree actual reserve balances and payments to those required by debt covenants (including contingency funds, short-lived asset funds, or other funds required by the debt covenants).

Performance: Inquired of management regarding a listing of bonds/notes outstanding at the end of the fiscal period and obtained management's representation in a separate letter. No bonds/notes outstanding at the end of the fiscal period.

Exceptions: There were no exceptions noted.

12) Procedures Performed on the Council's Fraud Notice:

A. Obtain a listing of misappropriations of public funds and assets during the fiscal period and management's representation that the listing is complete. Select all misappropriations on the listing, obtain supporting documentation, and observe that the Council reported the misappropriation(s) to the legislative auditor and the district attorney of the parish in which the Council is domiciled as required by R.S. 24:523.

Performance: Inquired of management of any misappropriations of public funds and assets during the fiscal period and management's representation in a separate letter. None were noted.

Exceptions: There were no exceptions noted.

B. Observe that the Council has posted on its premises and website, the notice required by R.S. 24:523.1 concerning the reporting of misappropriation, fraud, waste, or abuse of public funds

Performance: Observed that the fraud notice was posted on the premises and website concerning the reporting of misappropriation, fraud, waste, or abuse of public funds. Exceptions: There were no exceptions noted.

13) Procedures Performed on the Council's Information Technology Disaster Recovery/ Business Continuity:

- A. Perform the following procedures, verbally discuss the results with management, and report "We performed the procedure and discussed the results with management."
 - i. Obtain and inspect the Council's most recent documentation that it has backed up its critical data (if there is no written documentation, then inquire of personal responsible for backing up critical data) and observe evidence that such backup (a) occurred within the past week, (b) was not stored on the Council's local server or network, and (c) was encrypted.

Performance: We performed the procedure and discussed the results with management.

13) Procedures Performed on the Council's Information Technology Disaster Recovery/ Business Continuity: (Continued)

ii. Obtain and inspect the Council's most recent documentation that it has tested/verified that its backups can be restored (if no written documentation, inquire of personnel responsible for testing/verifying backup restoration) and observe evidence that the test/verification was successfully performed within the past 3 months.

Performance: We performed the procedure and discussed the results with management.

iii. Obtain a listing of the Council's computers currently in use and their related locations, and management's representation that the listing is complete. Randomly select 5 computers and observe while management demonstrates that the selected computers have current and active antivirus software and that the operating system and accounting system software in use are currently supported by the vendor.

Performance: We performed the procedure and discussed the results with management.

B. Randomly select 5 terminated employees (or all terminated employees if less than 5) using a list of terminated employees obtained in Payroll and Personnel procedure #9C. Observe evidence that the selected terminated employees have been removed or disabled from the network.

Performance: We performed the procedure and discussed the results with management.

- C. Using the 5 randomly selected employees/officials from Payroll and Personnel procedure #9A, obtain cybersecurity training documentation from management, and observe that the documentation demonstrates that the following employees/officials with access to the agency's information technology assets have completed cybersecurity training as required by R.S. 42:1267. The requirements are as follows:
 - Hired before June 9, 2020 completed the training; and
 - Hired on or after June 9, 2020 completed the training within 30 days of initial service or employment.

Performance: We performed the procedure and discussed the results with management.

14) Procedures Performed on the Council's Prevention of Sexual Harassment:

A. Using the 5 randomly selected employees/officials from "Procedures Performed on the Council's Payroll and Personnel procedure" #9A, obtain sexual harassment training documentation from management, and observe the documentation demonstrates each employee/official completed at least one hour of sexual harassment training during the calendar year as required by R.S. 42:343.

Performance: Obtained sexual harassment training documentation for the 5 employees selected.

14) Procedures Performed on the Council's Prevention of Sexual Harassment: (Continued)

B. Observe that the Council has posted its sexual harassment policy and complaint procedure on its website (or in a conspicuous location on the Council's premises if the Council does not have a website).

Performance: Observed sexual harassment policy posted in a conspicuous location on the Council's premises.

Exceptions: There were no exceptions noted.

C. Obtain the Council's annual sexual harassment report for the current fiscal period, observe that the report was dated on or before February 1, and observe that the report includes the applicable requirements of R.S. 42:344:

Performance: Obtained the Council's annual sexual harassment report.

Exceptions: There were no exceptions noted.

i. Number and percentage of public servants in the agency who have completed the training requirements.

Performance: Obtained the annual sexual harassment report to observe it contained the above requirement.

Exceptions: There were no exceptions noted.

ii. Number of sexual harassment complaints received by the agency.

Performance: Obtained the annual sexual harassment report to observe it contained the above requirement.

Exceptions: There were no exceptions noted.

iii. Number of complaints which resulted in a finding that sexual harassment occurred.

Performance: Obtained the annual sexual harassment report to observe it contained the above requirement.

Exceptions: There were no exceptions noted.

iv. Number of complaints in which the finding of sexual harassment resulted in discipline or corrective action.

Performance: Obtained the annual sexual harassment report to observe it contained the above requirement.

Exceptions: There were no exceptions noted.

v. Amount of time it took to resolve each complaint.

Performance: Obtained the annual sexual harassment report to observe it contained the above requirement.

Exceptions: There were no exceptions noted.

Management's Overall Response to Exceptions:

There were no exceptions noted.